# Commonwealth of Kentucky Kentucky Department of Revenue

# SUBSTITUTE FORMS DEVELOPMENT GUIDE

# BUSINESS, FIDUCIARY, EMPLOYER PAYROLL WITHHOLDING, AND INDIVIDUAL INCOME TAX



Tax Year 2019 Processing Year 2020

> Version 1.2 August 14, 2019

INTRODUCTION	5
Definition of a Substitute Tax Form	5
APPROVAL OF SUBSTITUTE INCOME TAX FORMS	5
GUIDELINES FOR PROGRAMMING SUBSTITUTE TAX FORMS	6
Margins and Layout	6
Text on Substitute Forms and Schedules	6
Printing Amounts in Data Fields	6
Boxes Designating an Option	7
Company Identification Code	7
Internal Control Numbers	7
GUIDELINES FOR CUSTOMER USE	8
Paper Requirements	8
Printing Requirements	8
SUBSTITUTE TAX FORM APPROVAL PROCESS	8
What the Company Must Do	8
What KDOR Will Do	9
GENERAL INFORMATION REGARDING RECORD LAYOUT	9
Starting Positions	9
Reference Marks	9
Income Tax Forms and Schedules without a Form ID.	9
Company ID Code	10
Scanned Income Tax Forms and Schedules	10
1D Barcode	10
Additional Individual Income Tax Form Layout Changes	11
Barcode Placement	111
Forms without a 1D Barcode	11
Vouchers without a 1D Barcode – Not Scannable	12
SCANNABLE FORMS	15
Kentucky Individual Income Tax Estimated Voucher - 42A740-ES	15
Kentucky Electronic Payment Voucher - 42A740-V	16
Kentucky Extension Payment Voucher – 740EXT/40A102	17
Corporation Income/Limited Liability Entity Tax Estimated Tax Voucher - Form 41A720-ES	18
Extension of Time to File Kentucky Corporation/LLET Return - Form 41A720SL	19
720-V Electronic Filing Payment Voucher - Form 41A720-S12	20
741-V - Kentucky Fiduciary Electronic Payment Voucher - Form 42A741-V	21
42A805 (K-5) – Kentucky Employer's Report of Withholding Tax Statements	22

# Tax Year 2019

N	MODULUS 10 CHECK DIGIT ROUTINE	23
C	ONTACT INFORMATION	24
	Alcohol Tax	24
	Bank Franchise Tax	24
	Business (Corporate/Partnership) Income Tax (Non Scannable)	25
	Collections	25
	Individual Income Tax & Fiduciary Tax (Non Scannable)	25
	Inheritance Tax	26
	Insurance Premium Tax & Premium Surcharge	26
	Miscellaneous Tax	26
	Motor Fuels Tax	27
	Property Tax	27
	Sales Tax (Non Scannable)	27
	Scannable Documents - including Sales Tax, Withholding Tax, Individual & Business Income Tax	28
	School Tax	28
	Taxpayer Registration	28
	Tobacco Tax	29
	Withholding Tax (Non Scannable)	29
	Withholding Tax (Scannable)	29

Tax Year 2019

# **REVISION HISTORY**

Version	Date	Nature of Change
1.0	07/07/2019	Added 1D/2D submission requirement when submitting 1D and
		2D at the same time.
1.1	7/15/2019	Updated new IIT 1D Barcode layout
1.1	8/14/2019	Updated to include Additional Individual Income Tax Form
		Layout Changes

### **INTRODUCTION**

The 2019 Kentucky tax forms and schedules, including individual, partnership, fiduciary, employer payroll withholding, and corporation income tax returns and all appropriate schedules for these returns, must be submitted in an approved format as prescribed by the Kentucky Department of Revenue (KDOR). Individual (resident) income tax returns and employer payroll withholding form K-5 must be designed in 2D-barcode format as prescribed by KDOR even if a vendor does not support the barcode for Kentucky. The approval process ensures that substitute tax forms:

- Are compatible with the KDOR's automated processing system or 2D barcode system; and
- Present information in a uniform pattern.

### **Definition of a Substitute Tax Form**

A substitute tax form is any form other than the official form printed by KDOR, which is commercially typeset and printed, or computer produced or computer programmed.

#### APPROVAL OF SUBSTITUTE INCOME TAX FORMS

Any company that designs and/or markets substitute tax forms which are submitted for processing by KDOR must receive prior approval from KDOR. Approval is required each year before releasing or distributing substitute tax forms as paper copy or as part of a software product to its customers or clients.

Prior to or included with the first transmission of forms for approval, the company is required to include a list of all forms they expect to submit for approval. A Kentucky Letter of Intent (LOI), including the LOI Attachment A, must be completed documenting this information. The blank LOI is posted in the KYST folder on the FTA secure State Exchange System (SES) on or prior to August 1<sup>st</sup> each year.

Completion of this list will enable KDOR to determine when a vendor has submitted all supported forms. Upon approval the company will be added to the Substitute Forms Approval List published on SES. If the company does not submit the list of forms that will need approval, the status on the list will remain pending until KDOR is notified by the company that no other forms will be submitted. It will be the company's responsibility to notify KDOR when all of the forms have been submitted and approved.

If a company uses another company's substitute forms in their software package, they should submit data-filled forms for data placement approval. Please notify KDOR of which forms are in this category.

If submitting both 1D and 2D barcodes at the same time specify in the submission email.

Once a company has received approval, their customers or clients do not need to request additional approval to use the approved substitute tax forms. Companies are encouraged to include approval information in their release.

### GUIDELINES FOR PROGRAMMING SUBSTITUTE TAX FORMS

Reproduced tax forms that deviate from the official forms, including those produced by tax software, are considered substitute tax forms and must be approved before use.

Substitute tax forms, including business income tax returns and all appropriate schedules for these returns, must be compatible with KDOR's automated processing system and KDOR must be able to process the forms in the same manner as the official form. KDOR reserves the right to reject any substitute tax form that does not meet the guidelines mentioned in this document or that would cause processing problems.

Refer to the formatting requirements for each form. The formatting may not be exactly the same as the official forms but should be grouped in the same manner.

# **Margins and Layout**

Substitute tax forms must have margins on all sides at least as large as the margins on the official forms. One-sided reproduced tax forms are acceptable even if the official form is two-sided.

Some official forms are designed with dropout ink boxes to guide a taxpayer through manual preparation. For computer generated forms, these boxes are not needed or desired. Eliminating these boxes allows the vertical placement on the page to be adjusted to allow for easier programming.

### Text on Substitute Forms and Schedules

The order of a substitute schedule must follow the official schedule, including title, space for taxpayer name and identification number, year, captions, line numbers and line descriptions. To avoid having text in the areas to be read, omit the text that designates placement of name and address and the text at the tops of the columns that say "DOLLARS" and "CENTS". Captions and line descriptions from the official schedules may be shortened to one print line on substitute forms. To do this, it is acceptable to use abbreviations and contractions and omit articles and prepositions. However, key words that make identification of the caption or line description clear must be retained. Instructional text may be omitted.

Substitute tax forms must closely resemble the style and size of type used on the official form.

The Taxpayer/Preparer signature area may not be rearranged, relocated or reworded. The perjury statement and signature line areas must be retained and worded exactly as on the official form. The signature area format on substitute forms must conform to that of the official form.

# **Printing Amounts in Data Fields**

• Characters in data fields must be printed at a minimum of 10 characters per inch. For data entry in areas that have handprint boxes on the official form, data should be printed without lines beneath the data.

Tax Year 2019

- Amounts should be right justified. Spaces should not be placed between characters but commas may be used.
- Amounts must be rounded to whole dollars; cents should be shown with zeros. Individual and business forms have been designed with 00 populated in the cents fields.
   NOTE: Form 42A805 (K-5) is excluded from this. 00 is not automatically populated in the cents field for form 42A805.
- If a monetary amount is negative, place a leading minus sign in the first field to the left of the first number. **NOTE:** Monetary amounts may never be negative for form 42A805.
- All numeric fields should be left blank if there is no entry.

# **Boxes Designating an Option**

• On the official form there are boxes to be checked. These all may be marked with an "X" without the box but in the area designated on the layout for that form. Although the boxes may be (and some should be) omitted, the text for the boxes must be printed.

# **Company Identification Code**

Substitute tax forms must include a company identification code if the form does not contain a 1D barcode in the header section of the page. The company identification code is a four character numeric code assigned by the NACTP. Beginning with 2006 tax returns, a 1D barcode was placed on the majority of tax forms containing the tax year, the four (4) digit company identification code and a four (4) digit form number. A complete listing of the forms containing the 1D barcode is posted to SES.

In some cases, the design of the form, and the design of the software to perform the tax calculations are created by two separate organizations. The four digit company identification code refers to the developer who creates the form design only, and not to the developer who designs the software to perform the tax calculations.

The company identification code must be printed on each substitute tax form where specified in the specifications for that form. Substitute forms that do not have the company identification code will not be approved.

Vendors that produce a 2D barcode but who do not produce their own forms should place their company identification code in the lower right hand corner of the return. The lower left-hand corner of the return is reserved for the form developer.

### **Internal Control Numbers**

Internal control numbers and symbols used by computerized processors to identify the taxpayer and tax practitioner may be shown on substitute forms. If these numbers or symbols are used, print them in the upper right margin of the substitute tax form.

Tax Year 2019

### **GUIDELINES FOR CUSTOMER USE**

Vendors are requested to inform their customers and clients of paper and printing requirements for substitute forms.

# **Paper Requirements**

Use white paper of equal or better quality than the 20-lb. paper used for the official form. Use the same size paper as the official form.

# **Printing Requirements**

All forms must have a high standard of legibility for printing and for data entry. KDOR reserves the right to reject forms with poor legibility. The ink and printing method used must ensure that no part of a form (including text, graphics and data entries) develops smears or other quality deterioration during preparation or processing. Black ink must be used.

### SUBSTITUTE TAX FORM APPROVAL PROCESS

# What the Company Must Do

- Submit your substitute tax forms to KDOR for review before distribution or release to customers or clients. KDOR requires a minimum of 2 samples for testing purposes. Samples must be produced in accordance with the specifications outlined within this document. One sample should be blank and the other should be data-filled. The data-filled return can consist of X's and 9's. X's for alpha; 9's for numeric values or a combination.
- It is acceptable to send form submissions, with the exception of scannable forms, in pdf format via e-mail to the contact person for that particular tax type. If there is an issue with the electronic copy, a hard copy will be requested. Contact information is found at the end of this document.
- A hard copy of the scanned forms below must be mailed to the scannable forms contact for approval. This will allow the document to be scanned in its true form and any issues identified and addressed prior to distribution. See the contact section at the end of this document for the appropriate mailing address.
  - Form 720-ES (41A720ES)
  - Form 720EXT (41A720SL)
  - Form 720-V(41A720-S12)
  - Form 740-ES (42A740ES)
  - Form 740EXT (40A102)
  - Form 740-V (42A740V)
  - Form 741-V (42A741V)
  - Form K-5 (42A805)
- Make corrections and revisions to substitute tax forms upon notification by KDOR and resubmit for approval.
- Provide customers or clients with the instructions for correctly producing approved substitute tax forms. These instructions must include information on the printer fonts required to produce approved substitute tax forms.

Tax Year 2019

• Upon request, provide customers or clients with copies of a substitute tax form approval letter.

### What KDOR Will Do

- Disseminate information regarding substitute tax forms design and development;
- Review substitute tax forms;
- Send a list via e-mail indicating which forms are approved and which forms are not approved. If forms are not approved, errors will be noted and returned with a request for the forms to be corrected and resubmitted. If the vendor requires a letter of approval be mailed, they should contact the person approving the forms and one will be provided. Otherwise, approval notification will be via e-mail for efficiency in the approval process.
- Accept forms for tentative approval based on draft postings once they are posted to SES. If a tentative approval is granted and the form changes, the vendor will be required to make all appropriate changes.

Note: KDOR does not review or approve the logic of specific software programs or confirm the calculations entered on substitute tax forms output from software programs. KDOR does not accept responsibility for proofreading the forms for spelling and grammatical errors. The accuracy of software programs is the responsibility of the tax software developer, distributor or user.

If you experience problems with approvals for any type of form, please send inquiries to the appropriate primary or secondary contact at the end of this document.

### GENERAL INFORMATION REGARDING RECORD LAYOUT

### **Starting Positions**

Vertical and horizontal starting positions are the top and left edges of the paper. Vertical print spacing is 6 lines per inch and horizontal measurement is 12 characters per inch. The positions shown in the tables are the range of positions that must be used.

# **Reference Marks**

The reference mark is the first item scanned; all other data is measured in relationship to the reference mark. It must be identical in size, thickness and position as the official form produced by KDOR. The reference mark (line is 2 point) is printed on lines in the designated positions unless otherwise noted. There should be at least three-sixteenth inch white space surrounding the reference mark.

### Income Tax Forms and Schedules without a Form ID

Non-scannable forms do not have a Form ID or reference mark. These forms must have the company name or 4 digit vendor identification code printed on the form in the lower left hand corner.

# **Company ID Code**

**This number can be printed with a courier font.** The Company ID is printed on line 62 starting in position 8 unless otherwise noted.

### **Scanned Income Tax Forms and Schedules**

A hard copy of the scanned forms must be mailed to the Scannable documents contact for approval. Contact information can be found at the end of this document. This will allow us to scan the document in its true form and determine if there are any issues.

The list of scannable forms is listed below. Contact us if a hardcopy of a form is needed for development.

- Form 720-ES (41A720ES)
- Form 720EXT (41A720SL)
- Form 720-V(41A720-S12)
- Form 740-ES (42A740ES)
- Form 740EXT (40A102)
- Form 740-V (42A740V)
- Form 741-V (42A741V)

The scannable forms should have 0002 at the end of the form id to identify that they are substitute forms generated from software. See the samples below.

If the bar code scanner is unable to read the Form ID number, the entire document will be rejected. **This number must be printed with an OCR-A font.** The Form ID is printed on line 15 starting in position 69 unless otherwise noted.

#### 1D Barcode

For Tax Year 2019, for Corporate and Fiduciary income tax forms, the 1D barcode contains the two (2) digit tax year, the four (4) digit Vendor Identification Code and a four (4) digit form number. These forms must have the 4-digit Vendor Identification Code contained in the 1D Barcode in positions 3 through 6.

The format for Individual income tax forms for tax year 2019, has, however changed for the 1D barcode. The 1D barcode contains the two (2) digit tax year, the four (4) digit form number and the four (4) digit Vendor Identification Code. The 4-digit form number is now contained in the 1D Barcode in positions 3 through 6; the 4-digit Vendor Identification Code is contained in the 1D Barcode in positions 7 through 10. Human readable data should be provided for the 2019 individual income tax forms. Using the WASP tool will automatically format the human readable text to code39 mc font below the barcode. If the WASP tool is unavailable, Microsoft San Serif, Calibri or Courier font are also acceptable. The human readable data should be scaled to fit underneath the barcode and should not touch the barcode data. The font size of the human readable data should make it the same width as the barcode. The 1D barcode change is only for individual income tax forms and doesn't apply to business income tax or fiduciary income tax forms.

Employer payroll withholding form 42A805 (K-5) differs from this standard layout. Please refer to the layout specified for form 42A805.

# **Additional Individual Income Tax Form Layout Changes**

Slug marks are to be placed in the four corners of the individual income tax forms to aid in alignment and scanning of information provided on substitute forms. The slugs are to be a measurement of 0.257 inches wide and 0.174 inches tall and color 100% black. The placement coordinates are the top left corner of the box. The first number is X from the left and the second is Y from the top. All measurements are in inches.

•	Upper Left	0.5"	0.4"
•	Upper right	7.75"	0.4"
•	Bottom left	0.5"	10.4"
•	Bottom right	7.75"	10.4"

If the 1D barcode cannot be read, the scanner will attempt to identify the tax year, form and page number using the OCR-A "Form ID" located at the bottom of the form. This additional form identifier should be provided to the right of the bottom left slug mark. This form identifier should be printed in OCR-A font at 12pt. font size. This will print to paper at 10 characters per inch. The form identifier, provided at the bottom of the page should include a six-digit number, including 2 digits for the tax year and four digits for the form ID. The technical form name and draft date should follow the OCR-A Form ID. An example is provided below for Page 1 of Form 740.



# **Barcode Placement**

A list of individual, employer payroll withholding and corporate tax forms with 1D barcodes can be found in the KYST folder on SES.

Location on Page – The 1D barcode should be printed on the top left of center portion of the return with ¼ inch of surrounding white space.

Size and Type – 30 point, 3 of 9 barcode font.

Any vendor that supports the 2D barcode for KY should have the default set to ON for the barcode.

There are some corporate forms and employer payroll withholding forms that differ from this 1D placement. Please refer to the placement on the form for the Form 851-K, Schedule AN, Schedule CR, Schedule CR-C, Schedule KCR and Schedule KCR-C.

#### Forms without a 1D Barcode

The following forms do not have a 1D barcode. The Vendor Identification Code is required in the lower left hand corner of the form for identification unless specified differently in the layouts below.

Tax Year 2019

- Form 12A200 Installment Agreement
- Form 40A200 Form PTE-WH Kentucky Nonresident Income Tax Withholding on Distributive Share Income
- Form 41A720-S8 Form 8879(C)-K Kentucky Corporation or Pass-through Entity Tax Return Declaration For Electronic Filing
- Form 41A720-S80 Form 8874(K) Application For Certification Of Qualified Equity Investments Eligible For Kentucky New Markets Development Program Tax Credit
- 41A720-S83 Form 8874(K)-C Kentucky New Markets Development Program Tax Credit Request For Refund Of Performance Fee
- 41A720-S85 ENDOW Application Application for Preliminary Authorization of the ENDOW Kentucky Tax Credit
- Form 41A720SL Form 720EXT Extension of Time To File Kentucky Corporation/LLET Return
- Form 41A800 Form 800 Corporation and Pass-Through Entity Nexus Questionnaire
- Form 40A727 Forms Requisition
- Form 41A720ES Form 720-ES Kentucky Estimated Tax Voucher-Corporation Income/Limited Liability Entity Tax
- Form 720-S12 Form 720-V- Electronic Filing Payment Voucher
- Form 42A740-EPAY Kentucky Electronic Payment Request Form
- Form 42A740ES 740-ES Kentucky Estimated Tax Payment Voucher
- Form 42A740-S22 Form 8879-K Kentucky Individual Income Tax Declaration For Electronic Filing
- Form 42A740-S23 Form 740-V Kentucky Electronic Payment Voucher Individual
- Form 42A740-S26 Form 8879-F Kentucky Fiduciary Income Tax Declaration For Electronic Filing

### Vouchers without a 1D Barcode - Not Scannable

The following are vouchers that do not have a 1D barcode and are not scannable. The drop out ink on these vouchers should be removed for the software generated versions. The form id is followed by 0002 for the software generated version.

• Form 740NP-WH-ES (40A201ES) – Pass-Through Entity Nonresident Distributive Share Withholding Report and Composite Income Tax Estimated Voucher

*Tax Year 2019* 

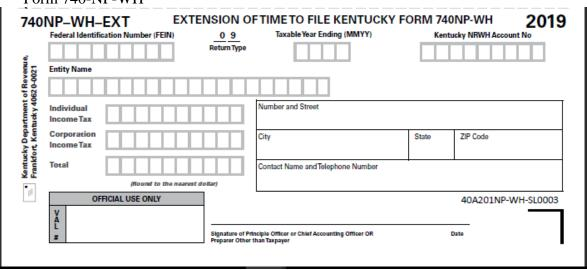
KENTUCKY ESTIMATED TAX VOUCHER FO	orm 740NP-WH-ES		
Individual Tax Type Return 08  Corporate Tax Type Return 07  Total Tax Paid	Kentucky NRWH Account No Entity Name  Number and Street	Federal Identification	n Number (FEIN)
(Round to the nearest dollar)  OFFICIAL USE ONLY  V	City S  Contact Name and Telephone Number	State ZIP Code	40,420155000
A L			40A201ES000

# Sample of version 0002 – Software Generated Version


2019 PASS-THROUGH ENTITY NONRESIDENT DISTRIBUTIVE SHARE WITHHOLDING REPORT AND COMPOSITE INCOMETAX ESTIMATED VOUCHER Taxable Year Ending (MMYY)					
KENTUCKY ESTIMATE TAX VOUCHER	For	m 740NP-WH-E	S		1218
		Kentucky NRWH Account N	lo	Federal Identificati	on Number (FEIN)
Individual Tax Type Return 08	100.00	123456		1234	56789
Corporate Tax Type Return 07	2,000.00	Entity Name  ABC Tax Company of K	entucky		
Total Tax Paid	2,100.00	Number and Street			7
(Round	to the nearest dollar)				<b>⊣</b>
OFFICIAL USE ONL		City	State	ZIP Code	
V A L		Contact Name and Telephone Number			404507620005
#		entucky Department of Revenue, rankfort, Kentucky 40619-0006			_

Tax Year 2019

 Form 40A201NP-WH-SL – Application for Six Month Extension of Time to File Form 740-NP-WH



# Sample of version 0002 - Software Generated Version



# **SCANNABLE FORMS**

# Kentucky Individual Income Tax Estimated Voucher - 42A740-ES

The Form Id in the 740-ES for the substitute form should be 42A740ES0002. Voucher Size  $8^{1}/2 \times 3^{1}/2$  inches.

# NOT AVAILABLE AT THIS TIME

The version 42A740ES0003 is being provided so that you have a reference for the placement of the data. Please note that the Social Security numbers and names are above the caption.

Installment due dates are as follows:	Installment 1	April 15, 2020
	Installment 2	June 15, 2020
	Installment 3	September 15, 2020
	Installment 4	January 15, 2021

Name of Field	Line number from top of voucher	Position
Primary social security number (text is on line)	9	9-19
Check digit on primary social security number (see	9	22
check digit information below)		
Secondary social security number (text is on line)	9	27-37
Check digit on secondary social security number	9	40
Year ending (text is on line)	9	47-56
Amount paid (text is on line )	10	61-81
Name (Primary taxpayer's last name, first name,	15	11-35
secondary taxpayer's first name) No punctuation.		
Street address	16	11-35
City	17	11-27
State	17	29-30
Zip	17	33-42
Form ID (42A740ES0002)	15	70-81
Reference Mark	Top of line 17 to bottom	73-77
	of line 19	
Company Code	18	61-65

# **Kentucky Electronic Payment Voucher - 42A740-V**

The Form Id in the 740-V for the substitute form should be 42A740V0002.

# NOT AVAILABLE AT THIS TIME

The 42A740V0003 is being provided so that you have a reference for the placement of the data. Please note that the Social Security numbers and names are above the caption.

# **Kentucky Extension Payment Voucher – 740EXT/40A102**

The Form Id for the substitute form should be 40A1020002.

# NOT AVAILABLE AT THIS TIME


The version 40A1020003 is being provided so that you have a reference for the placement of the data. Please note that the Social Security numbers and names are above the caption.

# Corporation Income/Limited Liability Entity Tax Estimated Tax Voucher - Form 41A720-ES

The Form Id for the substitute form should be 41A720ES0002. The company code should be placed on line 21 (left hand corner) on the Form 720-ES.

Form 720-ES KENTUCKY ESTIMATED TAX VOUCHER	2020 CORPORATION INCOME/LIMITE KY Corporation / LLET Account No.	D LIABILITY ENTITY TAX Taxable Year Ending (MMYY)	
Entity Name			TRAN CODE
		Dollar	rs Cents
Federal Identification Number		Corporation Income Tax Limited Liability Entity Tax Total	
Print or Type Name of Responsible Party Form Type: ☐ Form 720 ☐ Form 7	20S   Form 725EZ   Form 725   Form 765	Mail to: KY Department of Revenue Frankfort, KY 40620-0021	41A720ES0002

Form 41A720ES0003 is being provided so that you have a reference for the placement of the data.




# Extension of Time to File Kentucky Corporation/LLET Return - Form 41A720SL

The Form Id for the substitute form should be 41A720SL0002.

720EXT	EXTENSION OF TIME TO FILE KENT	TUCKY CORPORATION / LLET R	ETURN 201	9
	KY Corporation / LLET Account No.	Taxable Year Ending (MMYY)	24 TRANCODE	
Entity Name		F	ederal Identification N	umber
			Dollars	Cents
		Corporation Income Tax		
		Limited Liability Entity Tax		
		Total		
Form Type: ☐ Form 720 ☐	Form 720S Form 725EZ Form 725 Form 765		41 A720SL	0002
		KY Department of Revenu Frankfort, KY 40620-0021	e	
Signature of Principle Officer of Preparer Other than Taxpayer		Date		- 1

The Form 41A720SL0003 is being provided so that you have a reference for the placement of the data.



# 720-V Electronic Filing Payment Voucher - Form 41A720-S12

The Form Id for the substitute form should be 41A720S120002.

720V	23 TRAN CODE	PAYMENT \ 720V ELECTI	VOUCHER RONIC FILING		2019
KY Corporation /	LLET Account No.	Taxable Year Ending (MMYY)		Dollars	Cents
FEIN			Corporation     Income Tax     Income Interest     and Penalty		
			3. LLET		
Form Type: 🛘 72	20   720S   720U	725EZ   725   765	<ol> <li>LLET Interest and Penalty</li> </ol>		
			5. Total		
			Contact Name and Telephone Number		4147205120002
	Department of Rever t, Kentucky 40620-002				1

The Form 41A720S120003 is being provided so that you have a reference for the placement of the data.

720V	23 TRAN CODE	PAYMENT \ 720V ELECTI	OUCHER RONIC FILING		2019
CY Corporation / LLET FEIN Form Type:  720   Name of Entity (Prin	720S 0 720U [	Taxable Year Ending (MMYY)	1. Corporation Income Tax 2. Income Interest and Penalty 3. LLET 4. LLET Interest and Penalty 5. Total	Dollars  William Market	Cents  The second of the secon
Number and Street  City  Kentucky De	State	ZIP Code	Contact Name and Telephone N	lumber	4147205120003

# 741-V - Kentucky Fiduciary Electronic Payment Voucher - Form 42A741-V

The Form Id in the Form 741-V for the substitute form should be 42A741V0002.

# NOT AVAILABLE AT THIS TIME

The version 40A1020003 is being provided so that you have a reference for the placement of the data. Please note that the FEIN and name are above the caption.

Tax Year 2019

# 42A805 (K-5) – Kentucky Employer's Report of Withholding Tax Statements

The substitute form ID should be 42A805182PP, where the first six (6) digits are the form number, the next two (2) digits are the tax year of the form version, the next one (1) digit is the vendor identification number, and the last two (2) digits are the page number of the form. Therefore, the 1D barcode for page 2 of a K-5 form would be 42A80518202. The 1D barcode is placed in the blank space provided to the left of the tax year and page number.

### NOT AVAILABLE AT THIS TIME.

### 2D Barcode Coordinates (Inches)

	Left	Right	Width	Bottom	Тор	Height
Page 1	0.49	8.01	7.52	0.59	1.27	0.68
Page 2	0.59	8.1	7.52	1.69	2.38	0.68

# **MODULUS 10 CHECK DIGIT ROUTINE**

In this example, "C" will hold the place of the check digit to be calculated. The string of characters for which the check digit is to be calculated is weighted from right to left by 2 then 1. Working from right to left, the digit from the string is multiplied by the assigned weight. That figure is then divided by 10 and the whole number equivalent of the integer and modulus results are added together to form a single digit. This single digit value is accumulated for each digit in the string. The total is divided by 10 again. This calculation differs from the calculations of the individual digits as the integer portion of the result is discarded and the whole number representation of the modulus portion is subtracted from 10 resulting in the check digit for the string. If the check digit calculates to be 10, then the check digit will be 0.

			Total=0
Weights: String:	212121212 10686072 <b>3</b> C	2*3=06 06/10=0.6 0 + 6 = 6	
Weights: String:	212121212 1068607 <b>2</b> 3C	1*2 = 02 02/10 = 0.2 0 + 2 = 2	Total = Total + 6 = 6
Weights: String:	212121212 106860 <b>7</b> 23C	2* 7 = 14 $14/10 = 1.4$ $1 + 4 = 5$	Total = Total + 2 = 8
Weights: String:	212121212 10686 <b>0</b> 723C	1*0 = 00 $00/10 = 0.0$ $0 + 0 = 0$	Total = Total + 5 = 13
Weights: String:	212121212 1068 <b>6</b> 0723C	2 * 6 = 12 12/10 = 1.2 1 + 2 = 3	Total = Total + 0 = 13
Weights: String:	212121212 106 <b>8</b> 60723C	1*8 = 08 $08/10 = 0.8$ $0 + 8 = 8$	Total = Total + 3 = 16
Weights: String:	212121212 10 <b>6</b> 860723C	2 * 6 = 12 12/10 = 1.2 1 + 2 = 3	Total = Total + 8 = 24
Weights: String:	212121212 1 <b>0</b> 6860723C	1*0 = 00 $00/10 = 0.0$ $0 + 0 = 0$	Total = Total + 3 = 27
Weights: String:	212121212 <b>1</b> 06860723C	2 * 1 = 02 02/10 = 0.2 0 + 2 = 2	Total = Total + 0 = 27
			Total = Total + 2 = 29 Total/ $10 = 2.9$ Check digit = $10 - 9 = 1$

### **CONTACT INFORMATION**

Below is the primary and secondary contact information listed by the tax type. **Please send forms to the appropriate contact(s) for approval.** Forms sent to the incorrect contact will cause a delay in the approval of the form as they must be rerouted to appropriate personnel.

Requests for forms may be made by calling 502-564-3658 or by submission of the Form Requisition (Form 40A727) to KDOR at the address listed on the form.

# **Alcohol Tax**

Kentucky Department of Revenue 501 High Street, Station 62 Frankfort, KY 40601 Fax: (502) 564-3393

Primary Contact: Elizabeth Gonzalez

Elizabeth.Gonzalez@ky.gov

(502) 564-9250

Secondary Contact: Hunter Sellers

Hunter.Sellers@ky.gov

502-782-8570

# **Bank Franchise Tax**

Kentucky Department of Revenue 501 High Street, Station 62 Frankfort, KY 40601 Fax: (502) 564-3393

Primary Contact: Judy Stephenson

Judy.Stephenson@ky.gov

(502) 564-9280

Secondary Contact: Mike Lovell

Michael.Lovell@ky.gov

(502) 564-9701

# Business (Corporate/Partnership) Income Tax (Non Scannable)

Kentucky Department of Revenue 501 High Street - Mail Station 22 Frankfort, KY 40601-2103

Fax: (502) 564-1609

Primary Contact: Chris Rains Christopher.Rains@ky.gov (502) 564-7926

Secondary Contact: Sikitia Snow

Sikitia.Snow@ky.gov (502) 564 -8808

### **Collections**

Kentucky Department of Revenue 501 High Street, Station 41 Frankfort, KY 40620 Fax: (502) 564-9200

Primary Contact: Brian Redmon

Brian.Redmon@ky.gov

(502) 564-4921 Extension 4521

Secondary Contact: Allison Crume

Allison.Crume@ky.gov

(502) 564-4921 Extension 4449

# **Individual Income Tax & Fiduciary Tax (Non Scannable)**

Kentucky Department of Revenue 501 High Street, Station 22 Frankfort, KY 40601-2103

Fax: (502) 564-0230

Primary Contact: Sikitia Snow

Sikitia.Snow@ky.gov

(502) 564-8808

Secondary Contact: Jeremy Sapp

<u>Jeremy.Sapp@ky.gov</u> (502) 564 -8902

# **Inheritance Tax**

Department of Revenue 501 High Street, Station 61 Frankfort, KY 40601 Fax: (502) 564-2695

` '

Primary Contact: Jim Orr James.Orr@ky.gov (502) 564-9306

Secondary Contact: Joshua Hays

Joshua.Hays@ky.gov (502) 564-9306

# **Insurance Premium Tax & Premium Surcharge**

Kentucky Department of Revenue 501 High Street, Station 61 Frankfort, KY 40601 Fax: (502) 564-2695

Primary Contact: Cheryl Hunt

<u>Cheryl.Hunt@ky.gov</u> (502) 564-9305

# **Miscellaneous Tax**

Kentucky Department of Revenue 501 High Street, Station 62 Frankfort, KY 40601 Fax: (502) 564-3393

Primary Contact: Judy Stephenson

 $\underline{Judy.Stephenson@ky.gov}$ 

(502) 564-6823

Secondary Contact: Jim Orr

James.Orr@ky.gov (502) 564-9306

# **Motor Fuels Tax**

Department of Revenue 501 High Street, Station 63 Frankfort, KY 40601

Fax: (502) 564-2906

Primary Contact (Road Fund Taxes): Toni Fields

Latonia.Fields@ky.gov

(502) 564-2087

Secondary Contact: Linda Benton

Linda.Benton@ky.gov

(502) 564-9300

# **Property Tax**

Kentucky Department of Revenue 501 High Street, Station 32 Frankfort, KY 40601-2103

Fax: (502) 564-8192

Primary Contact: Andy R. Boblitt

Andy.Boblitt@ky.gov

(502) 564-7138

# Sales Tax (Non Scannable)

Kentucky Department of Revenue 501 High Street, Station 66 Frankfort, KY 40601 Fax: (502) 564-2041

Primary Contact: Julie Peach

<u>Julia.Peach@ky.gov</u> (502) 564-0146

Secondary Contact: Danna Ware

Danna.Ware@ky.gov

(502) 564-8965

# <u>Scannable Documents</u> - including Sales Tax, Withholding Tax (except 42A805, K-5), Individual & Business Income Tax

Kentucky Department of Revenue 501 High Street, Station 22 Frankfort, KY 40601 Fax: (502) 564-0230

Primary Contact: Anna Gray

Anna.Gray@ky.gov (502) 564-8777

Secondary Contact: Judy Tipton

JudyA.Tipton@ky.gov

(502) 564-7815

# **School Tax**

Kentucky Department of Revenue 501 High Street, Station 61 Frankfort, KY 40601 Fax: (502) 564-2695

Primary Contact: Jim Orr

<u>James.Orr@ky.gov</u> (502) 564-9306

# **Taxpayer Registration**

Kentucky Department of Revenue 501 High Street, PO Box 299, Station 20A Frankfort, KY 40602-1074

Fax: (502) 564-0796

Primary Contact: Beth Hertweck

Beth.Hertweck@ky.gov Phone: (502) 782-9440

Secondary Contact: Autumn Wilson

Autumn.Wilson@ky.gov Phone: (502) 564-2730

# **Tobacco Tax**

Kentucky Department of Revenue 501 High Street, Station 62 Frankfort, KY 40601 Fax: (502) 564-3393

Primary Contact: Debbie Licato

Debbie.Licato@ky.gov

(502) 564-9734

# Withholding Tax (Non Scannable)

Kentucky Department of Revenue 501 High Street, Station 57 Frankfort, KY 40601 Fax: (502) 564-3685

Primary Contact: Melissa D. Perry

MelissaD.Perry@ky.gov

(502) 564-7617

Secondary Contact: Debbie Travis

Deborah.Travis@ky.gov

(502) 564-7598

# Withholding Tax - 42A805, K-5 (Scannable)

Kentucky Department of Revenue 501 High Street, Station 22 Frankfort, KY 40601-2103 Fax: (502) 564-0230

Primary Contact: Laura Congleton

Laura.Congleton@ky.gov

(502) 564-0078