# CALIFORNIA 540NR

Forms & Instructions

2022

Nonresident or Part-Year Resident Booklet

Members of the Franchise Tax Board

Betty T. Yee, Chair Malia M. Cohen, Member Joe Stephenshaw, Member





# **Table of Contents**

mportant Dates  Oo I Have to File?  What's New and Other Important Information for 2022  How Nonresidents and Part-Year Residents are Taxed  Instructions for Form 540NR  Paying Your Taxes  Paying Your Taxes  Clonrefundable Renter's Credit Qualification Record  Coluntary Contribution Fund Descriptions  Paying Your Taxes  Credit Chart  Paying Your Taxes  Credit Qualification Record  Coluntary Contribution Fund Descriptions  Paying Your Taxes  Credit Chart  Paying Your Taxes  Paying Your Taxed  Paying You	or Part-Year Residents
--	------------------------

# **Important Dates**

When the due date falls on a weekend or holiday, the deadline to file and pay without penalty is extended to the next business day. Due to the federal Emancipation Day holiday observed on April 17, 2023, tax returns filed and payments mailed or submitted on April 18, 2023, will be considered timely.

April 18, 2023*	Last day to file and pay the 2022 amount you owe to avoid penalties and interest.* See form FTB 3519 for more information. See "Interest and Penalties" section for information regarding a one-time timeliness penalty abatement.
	*If you are living or traveling outside the United States on April 18, 2023, the dates for filing your tax return and paying your tax are different. See form FTB 3519 for more information.
October 16, 2023	Last day to file or e-file your 2022 tax return to avoid a late filing penalty and interest computed from the original due date of April 18, 2023.
April 18, 2023 June 15, 2023 September 15, 2023 January 16, 2024	The dates for 2023 estimated tax payments. Generally, you do not have to make estimated tax payments if the total of your California withholdings is 90% of your required annual payment. Also, you do not have to make estimated tax payments if you will pay enough through withholding to keep the amount you owe with your tax return under \$500 (\$250 if married/registered domestic partner (RDP) filing separately). However, if you do not pay enough tax either through withholding or by making estimated tax payments, you may have an underpayment of estimated tax penalty. For more information, call 800.338.0505, select personal income tax, then select frequently asked questions, and enter code <b>208</b> .

# \$\$\$ for You

- Federal Earned Income Credit (EIC) Go to the Internal Revenue Service (IRS) website at irs.gov/taxtopics and choose topic 601, get the federal income tax booklet; or go to irs.gov and search for eitc assistant.
- California Earned Income Tax Credit (EITC) EITC reduces your California tax obligation, or allows a refund if no California tax is due. You may qualify if you have wage income earned in California and/or net earnings from self-employment of less than \$30,001. You do not need a child to qualify. For more information, go to **ftb.ca gov** and search for **eitc** or get form FTB 3514, California Earned Income Tax Credit.
- Young Child Tax Credit (YCTC) YCTC reduces your California tax obligation, or allows a refund if no California tax is due. You may qualify for the credit if you qualified for the California ETC or you would otherwise have been allowed the California ETC but that you have earned income of zero dollars or less, and you have at least one qualifying child who is younger than six years old as of the last day of the taxable year. For more information, see the instructions for Form 540N R, California Nonresident or Part-Year Resident Income Tax Return, line 86 and get form FTB 3514, or go to 11b.ca.gov and search for vctc.
- Foster Youth Tax Credit (FYTC) FYTC reduces your California tax obligation, or allows a refund if no California tax is due. You may qualify for the credit if you qualified for the California EITC, age 18 to 25, were in foster care while 13 years of age or older and placed through the California foster care system. For more information, see the instructions for Form 540NR, line 87, and get form FTB 3514, or go to ftb.ca.gov and search for fytc.
- Refund of Excess State Disability Insurance (SDI) If you worked for at least two employers during 2022 who together paid you more than \$145,600 in wages, you may qualify for a refund of excess SDI. See instructions for Form 540NR, line 84.

#### Common Errors and How to Prevent Them

Help us process your tax return quickly and accurately. When we find an error, it requires us to stop to verify the information on the tax return, which slows processing. The most common errors consist of:

- Claiming the wrong amount of estimated tax payments.
- Claiming the wrong amount of standard deduction or itemized deductions.
- Claiming a dependent already claimed on another return.
- The amount of refund or payments made on an original return does not match our records when amending your tax return.

- Claiming the wrong amount of withholding by incorrectly totaling or transferring the amounts from your federal Form W-2, Wage and Tax Statement. Claiming the wrong amount of real estate withholding.
- Claiming the wrong amount of SDI. Claiming the wrong amount of exemption credits.

#### Claiming estimated tax payments:

- Verify the amount of estimated tax payments claimed on your tax return matches what you sent to the Franchise Tax Board (FTB) for that year. Go to **ftb.ca.gov** and login or register for MyFTB to view your total estimated tax payments before you file your tax return.
- Verify the overpayment amount from your 2021 tax return you requested to be applied to your 2022 estimated tax.

#### Claiming state disability insurance:

Verify the amount of SDI used to figure the amount of excess SDI claimed on Form 540NR, line 84, matches amounts from your W-2's.

#### Claiming standard deduction or itemized deductions:

See Form 540NR, line 18 instructions and worksheets for the amount of standard deduction or itemized deductions you can claim.

# Claiming withholding amounts:

- Go to ftb.ca.gov and login or register for MyFTB to verify withheld amount or see instructions for Form 540NR, line 81. Confirm only California income tax
- Verify real estate or other withholding amount from Form 592-B, Resident and Nonresident Withholding Tax Statement, and Form 593, Real Estate Withholding Statement. See instructions for Form 540NR, line 83.

#### Claiming refund or payments made on an original return when amending your tax return:

- Go to ftb.ca.gov and login or register for MyFTB to check tax return records for refund or payments made.
- Verify the amount from your original return Form 540NR, line 125, and include any adjustment by the FTB.

#### Use e-file:

By using e-file, you can eliminate many common errors. Go to ftb.ca.gov and search for efile options.

# Do I Have to File?

# Steps to Determine Filing Requirement

If you are a nonresident of California and received income in 2022 with sources in California, go to Step 1. For more details see page 8.

**Step 1:** Is your gross income (gross income is computed under California law and consists of all income received from all sources in the form of money, goods, property, and services, that are not exempt from tax) more than the amount shown in the California Gross Income chart below for your filing status, age, and number of dependents? If yes, you have a filing requirement. If no, go to Step 2.

Step 2: Is your adjusted gross income (adjusted gross income is computed under California law and consists of your federal adjusted gross income from all sources, reduced or increased by all California income adjustments) more than the amount shown in the California Adjusted Gross Income chart below for your filing status, age, and number of dependents? If yes, you have a filing requirement. If no, go to Step 3.

Step 3: If your income is less than the amounts on the chart you may still have a filing requirement. See "Requirements for Children with Investment Income" and "Other Situations When You Must File." Do those instructions apply to you? If yes, you have a filing requirement. If no, go to Step 4.

Step 4: Are you married/RDP filing separately with separate property income? If no, you do not have a filing requirement. If yes, prepare a tax return. If you owe tax, you have a filing requirement.

Active duty military personnel, get FTB Pub. 1032, Tax Information for Military Personnel

On 12/31/22,	and on 12/31/22,	Califo	rnia Gross In	come	California	Adjusted Gro	ss Income
my filing status was:	my age was:	Dependents			Dependents		
	(If your 65th birthday is on January 1, 2023, you are considered to be age 65 on December 31, 2022)	0	1	2 or more	0	1	2 or more
Single or Head of household	Under 65 65 or older	20,913 27,913	35,346 38,738	46,171 47,398	16,730 23,730	31,163 34,555	41,988 43,215
Married/RDP filing jointly Married/RDP filing separately (The income of both spouses/RDPs must be combined; both spouses/RDPs may be required to file a tax return even if only one spouse/RDP had income over the amounts listed.)	Under 65 (both spouses/RDPs) 65 or older (one spouse/RDP) 65 or older (both spouses/RDPs)	41,830 48,830 55,830	56,263 59,655 66,655	67,088 68,315 75,315	33,466 40,466 47,466	47,899 51,291 58,291	58,724 59,951 66,951
Qualifying surviving spouse/RDP	Under 65 65 or older		35,346 38,738	46,171 47,398		31,163 34,555	41,988 43,215
Dependent of another person – Any filing status	Any age	More than you Worksheet for					

# Requirements for Children with Investment Income

California law conforms to federal law which allows parents' election to report a child's interest and dividend income from children under age 19 or a student under age 24 on the parent's tax return. For each child under age 19 and student under age 24 who received more than \$2,300 of investment income in 2022, complete Form 540NR and form FTB 3800, Tax Computation for Certain Children with Unearned Income, to figure the tax on a separate Form 540NR for your child.

If you qualify, you may elect to report your child's income of more than \$1,150 but less than \$11,500 on your return by completing form FTB 3803. Parents' Election to Report Child's Interest and Dividends. To make this election, your child's income must be **only** from interest and/or dividends. See "Order Forms and Publications" or go to **ftb.ca.gov/forms**.

# Other Situations When You Must File

If you have a tax liability for 2022 or owe any of the following taxes for 2022, you must file Form 540NR.

- Tax on a lump-sum distribution.
- Tax on a qualified retirement plan including an Individual Retirement Arrangement (IRA) or an Archer Medical Savings Account (MSA)
- Tax for children under age 19 or a student under age 24 who have investment income greater than \$2,300 (see paragraph above).
- Alternative minimum tax.
- Recapture taxes.
- Deferred tax on certain installment obligations.
- Tax on an accumulation distribution from a trust.

# Filing Status

Use the same filing status for California that you used for your federal income tax return, unless you are an RDP. If you are an RDP and file single for federal, you must file married/RDP filing jointly or married/RDP filing separately for California. If you are an RDP and file head of household for federal purposes, you may file head of household for California purposes only if you meet the requirements to be considered unmarried or considered not in a domestic partnership

**Exception:** If you file a joint tax return for federal, you may file separately for California if either spouse was either of the following:

- An active member of the United States armed forces or any auxiliary military branch during 2022
- A nonresident for the entire year and had no income from California sources during 2022.

Community Property States: If the spouse earning the California source income is domiciled in a community property state, community income will be split equally between the spouses. Both spouses will have California source income and they will not qualify for the nonresident spouse exception.

If you had no federal filing requirement, use the same filing status for California you would have used to file a federal income tax return.

### Single

You are single if any of the following is true on December 31, 2022:

- You were never married or an RDP.
- You were divorced under a final decree of divorce, legally separated under a final decree of legal separation, or terminated your registered domestic partnership.
- You were widowed before January 1, 2022, and did not remarry or enter into another registered domestic partnership in 2022.

# Married/RDP Filing Jointly

You may file married/RDP filing jointly if any of the following is true:

- You were married or an RDP as of December 31, 2022, even if you did not live with your spouse/RDP at the end of 2022.
  Your spouse/RDP died in 2022 and you did not remarry or enter into another
- registered domestic partnership in 2022. Your spouse/RDP died in 2023 before you filed a 2022 tax return.

# Married/RDP Filing Separately

- Community property rules apply to the division of income if you use the married/RDP filling separately status. For more information, get TETB Pub. 1031, Guidelines for Determining Resident Status, FTB Pub. 737, Tax Information for Registered Domestic Partners, or FTB Pub. 1032. See "Order Forms and Publications" or go to **ftb.ca.gov/forms**.

  You cannot claim a personal exemption credit for your spouse/RDP even if
- your spouse/RDP had no income, is not filing a tax return, and is not claimed as a dependent on another person's tax return.
- You may be able to file as head of household if your child lived with you and you lived apart from your spouse/RDP during the entire last six months of 2022.

#### **Head of Household**

For the specific requirements that must be met to qualify for head of household (HOH) filing status, get FTB Pub. 1540, Tax Information for Head of Household Filing Status. In general, HOH filing status is for unmarried individuals and certain married individuals or RDPs living apart who provide a home for a specified relative. You may be entitled to use HOH filing status if **all** of the following apply:

- You were unmarried and not in a registered domestic partnership, or you met the requirements to be considered unmarried or considered not in a registered domestic partnership on December 31, 2022
- You paid more than one-half the cost of keeping up your home for the year
- For more than half the year, your home was the main home for you and one of the specified relatives who by law can qualify you for HOH filing status. You were not a nonresident alien at any time during the year.

For a child to qualify as your foster child for HOH purposes, the child must either be placed with you by an authorized placement agency or by order of a court.

California requires taxpayers who use HOH filing status to file form FTB 3532, Head of Household Filing Status Schedule, to report how the HOH filing status was determined.

Beginning in tax year 2018, if you do not attach a completed form FTB 3532 to your tax return, we will deny your HOH filing status. For more information about the HOH filing requirements, go to ftb.ca.gov and search for hoh. To get form FTB 3532, see "Order Forms and Publications" or go to ftb.ca.gov/forms.

#### Qualifying Surviving Spouse/RDP

Check the box on Form 540NR, line 5 and use the joint tax return tax rates for 2022 if all five of the following apply:

- Your spouse/RDP died in 2020 or 2021 and you did not remarry or enter into another registered domestic partnership in 2022.
- You have a child, stepchild, or adopted child (not a foster child) whom you can claim as a dependent or could claim as a dependent except that, for 2022:
  - The child had gross income of \$4,400 or more;

  - The child filed a joint return, or

    You could be claimed as a dependent on someone else's return.

    If the child is not claimed as your dependent, enter the child's name in the entry space under the "Qualifying surviving spouse/RDP" filing status.

- This child lived in your home for all of 2022. Temporary absences, such as for
- vacation or school, count as time lived in the home. You paid over half the cost of keeping up your home for this child. You could have filed a joint tax return with your spouse/RDP the year he or she died, even if you actually did not do so.

#### Which Form To Use

Use Form 540NR if either you or your spouse/RDP were a nonresident or part-year resident in tax year 2022

If you and your spouse/RDP were California residents during the entire tax year 2022, use Form 540, California Resident Income Tax Return, or 540 2EZ, California Resident Income Tax Return. To download or order the 540 Personal Income Tax Booklet or the 540 2EZ Personal Income Tax Booklet, go to ftb.ca.gov/forms or see "Where to Get Income Tax Forms and Publications.

# What's New and Other Important Information for 2022

# **Differences between California and Federal Law**

In general, for taxable years beginning on or after January 1, 2015, California law conforms to the Internal Revenue Code (IRC) as of January 1, 2015. However, there are continuing differences between California and federal law. When California conforms to federal tax law changes, we do not always adopt all of the changes made at the federal level. For more information, go to ftb.ca.gov and search for conformity. Additional information can be found in FTB Pub. 1001, Supplemental Guidelines to California Adjustments, the instructions for California Schedule CA (540NR), California Adjustments - Nonresidents or Part-Year Residents, and the Business Entity tax booklets.

The instructions provided with California tax forms are a summary of California tax law and are only intended to aid taxpayers in preparing their state income tax returns. We include information that is most useful to the greatest number of taxpayers in the limited space available. It is not possible to include all requirements of the California Revenue and Taxation Code (R&TC) in the instructions. Taxpayers should not consider the instructions as authoritative law.

Conformity – For updates regarding federal acts, go to ftb.ca.gov and search for

# **2022 Tax Law Changes/What's New**

Filing Status Name Changed to Qualifying Surviving Spouse/RDP - The filing status qualifying widow(er) is now called qualifying surviving spouse/RDP. The rules for the filing status have not changed.

Pass-Through Entity (PTE) Elective Tax and Other State Tax Credit Calculation – For taxable years beginning on or after January 1, 2022, and before January 1, 2026, the calculation of the other state tax credit has changed. California law allows a qualified partner, member, or shareholder to increase the net tax payable by the amount of the allowed PTE tax credit for the taxable year. For more information, get Schedule S, Other State Tax Credit or see R&TC Section 17052.10.

College Access Tax Credit - The sunset date for the College Access Tax Credit is extended until taxable years beginning before January 1, 2028. For more information, get form FTB 3592, College Access Tax Credit.

Small Business and Nonprofit COVID-19 Supplemental Paid Sick Leave Relief Grant – For taxable years beginning on or after January 1, 2021, and before January 1, 2030, California law allows an exclusion from gross income for grant allocations received by a taxpayer pursuant to the California Small Business and Nonprofit COVID-19 Supplemental Paid Sick Leave Relief Grant Program that is established by Section 12100.975 of the Government Code. For more information, see R&TC Section 17158 and Schedule CA (540NR) instructions.

Turf Replacement Water Conservation Program - For taxable years beginning on or after January 1, 2022, and before January 1, 2027, California law allows an exclusion from gross income for any amount received as a rebate, voucher, or other financial incentive issued by a public water system, as defined, local government, or state agency for participation in a turf replacement water conservation program. For more information, see Schedule CA (540NR) instructions and R&TC Section 17138.2.

Fire Victims Trust Exclusion – For taxable years beginning before January 1, 2028. California law allows a qualified taxpaver an exclusion from gross income for any amount received from the Fire Victims Trust, established pursuant to the order of the United States Bankruptcy Court for the Northern District of California dated June 20, 2020, case number 19-30088, docket number 8053. If a qualified taxpayer included income for an amount received

from the Fire Victims Trust in a prior taxable year, the taxpayer can file an amended tax return for that year. If the normal statute of limitations has expired, the taxpayer must file a claim by September 29, 2023. See Schedule CA (540NR) instructions and R&TC Section 17138.5.

Thomas and Woolsey Wildfires Exclusion – For taxable years beginning before January 1, 2027, California law allows a qualified taxpayer an exclusion from gross income for any amount received in a settlement from Southern California Edison for claims relating to the 2017 Thomas Fire or the 2018 Woolsey Fire. If a qualified taxpayer included income for an amount received from these settlements in a prior taxable year, the taxpayer can file an amended tax return for that year. If the normal statute of limitations has expired, the taxpayer must file a claim by September 29, 2023. For more information, see Schedule CA (540NR) instructions and R&TC Section 17138.6

Reporting Requirements - Taxpayers may need to file form FTB 4197, Information on Tax Expenditure Items, with the FTB to report tax expenditure ems as part of the FTB's annual reporting requirements under R&TC Section 41. To determine if you have an R&TC Section 41 reporting requirement, see the R&TC Section 41 Reporting Requirements section or get form FTB 4197.

High Road Cannabis Tax Credit - For taxable years beginning on or after January 1, 2023, and before January 1, 2028, a High Road Cannabis Tax Credit (HRCTC) will be available to a qualified taxpayer that is a licensed commercial cannabis business that meets specified criteria. The HRCTC is allowed in an amount equal to 25% of the total amount of the qualified taxpayer's qualified expenditures in the taxable year not to exceed \$250,000 per taxable year. Any credits not used in the taxable year may be carried forward up to eight years. A qualified taxpayer must request a tentative credit reservation from the FTB during the month of July for each taxable year or within 30 days of the start of their taxable year if the qualified taxpayer's taxable year begins after July. For more information, go to ftb.ca.gov and search for hrctc.

Middle Class Tax Refund – The California Middle Class Tax Refund is a one-time payment issued to provide relief to qualified recipients. California excludes this payment from gross income. For more information, see Schedule CA (540NR) instructions.

Timeliness Penalty Abatement – For taxable years beginning on or after January 1, 2022, an individual taxpayer may elect to request a one-time abatement of a failure-to-file or failure-to-pay timeliness penalty either orally or in writing, if the taxpayer was not previously required to file a California personal income tax return or has not previously been granted abatement under R&TC Section 19132.5, the taxpayer has filed all required returns as of the date of the request for abatement, and the taxpayer has paid, or is in a current arrangement to pay, all tax currently due. For more information, see R&TC Section 19132.5.

Young Child Tax Credit Expansion - For taxable years beginning on or after January 1, 2022, California expanded the YCTC eligibility to include an eligible individual with a qualifying child who would otherwise have been allowed the California EITC but that the individual has earned income of zero dollars or less, does not have net losses in excess of \$32,490 in the taxable year, and does not have wages, salaries, tips, and other employee compensation in excess of \$32,490 in the taxable year. For more information, get form FTB 3514, or go to ftb.ca.gov and search for yctc.

Foster Youth Tax Credit - For taxable years beginning on or after January 1, 2022, the refundable FYTC is available to an individual and/or spouse/RDP age 18 to 25, who is allowed the California EITC for the taxable year, was in foster care while 13 years of age or older and placed through the California foster care system. The maximum amount of credit allowable for each eligible taxpayer is \$1,083. The credit amount phases out as earned income exceeds the

threshold amount of \$25,000, and completely phases out at \$30,000. For more information, see specific line instructions for Form 540NR, line 87, and get form FTB 3514, see R&TC Section 17052.2, or go to ftb.ca.gov and search for fytc.

Voter Registration Information – For taxable years beginning on or after January 1, 2022, we added a new Voter Registration Information checkbox on the tax return. For voter registration information, check the box on Form 540NR, Side 5 and go to sos.ca.gov/elections for more information. Also, see specific line instructions for Form 540NR, Voter Information section and "Voting is Everybody's Business" under Additional Information section for more information.

Repeal of Net Operating Loss Suspension – For the 2022 taxable year, the net operating loss suspension has been repealed. For more information, see R&TC Section 17276.23 and get form FTB 3805V, Net Operating Loss (NOL) Computation and NOL and Disaster Loss Limitations - Individuals, Estates, and

Repeal of Credit Limitation – For the 2022 taxable year, the credit limitation has been repealed. For more information, see R&TC Section 17039.3 and get Schedule P (540NR), Alternative Minimum Tax and Credit Limitations -Nonresidents or Part-Year Residents.

Homeless Hiring Tax Credit - For taxable years beginning on or after January 1, 2022, and before January 1, 2027, a Homeless Hiring Tax Credit (HHTC) will be available to a qualified taxpayer that hires eligible individuals. The amount of the tax credit will be based on the number of hours the employee works in the taxable year. Employers must obtain a certification of the individual's homeless status from an organization that works with the homeless and must receive a tentative credit reservation for that employee. Any credits not used in the taxable year may be carried forward up to three years. For more information, get form FTB 3831, Homeless Hiring Tax Credit, or go to ftb.ca.gov and search for hhtc.

Soundstage Filming Tax Credit - For taxable years beginning on or after January 1, 2022, California R&TC Section 17053.98(k) allows a fourth film credit, the Soundstage Filming Tax Credit, against tax. The credit is allocated and certified by the California Film Commission (CFC). The qualified taxpayer can:

- Offset the credit against income tax liability.
- Sell the credit to an unrelated party (independent films only).
- Assign the credit to an affiliated corporation.
- Apply the credit against qualified sales and use taxes.

For more information, get form FTB 3541, California Motion Picture and Television Production Credit, form FTB 3551, Sale of Credit Attributable to an Independent Film, go to ftb.ca.gov and search for motion picture, or go to the CFC website at film.ca.gov and search for soundstage filming tax credit.

State Historic Rehabilitation Tax Credit - For taxable years beginning on or after January 1, 2021, a State Historic Rehabilitation Tax Credit is available to qualified taxpayers that received a tax credit allocation from the California Tax Credit Allocation Committee (CTCAC). The credit is for the rehabilitation of certified historic structures and for individual taxpayers, a qualified residence. Any credits not used in the taxable year may be carried forward up to eight years. Taxpayers should apply for the tax credit reservation with CTCAC and have received a tax credit allocation confirmation number from CTCAC prior to claiming the State Historic Rehabilitation Tax Credit on form FTB 3835. The credit was not funded, and **cannot** be claimed, for tax year 2021. For more information, get form FTB 3835, State Historic Rehabilitation Tax Credit, or go to the California Office of Historic Preservation website at ohp.parks.ca.gov and search for shrtc.

Federal Acts - In general, R&TC does not conform to the changes under the following federal acts. California taxpayers continue to follow the IRC as of the specified date of January 1, 2015, with modifications. For specific adjustments due to the following acts, see the Schedule CA (540NR) instructions.

- Inflation Reduction Act of 2022 (enacted on August 16, 2022) American Rescue Plan Act (ARPA) of 2021 (enacted on March 11, 2021) Consolidated Appropriations Act (CAA), 2021 (enacted on December 27, 2020)
- Coronavirus Aid, Relief, and Economic Security (CARES) Act (enacted on
- Setting Every Community Up for Retirement Enhancement (SECURE) Act (enacted on December 20, 2019)

# **R&TC Section 41 Reporting Requirements**

Taxpayers should file form FTB 4197 with the FTB to report tax expenditure items as part of the FTB's annual reporting requirements under R&TC Section 41. "Tax expenditure" means a credit, deduction, exclusion, exemption, or any other tax benefit provided for by the state. The FTB uses information from form FTB 4197 for reports required by the California Legislature. Taxpayers that have a reporting requirement for any of the following should file form FTB 4197:

For taxable years beginning before January 1, 2027, qualified taxpayers who benefited from the exclusion from gross income for any amount received in a settlement from Southern California Edison for claims relating to the 2017 Thomas Fire or the 2018 Woolsey Fire.

- For taxable years beginning on January 1, 2022, and before January 1, 2027, taxpayers who benefited from the exclusion of gross income for any amount received as a rebate, voucher, or other financial incentive issued by a public water system, as defined, local government, or state agency for participation in a turf replacement water conservation program.
- For taxable years beginning on or after January 1, 2021, taxpayers who benefited from the exclusion from gross income for the Paycheck Protection Program (PPP) loans forgiveness, other loan forgiveness, the Economic Injury Disaster Loan (EIDL) advance grant, restaurant revitalization grant, or shuttered venue operator grant, and related eligible expense deductions. Beginning in taxable year 2020, a taxpayer operating a commercial cannabis activity that is licensed under California Medicinal and Adult-Use Cannabis
- Regulation and Safety Act.

For more information, get form FTB 4197.

# Other Important Information

Expanded Definition of Qualified Higher Education Expenses – For taxable years beginning on or after January 1, 2021, California law conforms to the expanded definition of qualified higher education expenses associated with participation in a registered apprenticeship program and payment on the principal or interest of a qualified education loan under the federal Further Consolidated Appropriations Act, 2020.

California Microbusiness COVID-19 Relief Grant - For taxable years beginning on or after January 1, 2020, and before January 1, 2023, California law allows an exclusion from gross income for grant allocations received by a taxpayer pursuant to the California Microbusiness COVID-19 Relief Program that is administered by the Office of Small Business Advocate (CalOSBA). For more information, see R&TC Section 17158.1 and Schedule CA (540NR) instructions.

Shuttered Venue Operator Grant - For taxable years beginning on or after January 1, 2019, California law allows an exclusion from gross income for amounts awarded as a shuttered venue operator grant under the CAA, 2021. The CAA, 2021, allows deductions for eligible expenses paid for with grant amounts. California law conforms to this federal provision, with modifications. For California purposes, these deductions do not apply to an ineligible entity. 'Ineligible entity" means a taxpaver that is either a publicly-traded company or does not meet the 25% reduction from gross receipts requirements under Section 311 of Division N of the CAA, 2021. For more information, see R&TC Section 17158.3 and Schedule CA (540NR) instructions.

California Venues Grant - For taxable years beginning on or after September 1, 2020, and before January 1, 2030, California law allows an exclusion from gross income for grant allocations received by a taxpayer pursuant to the California Venues Grant Program that is administered by CalOSBA. For more information, see R&TC Section 17158 and Schedule CA (540NR) instructions.

Small Business COVID-19 Relief Grant Program – For taxable years beginning on or after January 1, 2020, and before January 1, 2030, California law allows an exclusion from gross income for grant allocations received by a taxpayer pursuant to the COVID-19 Relief Grant under Executive Order No. E 20/21-182 and the California Small Business COVID-19 Relief Grant Program established by Section 12100.83 of the Government Code. For more information, see Schedule CA (540NR) instructions.

Income Exclusion for Rent Forgiveness - For taxable years beginning on or after January 1, 2020, and before January 1, 2025, gross income shall not include a tenant's rent liability that is forgiven by a landlord or rent forgiveness provided through funds grantees received as a direct allocation from the Secretary of the Treasury based on the CAA, 2021. For more information, see Schedule CA (540NR) instructions.

Paycheck Protection Program (PPP) Loans Forgiveness – For taxable years beginning on or after January 1, 2019, California law allows an exclusion from gross income for covered loan amounts forgiven under the federal CARES Act, Paycheck Protection Program and Health Care Enhancement Act, Paycheck Protection Program Flexibility Act of 2020, the CAA, 2021, or the PPP Extension Act of 2021.

Also, the ARPA expands PPP eligibility to include "additional covered nonprofit entities" which includes certain Code 501(c) nonprofit organizations and Internetonly news publishers and Internet-only periodical publishers. California law does not conform to this expansion of PPP eligibility.

The CAA, 2021, allows deductions for eligible expenses paid for with covered loan amounts. California law conforms to this federal provision, with modifications. For California purposes, these deductions do not apply to an ineligible entity. "Ineligible entity" means a taxpayer that is either a publicly-traded company or does not meet the 25% reduction from gross receipts requirements under Section 311 of Division N of the CAA, 2021.

For more information, see Schedule CA (540NR) instructions or R&TC Section 17131.8 or go to ftb.ca.gov and search for AB 80.

Advance Grant Amount - For taxable years beginning on or after January 1, 2019, California law conforms to the federal law regarding the treatment for an emergency EIDL grant under the CARES Act or a targeted EIDL advance under the CAA, 2021.

Other Loan Forgiveness – For taxable years beginning on or after January 1, 2019, California law allows an exclusion from gross income for borrowers of forgiveness of indebtedness described in Section 1109(d)(2)(D) of the CARES Act as stated by section 278, Division N of the CAA, 2021. The CAA, 2021, allows deductions for eligible expenses paid for with covered loan amounts. California law conforms to this federal provision, with modifications. For California purposes, these deductions generally do not apply to an ineligible entity. "Ineligible entity" means a taxpayer that is either a publicly-traded company or does not meet the 25% reduction from gross receipts requirements under Section 311 of the CAA, 2021. For more information, see Schedule CA (540NR) instructions or go to ftb.ca.gov and search for AB 80

Gross Income Exclusion for Bruce's Beach – Effective September 30, 2021, California law allows an exclusion from gross income for the first time sale in the taxable year in which the land within Manhattan State Beach, known as "Peck's Manhattan Beach Tract Block 5" and commonly referred to as "Bruce's Beach" is sold, transferred, or encumbered. A recipient's gross income does not include the following:

- Any sale, transfer, or encumbrance of Bruce's Beach;
- Any gain, income, or proceeds received that is directly derived from the sale, transfer, or encumbrance of Bruce's Beach.

For more information, get Schedule D (540NR), California Capital Gain or Loss

Moving Expense Deduction - For taxable years beginning on or after January 1, 2021, taxpayers should file California form FTB 3913, Moving Expense Deduction, to claim moving expense deductions. Attach the completed form FTB 3913 to Form 540NR. For more information, see Schedule CA (540NR) instructions and get form FTB 3913.

Elective Tax for Pass-Through Entities (PTE) and Credit for Owners - For taxable years beginning on or after January 1, 2021, and before January 1, 2026, California law allows an entity taxed as a partnership or an "S" corporation to annually elect to pay an elective tax at a rate of 9.3% based on its qualified net income. The election shall be made on an original, timely filed return and is irrevocable for the taxable year.

The law allows a credit against the personal income tax to a taxpayer, other than a partnership, that is a partner, shareholder, or member of a qualified entity that elects to pay the elective tax, in an amount equal to 9.3% of the partner's, shareholder's, or member's pro rata share or distributive share and guaranteed payments of qualified net income subject to the election made by the qualified entity. A disregarded business entity and its partners or members cannot claim the credit, except for a disregarded single member limited liability company (SMLLC) that is owned by an individual, fiduciary, estate, or trust subject to personal income tax. For more information, go to ftb.ca.gov and search for pte elective tax and get the following new PTE elective tax forms and instructions

- Form FTB 3893, Pass-Through Entity Elective Tax Payment Voucher
- Form FTB 3804, Pass-Through Entity Elective Tax Calculation Form FTB 3804-CR, Pass-Through Entity Elective Tax Credit

Dependent Exemption Credit with No ID - For taxable years beginning on or after January 1, 2018, taxpayers claiming a dependent exemption credit for a dependent who is ineligible for a Social Security Number (SSN) and a federal Individual Taxpayer Identification Number (ITIN) may provide alternative information to the FTB to identify the dependent. To claim the dependent exemption credit, taxpayers complete form FTB 3568, Alternative Identifying Information for the Dependent Exemption Credit, attach the form and required documentation to their tax return, and write "no id" in the SSN field of line 10, Dependents, on Form 540NR. For each dependent being claimed that does not have an SSN and an ITIN, a form FTB 3568 must be provided along with supporting documentation.

Taxpayers may amend their tax return beginning with taxable year 2018 to claim the dependent exemption credit. For more information on how to amend your tax returns, see "Instructions for Filing a 2022 Amended Return".

Expansion for Credits Eligibility - For taxable years beginning on or after January 1, 2020, California expanded EITC and YCTC eligibility to allow either the federal ITIN or the SSN to be used by all eligible individuals, their spouses, and qualifying children. If an ITIN is used, eligible individuals should provide identifying documents upon request of the FTB. Any valid SSN can be used, not only those that are valid for work. Additionally, upon receiving a valid SSN, the individual should notify the FTB in the time and manner prescribed by the FTB. The YCTC is available if the eligible individual or spouse has a qualifying child younger than six years old. For more information, go to ftb.ca.gov and search for eitc, or get form FTB 3514.

Worker Status: Employees and Independent Contractors - Some individuals may be classified as independent contractors for federal purposes and employees for California purposes, which may also cause changes in how their income and deductions are classified. Proposition 22 was operative as of December 16, 2020, and may affect a taxpayer's worker classification. For more information, see Schedule CA (540NR) instructions.

Minimum Essential Coverage Individual Mandate – For taxable years beginning on or after January 1, 2020, California law requires residents and their dependents to obtain and maintain minimum essential coverage (MEC), also referred to as qualifying health care coverage. Individuals who fail to maintain qualifying health care coverage for any month during the taxable year will be subject to a penalty unless they qualify for an exemption. For more information, see specific line instructions for Form 540NR, line 91, or get the following health care forms, instructions, and publications:

- Form FTB 3853, Health Coverage Exemptions and Individual Shared Responsibility Penalty
  Form FTB 3895, California Health Insurance Marketplace Statement
- FTB Pub. 3895B, California Instructions for Filing Federal Forms 1094-B and 1095-B
- FTB Pub. 3895C, California Instructions for Filing Federal Forms 1094-C and 1095-C

Rental Real Estate Activities - For taxable years beginning on or after January 1, 2020, the dollar limitation for the offset for rental real estate activities shall not apply to the low income housing credit program. For more information, see R&TC Section 17561(d)(1). Get form FTB 3801-CR, Passive Activity Credit Limitations, for more information.

Taxpayers Conducting Commercial Cannabis Activity – Beginning in taxable year 2020, California allows individuals and other taxpayers operating under the personal income tax law to claim credits and deductions of business expenses paid or incurred during the taxable year in conducting commercial cannabis activity. Sole proprietors are those that conduct a commercial cannabis activity that is licensed under California Medicinal and Adult-Use Cannabis Regulation and Safety Act. For more information, see Schedule CA (540NR) instructions

Excess Business Loss Limitation - The CARES Act made amendments to IRC Section 461(I) by eliminating the excess business loss limitation of noncorporate taxpayers for taxable year 2020 and retroactively removing the limitation for taxable years 2018 and 2019. California law does **not** conform to those amendments. Also, California law does not conform to the federal changes in the ARPA and the Inflation Reduction Act of 2022 that extend the limitation on excess business losses of noncorporate taxpayers for taxable years beginning after December 31, 2020 and ending before January 1, 2029. Complete form FTB 3461, California Limitation on Business Losses, if you are a noncorporate taxpaver and your net losses from all of your trades or businesses are more than \$270,000 (\$540,000 for married taxpayers filing a joint return). For more information, get form FTB 3461 and see Schedule CA (540NR) instructions.

Loophole Closure and Small Business and Working Families Tax Relief Act of 2019 – The federal Tax Cuts and Jobs Act (TCJA) signed into law on December 22, 2017, made changes to the IRC. California R&TC does not conform to all of the changes. In general, for taxable years beginning on or after January 1, 2019, California law conforms to the following TCJA provisions:

- California Achieving a Better Life Experience (ABLE) Program
- Student loan discharged on account of death or disability
- Federal Deposit Insurance Corporation (FDIC) Premiums
- Excess employee compensation
- Excess business loss

Like-Kind Exchanges – The TCJA amended IRC Section 1031 limiting the nonrecognition of gain or loss on like-kind exchanges to real property held for productive use or investment. California law conforms to this change under the TCJA for exchanges initiated after January 10, 2019. However, for California purposes, with regard to individuals, this limitation only applies to:

- A taxpayer who is a head of household, a surviving spouse, or spouse filing a joint return with adjusted gross income (AGI) of \$500,000 or more for the taxable year in which the exchange begins.
- Any other taxpayer filing an individual return with AGI of \$250,000 or more for the taxable year in which the exchange begins.

Get Schedule D-1, Sales of Business Property, for more information.

California requires taxpayers who exchange property located in California for like-kind property located outside of California under IRC Section 1031, to file an annual information return with the FTB. For more information, get form FTB 3840, California Like-Kind Exchanges, or go to ftb.ca.gov and search for like kind.

Young Child Tax Credit - For taxable years beginning on or after January 1, 2019, the refundable YCTC is available to taxpayers who also qualify for the California EITC and who have at least one qualifying child who is younger than six years old as of the last day of the taxable year. For taxable year 2022, the maximum amount of credit allowable for a qualified taxpayer is \$1,083. The credit amount phases out as earned income exceeds the threshold amount of \$25,000, and completely phases out at \$30,000. For more information, see specific line instructions for Form 540NR, line 86, and get form FTB 3514, or go to ftb.ca.gov and search for yctc.

Net Operating Loss Carrybacks - For taxable years beginning on or after January 1, 2019, net operating loss carrybacks are not allowed.

Alimony - California law does not conform to changes made by the TCJA to federal law regarding alimony and separate maintenance payments that are not deductible by the payor spouse, and are not includable in the income of the receiving spouse, if made under any divorce or separation agreement executed after December 31, 2018, or executed on or before December 31, 2018, and modified after that date (if the modification expressly provides that the amendments apply). See Schedule CA (540NR) specific line instructions for more information.

Small Business Accounting/Percentage of Completion Method – For taxable years beginning on or after January 1, 2019, California law generally conforms to the TCJA's definition of small businesses as taxpayers whose average annual gross receipts over three years do not exceed \$25 million. These small businesses are exempt from the requirement of using the Percentage of Completion Method of accounting for any construction contract if the contract is estimated to be completed within two years from the date the contract was entered into. A taxpayer may elect to apply the provision regarding accounting for long term contracts to contracts entered into on or after January 1, 2018.

Student Loan Discharged Due to Closure of a For-Profit School - California law allows an income exclusion for an eligible individual who is granted a discharge of any student loan under specified conditions. This income exclusion has now been expanded to include a discharge of student loans occurring on or after January 1, 2019, and before January 1, 2024, for individuals who attended a Brightwood College school or a location of The Art Institute of California. Additional information can be found in the instructions for Schedule CA (540NR).

Charitable Contribution and Business Expense Deductions Disallowance -For taxable years beginning on or after January 1, 2014, California law disallows a charitable contribution deduction to an educational organization that is a postsecondary institution or to the Key Worldwide Foundation, and a deduction for a business expense related to a payment to the Edge College and Career Network, LLC, to a taxpayer who meets specific conditions, including that they are named in any of several specified criminal complaints. For taxable years beginning on or after 2014, file an amended Form 540NR and Schedule X, California Explanation of Amended Return Changes, to report the correct amount of charitable contribution and business expense deductions, as applicable. Additional information can be found in the instructions for Schedule CA (540NR).

Real Estate Withholding Statement - Effective January 1, 2020, the real estate withholding forms and instructions have been consolidated into one new Form 593, Real Estate Withholding Statement. For more information, get Form 593.

California Earned Income Tax Credit - For taxable years beginning on or after January 1, 2018, the age limit for an eligible individual without a qualifying child is revised to 18 years or older. For more information, go to fib.ca.gov and search for eitc or get form FTB 3514.

Native American Earned Income Exemption – For taxable years beginning on or after January 1, 2018, federally recognized tribal members living in California Indian country who earn income from any federally recognized California Indian country are exempt from California taxation. This exemption applies only to earned income. Enrolled tribal members who receive per capita income must reside in their affiliated tribe's Indian country to qualify for tax exempt status Additional information can be found in the instructions for Schedule CA (540NR) and form FTB 3504, Enrolled Tribal Member Certification.

Global Intangible Low-Taxed Income (GILTI) Under IRC Section 951A - Under federal law, if you are a U.S. shareholder of a controlled foreign corporation, you must include your GILTI in your income. California law does not conform. For more information, see Schedule CA (540NR) instructions

Wrongful Incarceration Exclusion - California law conforms to federal law excluding from gross income certain amounts received by wrongfully incarcerated individuals for taxable years beginning before, on, or after January 1, 2018.

Schedule X, California Explanation of Amended Return Changes – For taxable years beginning on or after January 1, 2017, use Schedule X to determine any additional amount you owe or refund due to you, and to provide reason(s) for amending your previously filed income tax return. For additional information, see "Instructions for Filing a 2022 Amended Return".

Improper Withholding on Severance Paid to Veterans – The federal Combat-Injured Veterans Tax Fairness Act of 2016 gives veterans who retired from the Armed Forces for medical reasons additional time to claim a refund if they had taxes improperly withheld from their severance pay. If you filed an amended return with the IRS on this issue, you have two years to file your amended California return.

California Achieving a Better Life Experience (ABLE) Program - For taxable years beginning on or after January 1, 2016, the California Qualified ABLE Program was established and California law generally conforms to the federal income tax treatment of ABLE accounts. This program was established to help blind or disabled U.S. residents save money in a tax-favored ABLE account to

maintain health, independence, and quality of life. Additional information can be found in the instructions of form FTB 3805P, Additional Taxes on Qualified Plans (Including IRAs) and Other Tax-Favored Accounts.

Electronic Funds Withdrawal (EFW) - Make extension or estimated tax payments using tax preparation software. Check with your software provider to determine if they support EFW for extension or estimated tax payments.

Payments and Credits Applied to Use Tax – For taxable years beginning on or after January 1, 2015, if a taxpayer includes use tax on their personal income tax return, payments and credits will be applied to use tax first, then towards income tax, interest, and penalties. Additional information can be found in the instructions for Form 540, California Resident Income Tax Return.

Dependent Social Security Number - Taxpayers claiming an exemption credit must write each dependent's SSN in the spaces provided within line 10 for Form 540NR. If you are claiming an exemption credit for a dependent who is ineligible for an SSN and a federal ITIN, you may complete and provide form FTB 3568 with required documentation attached to the tax return and write "no id" in the SSN field of line 10. For more information, see specific line instructions for Form 540NR, line 10, and get form FTB 3568.

Financial Incentive for Seismic Improvement – Taxpayers can exclude from gross income any amount received as loan forgiveness, grant, credit, rebate, voucher, or other financial incentive issued by the California Residential Mitigation Program or the California Earthquake Authority to assist a residential property owner or occupant with expenses paid, or obligations incurred, for earthquake loss mitigation. Additional information can be found in the instructions for Schedule CA (540NR).

Disaster Losses - For taxable years beginning on or after January 1, 2014, and before January 1, 2024, taxpayers may deduct a disaster loss for any loss sustained in any city, county, or city and county in California that is proclaimed by the Governor to be in a state of emergency. For these Governor-only declared disasters, subsequent state legislation is not required to activate the disaster loss provisions. Additional information can be found in the instructions for form FTB 3805V.

Penalty Assessed by Professional Sports League – An owner of all or part of a professional sports franchise will not be allowed a deduction for the amount of any ne or penalty paid or incurred, that was assessed or imposed by the professional sports league that includes that franchise. Additional information can be found in the instructions for Schedule CA (540NR).

Mandatory Electronic Payments - You are required to remit all your payments electronically once you make an estimated tax or extension payment exceeding \$20,000 or you file an original tax return with a total tax liability over \$80,000. Once you meet this threshold, all subsequent payments regardless of amount, tax type, or taxable year must be remitted electronically. The first payment that would trigger the mandatory e-pay requirement does not have to be made electronically. Individuals who do not send the payment electronically may be subject to a 1% noncompliance penalty.

You can request a waiver from mandatory e-pay if one or more of the following is true:

- You have not made an estimated tax or extension payment in excess of
- \$20,000 during the current or previous taxable year.
  Your total tax liability reported for the previous taxable year did not exceed
- The amount you paid is not representative of your total tax liability.

For more information or to obtain the waiver form, go to ftb.ca.gov/e-pay. Electronic payments can be made using Web Pay on the FTB's website, EFW as part of the e-file tax return, or your credit card.

**Estimated Tax Payments** – Taxpayers are required to pay 30% of the required annual payment for the 1st required installment, 40% of the required annual payment for the 2nd required installment, no installment is due for the 3rd required installment, and 30% of the required annual payment for the 4th required installment.

Taxpayers with a tax liability less than \$500 (\$250 for married/RDP filing separately) do not need to make estimated tax payments.

Backup Withholding – With certain limited exceptions, payers that are required to withhold and remit backup withholding to the IRS are also required to withhold and remit to the FTB on income sourced to California. If the payee has backup withholding, the payee must contact the FTB to provide a valid taxpayer identification number, before filing the tax return. Failure to provide a valid taxpaver identification number may result in a denial of the backup withholding credit. For more information, go to ftb.ca.gov and search for backup withholding.

Registered Domestic Partners (RDP) - Under California law, RDPs must file their California income tax return using either the married/RDP filing jointly or married/RDP filing separately filing status. RDPs have the same legal benefits, protections, and responsibilities as married couples unless otherwise specified.

If you entered into a same sex legal union in another state, other than a marriage, and that union has been determined to be substantially equivalent to a California registered domestic partnership, you are required to file a California income tax return using either the married/RDP filing jointly or married/RDP filing separately filing status.

For purposes of California income tax, references to a spouse, husband, or wife also refer to a California RDP, unless otherwise specified. When we use the initials RDP, they refer to both a California registered domestic "partner" and a California registered domestic "partnership," as applicable. For more information on RDPs, get FTB Pub. 737.

**Direct Deposit Refund** – You can request a direct deposit refund on your tax return whether you e-file or file a paper tax return. Be sure to fill in the routing and account numbers carefully and double-check the numbers for accuracy to avoid it being rejected by your bank.

**Direct Deposit for ScholarShare 529 College Savings Plans** – If you have a ScholarShare 529 College Savings Plan account maintained by the ScholarShare Investment Board, you may have your refund directly deposited to your ScholarShare account. Go to **scholarshare529.com** for instructions.

**Group Nonresident Returns (also known as Composite Returns)** – For taxable years beginning on or after January 1, 2009:

- · Group nonresident returns may include less than two nonresident individuals.
- Nonresident individuals with more than \$1,000,000 of California taxable income are eligible to be included in group nonresident returns. An additional 1% tax will be assessed on their entire California taxable income if they elect to be part of the group return.

See FTB Pub. 1067, Guidelines for Filing a Group Form 540NR, for more information.

California Disclosure Obligations – If the individual was involved in a reportable transaction, including a listed transaction, the individual may have a disclosure requirement. Attach federal Form 8886, Reportable Transaction Disclosure Statement, to the back of the California tax return along with any other supporting schedules. If this is the first time the reportable transaction is disclosed on the tax return, send a duplicate copy of the federal Form 8886 to the address below. The FTB may impose penalties if the individual fails to file federal Form 8886 or fails to provide any other required information. A material advisor is required to provide a reportable transaction number to all taxpayers and material advisors for whom the material advisor acts as a material advisor.

TAX SHELTER FILING ABS 389 MS F340 FRANCHISE TAX BOARD PO BOX 1673 SACRAMENTO CA 95812-9900

For more information, go to ftb.ca.gov and search for disclosure obligation.

# **How Nonresidents and Part-Year Residents Are Taxed**

# **General Information**

Nonresidents of California who received California sourced income in 2022, or moved into or out of California in 2022, file Form 540NR. California taxes all income received while you resided in California and the income you received from California sources while a nonresident.

If you file Form 540NR, use Schedule CA (540NR) column A through column D to compute your total adjusted gross income as if you were a resident of California for the entire year. Use column E to compute all items of total adjusted gross income you received while a resident of California and those you received from California sources while a nonresident. You determine your California tax by multiplying your California taxable income by an effective tax rate. The effective tax rate is the tax on total taxable income, taken from the tax table, divided by total taxable income. You may also qualify for California tax credits, which reduces the amount of California tax you owe.

If you were a resident of California for all of 2022, get a California Resident Personal Income Tax Booklet and file Form 540 or Form 540 2EZ.

For more information on the taxation of nonresidents and part-year residents, get FTB Pub. 1100, Taxation of Nonresidents and Individuals Who Change Residency. Go to **ftb.ca.gov/forms** or see "Where To Get Income Tax Forms and Publications."

# Pension Income of Retirees Who Move to Another State

Nonresidents of California Receiving a California Pension
California does not impose tax on retirement income attributable to services

performed in California received by a nonresident after December 31, 1995.

# California Residents Receiving an Out-of-State Pension

In general, California residents are taxed on all income including income from sources outside California. Therefore, a pension attributable to services performed outside California but received after you become a California resident is taxable.

For more information about pensions, go to ftb.ca.gov/forms and get FTB Pub. 1005, Pension and Annuity Guidelines.

# Temporary and Transitory Absences from California

If you are domiciled in California and you worked outside of California for an uninterrupted period of at least 546 consecutive days under an employment contract, you are considered a nonresident. This provision also applies to the spouse/RDP who accompanies the employed individual during those 546 consecutive days. However, you will not qualify under this provision if you are present in California for a total of more than 45 days during any taxable year covered by the contract, or if you have income from stocks, bonds, notes, or other intangible property in excess of \$200,000 for any taxable year covered by the contract. For more information, go to **ftb.ca.gov/forms** and get FTB Pub. 1031.

# **Group Nonresident Return**

Nonresident parners, nonresident members, and nonresident shareholders of a parnership, limited liability company, or S corporation that does business in California or has income from California sources may elect to file a group nonresident return on Form 540NR. For more information, go to **ftb.ca.gov/forms** and get FTB Pub. 1067, Guidelines for Filling a Group Form 540NR. This publication includes form FTB 1067A, Nonresident Group Return Schedule, which must be attached to the group Form 540NR.

Nonresident Alien – For taxable years beginning on or after January 1, 2021, and before January 1, 2026, a nonresident group return can be filed on behalf of electing nonresident aliens receiving California source income from a taxpayer. A nonresident alien, who is not eligible for or has not been issued a federal SSN or ITIN, could be included in the group return or file an individual return without obtaining an SSN or ITIN. For more information, go to ftb.ca.gov/forms and get FTB Pub. 1067.

# Military Servicemembers

Active duty military servicemembers go to **ftb.ca.gov/forms** and get FTB Pub. 1032.

Servicemembers domiciled outside of California, and their spouses/RDPs, exclude the member's military compensation from gross income when computing the tax rate on nonmilitary income. Requirements for military servicemembers domiciled in California remain unchanged. Military servicemembers domiciled in California must include their military pay in total income. In addition, they must include their military pay in California source income when stationed in California. However, military pay is not California source income when a servicemember is permanently stationed outside of California. Beginning 2009, the federal Military Spouses Residency Relief Act may affect the California income tax filing requirements for spouses of military personnel.

# 2022 Instructions for Form 540NR

# California Nonresident or Part-Year Resident Income Tax Return

References in these instructions are to the Internal Revenue Code (IRC) as of January 1, 2015, and the California Revenue and Taxation Code (R&TC).

# **Before You Begin**

Complete your federal income tax return (Form 1040, U.S. Individual Income Tax Return; Form 1040-SR, U.S. Tax Return for Seniors; or Form 1040-NR, U.S. Nonresident Alien Income Tax Return) before you begin your Form 540NR, California Nonresident or Part-Year Resident Income Tax Return. Use information from your federal income tax return to complete your Form 540NR. Complete and mail Form 540NR by April 18, 2023. If unable to mail your return by this date, see "Important Dates" at the beginning of this booklet. Also, see "Interest and Penalties" section for information regarding a one-time timeliness penalty abatement.

To get forms and publications referred to in these instructions, go to ftb.ca.gov/forms or see "Where To Get Income Tax Forms and Publications."



You may qualify for the federal earned income tax credit. See "\$\$\$ for You" at the beginning of this booklet for more information.

Note: The lines on Form 540NR are numbered with gaps in the line number sequence. For example, lines 20 through 30 do not appear on Form 540NR, so the line number that follows line 19 on Form 540NR is line 31.

Caution: Form 540NR has five sides. When filing Form 540NR, you must send all five sides to the Franchise Tax Board (FTB).

If you need to amend your Form 540NR, complete an amended Form 540NR and check the box at the top of Form 540NR indicating AMENDED return. Attach Schedule X, California Explanation of Amended Return Changes, to the amended Form 540NR. For specific instructions. see "Instructions for Filing a 2022 Amended Return".

# Filling in Your Return

- Use black or blue ink on the tax return you send to the FTB.
- Enter your Social Security Number(s) or Individual Taxpayer Identification Number(s) at the top of Form 540NR, Side 1.
- Print numbers and CAPITAL LETTERS in the space provided. Be sure to line up dollar amounts.
- If you do not have an entry for a line, leave it blank unless the instructions for a line specifically tell you to enter zero. Do not enter a dash or the word "NONE."

# Name(s) and Address

Print your first name, middle initial, last name, and street address in the spaces provided at the top of Form 540NR.

Use the Suffix field for generational name suffixes such as "SR", "JR", "III", "IV". Do not enter academic, professional, or honorary suffixes.

# **Additional Information**

Use the Additional Information field for "In-Care-of" name and other supplemental address information only.

If you have a foreign address, follow the country's practice for entering the city, county, province, state, country, and postal code, as applicable, in the appropriate boxes. Do not abbreviate the country name.

#### Principal Business Activity (PBA) Code

For federal Schedule C (Form 1040), Profit or Loss From Business (Sole Proprietorship) business filers, enter the numeric PBA code from federal Schedule C (Form 1040), line B.

# Date of Birth (DOB)

Enter your DOBs (mm/dd/yyyy) in the spaces provided. If your filing status is married/RDP filing jointly or married/RDP filing separately, enter the DOBs in the same order as the names.

If you or your spouse/RDP filed your 2021 tax return under a different last name, write the last name only from the 2021 tax return.

# **Social Security Number (SSN) or Individual** Taxpayer Identification Number (ITIN)

Enter your SSN in the spaces provided. If you file a joint tax return, enter the SSNs in the same order as the names.

If you do not have an SSN because you are a nonresident or a resident alien for federal tax purposes, and the Internal Revenue Service (IRS) issued you an ITIN, enter the ITIN in the space provided for the SSN.

An ITIN is a tax processing number issued by the IRS to foreign nationals and others who have a federal tax filing requirement and do not qualify for an SSN. It is a nine-digit number that always starts with the number 9.

# Filing Status

# Line 1 through Line 5 - Filing Status

Check only one box for line 1 through line 5. Enter the required additional information if you checked the box on line 3 or line 5. For filing status requirements, see page 3.

Usually, your California filing status must be the same as the filing status you used on your federal income tax return.

Exception for Married Taxpayers Who File a Joint Federal Income Tax Return - You may file separate California returns if either spouse was either of the following:

An active member of the United States Armed Forces or any auxiliary military branch during 2022.

A nonresident for the entire year and had no income from California sources during 2022.

Caution - Community Property States: If either spouse earned California source income while domiciled in a community property state, the community income will be split equally between the spouses. Both spouses will have California source income and they will **not** qualify for the nonresident spouse exception. For more information, get FTB Pub. 1031, Guidelines for Determining Resident

If you had no federal filing requirement, use the same filing status for California you would have used to file a federal income tax return.

Registered domestic partners (RDPs) who file single for federal **must** file married/RDP filing jointly or married/RDP filing separately for California. If you are an RDP and file head of household for federal purposes, you may file head of household for California purposes only if you meet the requirements to be considered unmarried or considered not in a domestic partnership.

**Nonresident Alien** – A joint tax return may be filed if, in the case of a nonresident alien married to a United States citizen or resident, both spouses/RDPs elect to treat the nonresident alien spouse/RDP as a resident for tax purposes.

If You Filed Federal Form 1040-NR, you do not qualify to use the head of household or married/RDP filing jointly filing statuses. Instead, use single, married/RDP filing separately, or qualifying surviving spouse/RDP filing status, whichever applies to you.

If You File as Head of Household, do not claim yourself or a nonrelative as the qualifying individual for head of household filing status. Get FTB Pub. 1540. Tax Information for Head of Household Filing Status. for more information. See "Where To Get Income Tax Forms and Publications."

# **Exemptions**

# Line 6 - Can be Claimed as a Dependent

Check the box on line 6 if someone else can claim you or your spouse/RDP as a dependent on their tax return, even if they chose not to. Instructions: Form 540NR e-file at ftb.ca.gov

#### **Line 7 – Personal Exemptions**

Did you check the box on line 6?

No Follow the instructions on Form 540NR, line 7.

**Yes** Ignore the instructions on Form 540NR, line 7. Instead, enter in the box on line 7 as shown below for your filing status:

- Single or married/RDP filing separately, enter -0-.
- Head of household, enter -0-.
- Married/RDP filing jointly and both you and your spouse/RDP can be claimed as dependents, enter -0-.
- Married/RDP filing jointly and only one spouse/RDP can be claimed as a dependent, enter 1.

Do not claim this credit if someone else can claim you as a dependent on their tax return.

#### Line 8 – Blind Exemptions

The first year you claim this exemption credit, attach a doctor's statement to the back of Form 540NR indicating you or your spouse/RDP are visually impaired. If you e-file, attach any requested forms, schedules and documents according to your software's instructions. Visually impaired means not capable of seeing better than 20/200 while wearing glasses or contact lenses, or if your field of vision is not more than 20 degrees.

Do not claim this credit if someone else can claim you as a dependent on their tax return.

#### Line 9 – Senior Exemptions

If you were 65 years of age or older by December 31, 2022\*, you should claim an additional exemption credit on line 9. If you are married/or an RDP, each spouse/RDP 65 years of age or older should claim an additional credit. You may contribute all or part of this credit to the California Seniors Special Fund. See "Voluntary Contribution Fund Descriptions" for more information.

\*If your 65th birthday is on January 1, 2023, you are considered to be age 65 on December 31, 2022.

Do not claim this credit if someone else can claim you as a dependent on their tax return.

#### Line 10 – Dependent Exemptions

To claim an exemption credit for each of your dependents, you must write each dependent's first and last name. SSN or ITIN, and relationship to you in the space provided. If you are claiming more than three dependents, attach a statement with the required dependent information to your tax return. The persons you list as dependents must be the same persons you listed as dependents on your federal income tax return. If you filed form FTB 3568, Alternative Identifying Information for the Dependent Exemption Credit, to qualify to claim your dependents for California purposes, the dependents you claim on your California income tax return may not match those claimed on your federal income tax return. Count the number of dependents listed and enter the total in the box on line 10. Multiply the number you entered by the pre-printed dollar amount and enter the result.

For taxable years beginning on or after January 1, 2018, taxpayers claiming a dependent exemption credit for a dependent who is ineligible for an SSN and a federal ITIN may provide alternative information to the FTB to identify the dependent.

To claim the dependent exemption credit, taxpayers complete form FTB 3568, attach the form and required documentation to their tax return, and write "no id" in the SSN field of line 10, Dependents, on Form 540NR. For each dependent being claimed that does not have an SSN and an ITIN, a form FTB 3568 must be provided along with supporting documentation. If you e-file, attach any requested forms, schedules and documents according to your software's instructions.

Taxpayers may amend their tax returns beginning with taxable year 2018 to claim the dependent exemption credit. These taxpayers should complete an amended Form 540NR, write "no id" in the SSN field on the Dependents line, and attach Schedule X. To complete Schedule X, check box m for "Other" on Part II, line 1, and write the explanation

"Claim dependent exemption credit with no id and form FTB 3568 is attached" on Part II, line 2. Make sure to attach form FTB 3568 and the required supporting documents in addition to the amended tax return and Schedule X. If taxpayers do not claim the dependent exemption credit on their original 2022 tax return, they may amend their 2022 tax return following the same procedures used to amend their previous year amended tax returns beginning with taxable year 2018. For more information, get FTB Notice 2021-01.

If your dependent child was born and died in 2022 and you do not have an SSN or an ITIN for the child, write "Died" in the space provided for the SSN and include a copy of the child's birth certificate, death certificate, or hospital records. The document must show the child was born alive. If you e-file, attach any requested forms, schedules and documents according to your software's instructions.

#### Line 11 – Exemption Amount

Add line 7 through line 10 and enter the total dollar amount of all exemptions for personal, blind, senior, and dependent.

# Total Taxable income

Refer to your completed federal income tax return to complete this section.

# Line 12 - California Wages

Enter the total amount of your California wages from your federal Form(s) W-2, Wage and Tax Statement. This amount appears on Form W-2, box 16.

# Line 13 – Federal Adjusted Gross Income (AGI) from federal Form 1040, 1040-SR, or 1040-NR, line 11

RDPs who file a California tax return as married/RDP filing jointly and have no RDP adjustments between federal and California, combine their individual AGIs from their federal tax returns filed with the IRS. Enter the combined AGI on Form 540NR, line 13.

RDP adjustments include but are not limited to the following:

- Transfer of property between spouses/RDPs
- Capital loss
- Transactions between spouses/RDPs
- Sale of residence
- Dependent care assistance
- Investment interest
- Qualified residence interest acquisition loan & equity loan
- Expense depreciation property limits
- Individual Retirement Account
- Interest education loan
- Rental real estate passive loss
- Rollover of publicly traded securities gain into specialized small business investment companies

RDPs filing as married/RDP filing separately, former RDPs filing single, and RDPs with RDP adjustments will use the California RDP Adjustments Worksheet in FTB Pub. 737, Tax Information for Registered Domestic Partners, or complete a federal pro forma Form 1040 or 1040-SR. Transfer the amount from the California RDP Adjustments Worksheet, line 27, column D, or federal pro forma Form 1040 or 1040-SR, line 11, to Form 540NR, line 13.

# Line 14 – California Adjustments — Subtractions (from Schedule CA (540NR), Part II, line 27, column B)

If there are differences between your federal and California income, i.e social security, complete Schedule CA (540NR). Follow the instructions for Schedule CA (540NR). Enter the amount from Schedule CA (540NR), Part II, line 27, column B on Form 540NR, line 14.

If the amount on Schedule CA (540NR), Part II, line 27, column B is a negative number, do not transfer it to Form 540NR, line 14 as a negative number. Instead, transfer the number as a positive number to Form 540NR, line 16.

#### Line 15 – Subtotal

Subtract the amount on line 14 from the amount on line 13. Enter the result on line 15. If the amount on line 13 is less than zero, combine the amounts on line 13 and line 14 and enter the amount in parentheses. For example: "(12,325)."

# Line 16 – California Adjustments — Additions (from Schedule CA (540NR), Part II, line 27, column C)

If there are differences between your federal and California deductions. complete Schedule CA (540NR). Follow the instructions for Schedule CA (540NR). Enter the amount from Schedule CA (540NR), Part II, line 27, column C on Form 540NR, line 16.

If the amount on Schedule CA (540NR), Part II, line 27, column C is a negative number, do not transfer it to Form 540NR, line 16 as a negative number. Instead, transfer the number as a positive number to Form 540NR, line 14.

# Line 17 – Adjusted Gross Income From All Sources

Combine line 15 and line 16. This amount should match the amount on Schedule CA (540NR), Part II, line 27, column D.

# Line 18 – California Itemized Deductions or California Standard Deduction

Decide whether to itemize your deductions, such as charitable contributions, medical expenses, etc., or take the standard deduction. Your California income tax will be less if you take the larger of your

- Itemized deductions (total itemized deductions allowed under California law).
- Standard deduction.

On federal tax returns, individual taxpavers who claim the standard deduction are allowed an additional deduction for net disaster losses. For California, deductions for disaster losses are only allowed for those individual taxpayers who itemized their deductions.

If married/or an RDP and filing separate tax returns, you and your spouse/RDP must either both itemize your deductions (even if the itemized deductions of one spouse/RDP are less than the standard deduction) or both take the standard deduction.

Also, if someone else can claim you as a dependent, you may claim the greater of the standard deduction or your itemized deductions. To figure your standard deduction, see the California Standard Deduction Worksheet for Dependents.

Itemized Deductions - Figure your California itemized deductions by completing Schedule CA (540NR), Part III, lines 1 through 30. Enter the result on Form 540NR, line 18.

If you did not itemize deductions on your federal income tax return but will itemize deductions for your Form 540NR, first complete federal Schedule A (Form 1040), Itemized Deductions. Then check the box on Side 4, Part III of the Schedule CA (540NR), and complete Part III. Attach both the federal Schedule A (Form 1040) and California Schedule CA (540NR) to the back of your tax return.

Standard Deduction - Find your standard deduction on the California Standard Deduction Chart for Most People. If you checked the box on Form 540NR, line 6, use the California Standard Deduction Worksheet for Dependents, instead.

## California Standard Deduction Chart for Most People

Do not use this chart if your parent, or someone else, can claim you (or your spouse/RDP) as a dependent on their tax return.

Your Filing Status	Enter On Line 18
1 – Single	\$5,202
2 – Married/RDP filing jointly	
3 – Married/RDP filing separately	\$5,202
4 – Head of household	\$10,404
5 – Qualifying surviving spouse/RDP	\$10,404

The California standard deduction amounts are less than the federal standard deduction amounts.

# California Standard Deduction Worksheet for Dependents

Instructions: Form 540NR

Use this worksheet only if your parent, or someone else, can claim you (or your spouse/RDP) as a dependent on their tax return. **Use whole** dollars only.

- 1. Enter your earned income from line 2 of the "Standard Deduction Worksheet for Dependents" in the instructions for federal Form 1040 or 1040-SR... 1
- Minimum standard deduction . . . . . . . . . . . . . 2 \$1,150.00 3. Enter the **larger** of line 1 or line 2 here . . . . . . . . . 3
- 4. Enter the amount shown for your filing status:
  - Single or married/RDP filing separately.
  - Married/RDP filing jointly, head of household, or qualifying surviving spouse/RDP, enter \$10,404.

5. Standard deduction. Enter the smaller of line 3 or line 4 here and on Form 540NR, 

# Line 19 - Taxable Income

Capital Construction Fund (CCF) - If you claim a deduction on your federal Form 1040 or 1040-SR, line 15 for a contribution made to a CCF set up under the federal Merchant Marine Act of 1936, reduce the amount you would otherwise enter on line 19 by the amount of the deduction. Next to line 19, write "CCF" and the amount of the deduction. For more information, get federal Pub. 595, Capital Construction Fund for Commercial Fishermen.

# California Taxable Income

When you figure your tax, use the correct filing status and taxable income amount.

Line 31 - Tax



e-file and you won't have to do the math. Go to ftb.ca.gov and search for efile.

To figure your tax on the amount on line 19, use one or more of the following methods and check the matching box(es) on line 31, as applicable:

- Tax Table If your taxable income on line 19 is \$100,000 or less, use the tax table beginning on page 89. Use the correct filing status column in the tax table.
- **Tax Rate Schedules** If your taxable income on line 19 is over \$100,000, use the tax rate schedule for your filing status on page 88.
- FTB 3800 Generally, you use form FTB 3800, Tax Computation for Certain Children with Unearned Income, to figure the tax on a separate Form 540NR for your child who was age 18 and under or a student under age 24 on January 1, 2023, and who had more than \$2,300 of investment income. Attach form FTB 3800 to the child's Form 540NR.
- FTB 3803 If, as a parent, you elect to report your child's interest and dividend income of more than \$1,150 but less than \$11,500 on your return, complete form FTB 3803, Parents' Election to Report Child's Interest and Dividends. File a separate form FTB 3803 for each child whose income you elect to include on your Form 540NR. Add the amount of tax, if any, from each form FTB 3803, line 9, to the amount of your tax from the tax table or tax rate schedules and enter the result on Form 540NR, line 31. Attach form(s) FTB 3803 to your return.

To prevent possible delays in processing your tax return or refund, enter the correct tax amount on this line. To automatically figure your tax or to verify your tax calculation, use our online tax calculator. Go to ftb.ca.gov/tax-rates.

## Line 32 – CA Adjusted Gross Income

Complete Schedule CA (540NR), Part IV, line 1 to determine your California adjusted gross income. Follow the instructions for

Instructions: Form 540NR e-file at ftb.ca.gov

Schedule CA (540NR). Enter on Form 540NR, line 32 the amount from Schedule CA (540NR), Part IV, line 1.

#### Line 36 - CA Tax Rate

In this computation, the FTB rounds the tax rate to four digits after the decimal. If your computation is different, you may receive a notice due to the difference in rounding. Contact us at 800.852.5711 if you disagree with this notice.

# Line 38 - CA Exemption Credit Percentage

Divide the California Taxable Income (line 35) by Total Taxable Income (line 19). This percentage does not apply to the Nonrefundable Renter's Credit, Nonrefundable Child and Dependent Care Expenses Credit, Other State Tax Credit, or credits that are conditional upon a transaction occurring wholly within California. If more than 1, enter 1.0000.

# Line 39 - CA Prorated Exemption Credits

Use your exemption credits to reduce your tax. If your federal AGI on line 13 is more than the amount listed below for your filing status, your credits will be limited.

Yes Complete the AGI Limitation Worksheet that follows.
No Multiply line 11 by line 38.

# AGI Limitation Worksheet Use whole dollars only.

а	Enter the amount from Form 540NR, line 13
b	Enter the amount for your filing status on line b:
	<ul> <li>Single or married/RDP filing separately \$229,908</li> </ul>

 Married/RDP filing jointly or qualifying surviving spouse/RDP....\$459,821
 Head of household......\$344,867

c Subtract line b from line a . . . . . . . . . . .

Multiply line d by \$6......
 Add the numbers from the boxes on Form 540NR, line 7, line 8, and line 9 (not the dollar amounts)....

Multiply line e by line f
 Add the total dollar amounts from Form 540NR,

line 7, line 8, and line 9.....

m Subtract line k from line I. If zero or less, enter -0- . . . m\_

n Add line i and line m. Enter the result here.....n\_\_\_\_

# Line 41 – Tax from Schedule G-1 and Form FTB 5870A

If you received a qualified lump-sum distribution in 2022 and you were born before January 2, 1936, get California Schedule G-1, Tax on Lump-Sum Distributions, to figure your tax by special methods that may result in less tax. Attach Schedule G-1 to your tax return.

If you received accumulation distributions from foreign trusts or from certain domestic trusts, get form FTB 5870A, Tax on Accumulation Distribution of Trusts, to figure the additional tax. Attach form FTB 5870A to your tax return.

To get these forms, see "Order Forms and Publications."

# **Special Credits and Nonrefundable Credits**

A variety of California tax credits are available to reduce your tax if you qualify. To figure and claim most special credits, you must complete a separate form or schedule and attach it to your Form 540NR. The Credit Chart included in this booklet describes the credits and provides the name, credit code, and number of the required form or schedule. Many credits are limited to a certain percentage or a certain dollar amount. In addition, the total amount you may claim for all credits is limited by tentative minimum tax (TMT); go to Box A to see if your credits are limited.

If you are not claiming any other special credits, go to line 50 and line 61 to see if you qualify for the Nonrefundable Child and Dependent Care Expenses Credit or the Nonrefundable Renter's Credit.

Box A – Did you complete federal Schedule C, D, E, or F and claim or receive any of the following (Note: If your business gross receipts are less than \$1,000,000 from all trades or businesses, you do not have to report alternative minimum tax (AMT). For more information, see line 71 instructions.):

· Accelerated depreciation in excess of straight-line

- Intangible drilling costs
- Depletion
- Circulation expenditures
- Research and experimental expenditures
- Mining exploration/development costs
- Amortization of pollution control facilities
- Income/loss from tax shelter farm activities
- Income/loss from passive activities
- Income from long-term contracts using the percentage of completion method
- Pass-through AMT adjustment from an estate or trust reported on Schedule K-1 (541)
- Yes Get and complete Schedule P (540NR), Alternative Minimum Tax and Credit Limitations Nonresidents or Part-Year Residents. See "Order Forms and Publications."
- No Go to Box B.

**Box B** – Did you claim or receive any of the following:

- Investment interest expense
- Income from incentive stock options in excess of the amount reported on your return
- Income from installment sales of certain property

Yes Get and complete Schedule P (540NR). See "Order Forms and Publications."

No Go to Box C.

Is Form 540NR,

Box C – If your filing status is: line 17 more than:

Single or head of household. ......\$317,062

Married/RDP filing jointly or qualifying surviving spouse/RDP. \$422,750

Married/RDP filing separately. .....\$211,371

Yes Get and complete Schedule P (540NR). See "Order Forms

Yes Get and complete Schedule P (540NR). See "Order Forms and Publications."

**No** Your credits are not limited. Go to the instructions for line 50.

# Line 50 – Nonrefundable Child and Dependent Care Expenses Credit — Code 232

Claim this credit if you paid someone to care for your qualifying child under the age of 13, other dependent who is physically or mentally incapable of caring for him or herself, or spouse/RDP if physically or mentally incapable of caring for him or herself. To claim this credit,

your federal AGI must be \$100,000 or less. Complete and attach form FTB 3506, Child and Dependent Care Expenses Credit. See "Where To Get Income Tax Forms and Publications."

The care must have been provided in California. You must have California-sourced income (wages earned working in California or self-employment income from California business activities).

A servicemember's active duty military pay is considered earned income, regardless of whether the servicemember is domiciled in California. Get FTB Pub. 1032, Tax Information for Military Personnel, for more information.

Schedule P (540NR) – If you need to complete Schedule P (540NR) and you claim any of the credits on line 51 through line 53, do not enter an amount on line 51 through line 53. Instead, enter the total amount of these credits from Schedule P (540NR), Part III, Section B1, line 12 through line 14, on Form 540NR, line 55. Do not follow the instructions for line 55. Write "Schedule P (540NR)" to the left of the amount entered on line 55.

# Line 51 – Credit for Joint Custody Head of Household — Code 170

You may **not** claim this credit if you used the head of household, married/RDP filing jointly, or the qualifying surviving spouse/RDP filing status.

Claim the credit if unmarried and not an RDP at the end of 2022 (or if married/or an RDP, you lived apart from your spouse/RDP for all of 2022 and you used the married/RDP filing separately filing status); and if you furnished more than one-half the household expenses for your home that also served as the main home of your child, step-child, or grandchild for at least 146 days but not more than 219 days of your taxable year. If the child is married/or an RDP, you must be entitled to claim a dependent exemption for the child.

Also, the custody arrangement for the child must be part of a decree of dissolution or legal separation or part of a written agreement between the parents where the proceedings have been initiated, but a decree of dissolution or legal separation has not yet been issued.

If your Federal AGI is more than \$229,908, subtract line n from the AGI Limitation Worksheet on page 12 from line 31 of the Form \$40NR and enter this amount on line 1 of the worksheet below to calculate your credit.

Use the worksheet below to figure this credit using whole dollars only:

-	1. Subtract line 11 from line 31 on Form 540 VR and enter the result here
2	2. Enter the amount from Form 540NR, line 41 2
3	3. Add line 1 and line 2
4	4. Credit percentage — 30%
1	5. Credit amount. Multiply line 3 by line 4. Enter on this
	line the result or \$556, whichever is less. Enter this
	amount on Form 540NR, line 51 5

If you qualify for both the Credit for Joint Custody Head of Household and the Credit for Dependent Parent, you are only allowed to claim one or the other, not both. Select the credit that will allow the maximum benefit.

# Line 52 – Credit for Dependent Parent — Code 173

You may **not** claim this credit if you used the single, head of household, qualifying surviving spouse/RDP, or married/RDP filing jointly filing status. Claim this credit only if all of the following apply:

- You were married/or an RDP at the end of 2022 and you used the married/RDP filing separately filing status.
- Your spouse/RDP was not a member of your household during the last six months of the year.
- You furnished over one-half the household expenses for your dependent mother's or father's home, whether or not she or he lived in your home.

To figure the amount of this credit, use the worksheet for the Credit for Joint Custody Head of Household, on this page.

On the last line of the worksheet, enter the result or \$556, whichever is less. Enter this amount on Form 540NR, line 52.

If you qualify for both the Credit for Joint Custody Head of Household and the Credit for Dependent Parent, you are only allowed to claim one or the other, not both. Select the credit that will allow the maximum benefit

Instructions: Form 540NR

# Line 53 – Credit for Senior Head of Household — Code 163 Claim this credit if you:

- Were 65 years of age or older on December 31, 2022\*.
- Qualified as a head of household in 2020 or 2021 by providing a household for a qualifying individual who died during 2020 or 2021.
- Did not have AGI over \$89,931 for 2022.

\*If your 65th birthday is on January 1, 2023, you are considered to be age 65 on December 31, 2022.

If you meet all the conditions listed, you do not need to qualify to use the head of household filing status for 2022 in order to claim this credit.

Use the worksheet below to figure this credit using whole dollars only:

1. Enter the amount from Form 540NR, line 19 1
2. Credit percentage — 2%
3. Credit amount, Multiply line 1 by line 2.
Enter on this line the result or \$1,695, whichever is less.
Enter this amount on Form 540NR, line 53 3

# Line 54 and Line 55 – Credit Percentage and Credit Amount

If you claimed credits on line 51, line 52, or line 53, complete the worksheet below to compute your credit percentage and the allowable prorated credit to enter on line 55 **using whole dollars only**. If you completed Schedule P (540NR), see the instructions above line 51 instructions.

_	
	Part I – Credit Percentage
	1. Enter the percentage amount from line 38 here and on Form 540NR, line 54. <b>If more than 1, enter 1.0000</b> 1
	Part II – Credit Amount
	Credit for Joint Custody Head of Household
	1. Enter the amount from Form 540NR, line 51       1         2. Credit Percentage from Part I, line 1       2         3. Multiply line 1 by line 2       3         4. Enter the lesser of the amount from line 3 or \$556       4
	Credit for Dependent Parent
	5. Enter the amount from Form 540NR, line 52 5         6. Credit Percentage from Part I, line 1 6         7. Multiply line 5 by line 6
	Credit for Senior Head of Household
	9. Enter the amount from Form 540NR, line 53 9
	Total Prorated Credits
	13. Add line 4, line 8, and line 12. Enter the result here and on Form 540NR, line 55

# Line 58 through Line 60 – Additional Special Credits

A code identifies each credit. To claim only one or two credits, enter the credit name, code, and amount of the credit on line 58 and line 59.

To claim more than two credits, use Schedule P (540NR), Part III. Get Schedule P (540NR) instructions, "How to Claim Your Credits."

**Important:** Attach Schedule P (540NR) and any required supporting schedules or statements to your Form 540NR.

**Carryovers:** If you claim a credit with carryover provisions and the amount of the credit available this year exceeds your tax, carry over any excess credit to future years until the credit is used (unless the carryover period is a fixed number of years). If you claim a credit carryover for an expired credit, use form FTB 3540, Credit Carryover and Recapture Summary, to figure the amount of the credit.

Instructions: Form 540NR e-file at ftb.ca.gov

# Credit for Child Adoption Costs — Code 197

For the year in which an adoption decree or an order of adoption is entered (e.g. adoption is final), claim a credit for 50% of the cost of adopting a child who was **both**:

- A citizen or legal resident of the United States.
- In the custody of a California public agency or a California political subdivision.

Treat a prior unsuccessful attempt to adopt a child (even when the costs were incurred in a prior year) and a later successful adoption of a different child as one effort when computing the cost of adopting the child. Include the following costs if directly related to the adoption process:

- Fees for Department of Social Services or a licensed adoption agency
- Medical expenses not reimbursed by insurance
- Travel expenses for the adoptive family

#### Note:

- This credit does not apply when a child is adopted from another country or another state, or who was not in the custody of a California public agency or a California political subdivision.
- Any deduction for the expenses used to claim this credit must be reduced by the amount of the child adoption costs credit claimed.

Use the following worksheet to figure this credit **using whole dollars only**. If more than one adoption qualifies for this credit, complete a separate worksheet for each adoption. The maximum credit is limited to \$2,500 per minor child.

1.	Enter qualifying costs for the child	
	Credit percentage — 50%	.50
3.	Credit amount. Multiply line 1 by line 2.	
	Do not enter more than \$2,500	

Your allowable credit is limited to \$2,500 for 2022. You may carryover the excess credit to future years until the credit is used.

#### Line 61 - Nonrefundable Renter's Credit

If you paid rent for at least six months in 2022 on your principal residence located in California you may qualify to claim the nonrefundable renter's credit which may reduce your tax. Complete the Nonrefundable Renter's Credit Qualification Record included in this booklet.

## Line 63

Subtract the amount on line 62 from the amount on line 42. Enter the result on line 63. If the amount on line 62 is more than the amount on line 42, enter -0-.

# **Other Taxes**

Attach the specific form or statement required for each item below.

# Line 71 – Alternative Minimum Tax (AMT)

If you claim certain types of deductions, exclusions, and credits, you may owe AMT if your total income is more than:

- \$112,734 married/RDP filing jointly or qualifying surviving spouse/RDP
- \$84,550 single or head of household
- \$56,364 married/RDP filing separately

A child under age 19 or a student under age 24 may owe AMT if the sum of the amount on line 19 (taxable income) and any preference items listed on Schedule P (540NR) and included on the return is more than the sum of \$8,300 and the child's earned income.

AMT income does not include income, adjustments, and items of tax preference related to any trade or business of a qualified taxpayer who has gross receipts, less returns and allowances, during the taxable year of less than \$1,000,000 from **all** trades or businesses.

Get Schedule P (540NR) for more information. See "Where To Get Income Tax Forms and Publications."

#### Line 72 – Mental Health Services Tax

If your taxable income or nonresident California source taxable income is more than \$1,000,000, compute the Mental Health Services tax **using whole dollars only**:

1	. CA Taxable income from Form 540NR, line 35	
2	Less	\$( <u>1,000,000)</u>
3	Subtotal	
4	. Tax rate – 1%4	.01
5	. Mental Health Services Tax – Multiply line 3 by line 4.	
	Enter this amount here and on Form 540NR,	
	line 72	

# Line 73 – Other Taxes and Credit Recapture

If you received an early distribution of a qualified retirement plan and were required to report additional tax on your federal tax return, you may also be required to report additional tax on your California tax return. Get form FTB 3805P, Additional Taxes on Qualified Plans (Including IRAs) and Other Tax-Favored Accounts. If required to report additional tax, report it on line 73 and write "FTB 3805P" to the left of the amount.

In general, California conforms to federal law for income received under IRC Section 409A on a nonqualified deferred compensation (NQDC) plan and discounted stock options and stock appreciation rights. Income received under IRC Section 409A is subject to an additional 5% tax plus interest. Include the additional tax, if any, on line 73. Write "NQDC" on the dotted line to the left of the amount.

If you owe interest on deferred tax from installment obligations, include the additional tax, if any, in the amount you enter on line 73. Write "IRC Section 453A interest" and the amount on the dotted line to the left of the amount on line 73.

If you used form(s):

- FTB 3531, California Competes Tax Credit Enter only the recaptured amount used. Get the instructions for form FTB 3531, Part III, Credit Recapture, for more information.
- FTB 3540, Credit Carryover and Recapture Summary
- FTB 3554, New Employment Credit

Include the additional tax for credit recapture, if any, on line 73. Write the form number on the dotted line to the left of the amount on line 73.

# **Payments**

Before you begin this section, have the following federal Form(s) available:

- W-2, Wage and Tax Statement
- W-2G, Certain Gambling Winnings
- 1099-DIV. Dividends and Distributions
- 1099-INT, Interest Income
- 1099-MISC, Miscellaneous Information
- 1099-NEC, Nonemployee Compensation
- 1099-OID, Original Issue Discount
- 1099-R, Distributions from Pensions, Annuities, Retirement or Profit-Sharing Plans, IRAs, Insurance Contracts, etc.

Also, have your California Form(s) 592-B, Resident and Nonresident Withholding Tax Statement, and 593, Real Estate Withholding Statement, available.

If you received wages and do not have a federal Form W-2, see Frequently Asked Questions, Question 2, included in this booklet.

# Line 81 – California Income Tax Withheld

Enter the total California income tax withheld from your federal Form(s):

- W-2, box 17
- W-2G, box 15
- 1099-DIV, box 16
- 1099-INT. box 17
- 1099-MISC, box 16

- 1099-NEC, box 5
- 1099-OID, box 14
- 1099-R, box 14

Do not include city, local, or county tax withheld, tax withheld by other states, or nonconsenting nonresident (NCNR) member's tax from Schedule K-1 (568), line 15e. Do not include nonresident or real estate withholding from Form(s) 592-B or 593, on this line as withholding. For more information, see instructions for line 83. If you had California tax withheld and did not receive federal Form(s) W-2 or 1099, contact the entity that paid the income.

If you received federal Form(s) 1099-DIV, 1099-INT, 1099-MISC, 1099-NEC, 1099-OID, or 1099-R showing California income tax withheld, include in the total on line 81 the amount(s) withheld and attach a copy of the federal Form(s) 1099 to the lower front of your tax return.

Generally, tax should not be withheld on federal Form 1099-MISC or Form 1099-NEC. If you want to pre-pay tax on income reported on federal Form 1099-MISC or Form 1099-NEC, use Form 540-ES, Estimated Tax for Individuals.

# Line 82 – 2022 CA Estimated Tax and Other Payments

Enter the total of any:

- California estimated tax payments you made using 2022
   Form 540-ES, electronic funds withdrawal, Web Pay, or credit card.
- Overpayment from your 2021 California income tax return that you applied to your 2022 estimated tax.
- Payment you sent with form FTB 3519, Payment for Automatic Extension for Individuals.
- California estimated tax payments made on your behalf by an estate or trust on Schedule K-1 (541) or an S corporation on Schedule K-1(100S)

If you are including NCNR tax, write "LLC" on the dotted line to the left of the amount on line 82, and attach Schedule K-1 (568) with the amount of the NCNR tax claimed. The LLC's return must be filed before an individual member's account can be credited. If you e-file, attach any requested forms, schedules and documents according to your software's instructions.

If you and your spouse/RDP paid joint estimated taxes but are now filing separate income tax returns, either of you may claim the entire amount paid, or each may claim part of the joint estimated tax payments. If you want the estimated tax payments to be divided, notify the FTB before you file the tax returns so the payments can be applied to the proper account. The FTB will accept in writing, any divorce agreement (or court-ordered settlement) or a statement showing the allocation of the payments along with a notarized signature of both taxpayers.

Send statements to:

JOINT ESTIMATE CREDIT ALLOCATION MS F283 TAXPAYER SERVICES CENTER FRANCHISE TAX BOARD PO BOX 942840 SACRAMENTO CA 94240-0040

To view payments made or get your current account balance, go to **ftb.ca.gov** and login or register for MyFTB.

If you or your spouse/RDP made separate estimated tax payments, but are now filing a joint income tax return, add the amounts you each paid. Attach a statement to the front of your Form 540NR explaining that payments were made under both SSNs. If you e-file, attach any requested forms, schedules and documents according to your software's instructions.

You do not have to make estimated tax payments if you are a nonresident or new resident of California in 2023 and did not have a California tax liability in 2022.

# Line 83 – Withholding (Form 592-B and/or Form 593)

If you were a nonresident who received California source income or sold California real estate, enter the total California tax withheld from your Form(s) 592-B and 593. Attach a copy of Form(s) 592-B and 593 to the lower front of Form 540NR, Side 1.

If your filing status changed after escrow closed and before filing your California tax return, please contact us at 888.792.4900, prior to filing your California tax return, for instructions on how to claim your withholding credit.

Instructions: Form 540NR

Do not include withholding from other forms on this line. Do not include NCNR member's tax from Schedule K-1 (568), line 15e, as withholding; see instructions for line 82.

# Line 84 – Excess California SDI (or VPDI) Withheld

You may be entitled to claim a credit for excess State Disability Insurance (SDI) or Voluntary Plan Disability Insurance (VPDI) if you meet **all** of the following conditions:

- You had **two or more** California employers during 2022.
- You received more than \$145,600 in gross wages from California sources.
- The amounts of SDI (or VPDI) withheld appear on your federal Form(s) W-2. Be sure to attach your federal Form(s) W-2 to your Form 540NR.

If SDI (or VPDI) was withheld from your wages by a single employer, at a rate of more than 1.10% of your gross wages, you may not claim excess SDI (or VPDI) on your Form 540NR. Contact the employer for a refund.

To determine the amount to enter on line 84, complete the Excess SDI (or VPDI) Worksheet. If married/RDP filing jointly, figure the amount of excess SDI (or VPDI) separately for each spouse/RDP.

# Excess SD (or VPDI) Worksheet Use whole dollars only.

Follow the instructions below to figure the amount of excess SDI to enter on Form 540NR, line 84. If you are married/RDP and file a joint tax return, you must figure the amount of excess SDI (or VPDI) separately for each spouse/RDP.

	You	Your Spouse/ RDP
Add amounts of SDI (or VPDI) withheld shown on your federal Forms W-2.  Enter the total here		1121
2. 2022 SDI (or VPDI) limit	\$1,601.60	\$1,601.60
3. Excess SDI (or VPDI) withheld. Subtract line 2 from line 1. Enter the results here. Combine the amounts on line 3 and enter the total, in <b>whole dollars only</b> , on line 84. 3		
If zero or less, enter -0- on line 84.		

#### Line 85 – Earned Income Tax Credit (EITC)

Enter your Earned Income Tax Credit from form FTB 3514, California Earned Income Tax Credit, line 22.

# Line 86 - Young Child Tax Credit (YCTC)

Enter your Young Child Tax Credit from form FTB 3514, line 30.

### Line 87 - Foster Youth Tax Credit (FYTC)

Enter your Foster Youth Tax Credit from form FTB 3514, line 41.

#### Line 88

For the Claim of Right credit, follow the reporting instructions in Schedule CA (540NR), Part III, line 16 under the Claim of Right.

Claim of Right: If you are claiming the tax credit on your California tax return, include the amount of the credit in the total for this line. Write in "IRC 1341" and the amount of the credit to the left of the amount column.

To determine if you are entitled to this credit, refer to your prior year California Form 540NR or Schedule CA (540NR), column E, to verify the amount was included in your California taxable income. If the amount repaid under a "Claim of Right" was not originally taxed by California, you are not entitled to claim the credit.

Instructions: Form 540NR e-file at ftb.ca.gov

# **ISR Penalty**

# Line 91 - Individual Shared Responsibility (ISR) Penalty

Check the box on Form 540NR, line 91, if you, your spouse/RDP (if filing a joint return), and anyone you can or do claim as a dependent had minimum essential coverage (also referred to as qualifying health care coverage) that covered all of 2022. Medicare Part A or C qualifies as minimum essential coverage. If you check the box on Form 540NR, line 91, you do not owe the individual shared responsibility penalty and do not need to file form FTB 3853. For more information, get form FTB 3853.

If you and your household did not have full-year health care coverage, then go to form FTB 3853 to determine if you have an individual shared responsibility penalty. Enter your individual shared responsibility penalty from form FTB 3853, Part IV, line 1.

# **Overpaid Tax or Tax Due**

To avoid a delay in the processing of your tax return, enter the correct amounts on line 101 through line 104.

# Line 101 – Overpaid Tax

If the amount on line 92 is more than the amount on line 74, subtract the amount on line 74 from the amount on line 92. Enter the result on line 101. Your payments and credits are more than your tax.

**Refund Intercept** – The FTB administers the Interagency Intercept Collection (IIC) program on behalf of the State Controller's Office. The IIC program intercepts (offsets) refunds when individuals and business entities owe delinquent debts to government agencies including the IRS and California colleges. All refunds are subject to interception. The FTB only intercepts the amount owed.

Refunds from joint tax returns may be applied to the debts of the taxpayer or spouse/RDP. After all tax liabilities are paid, any remaining credit will be applied to requested voluntary contributions, if any, and the remainder will be refunded.

If the debt was previously paid to the requestor and the FTB also intercepted the refund, any overpayment will be refunded by the agency that received the funds.

For more information, go to ftb.ca.gov and search for interagency intercept collection.

# Line 102 – Amount You Want Applied to Your 2023 Estimated Tax

Apply all or part of the amount on line 101 to your estimated tax for 2023. Enter on line 102 the amount of line 101 you want applied to 2023.

An election to apply an overpayment against estimated tax is binding. Once the election is made, the overpayment cannot be applied to a deficiency after the due date of the tax return.

#### Line 103 – Overpaid Tax Available This Year

If you entered an amount on line 102, subtract it from the amount on line 101. Enter the result on line 103. You may have this entire amount refunded to you or make contributions to the California Seniors Special Fund or make other voluntary contributions from this amount. If you make a contribution, go to the instructions for contributions.

# Line 104 - Tax Due

If the amount on line 92 is less than the amount on line 74, subtract the amount on line 92 from the amount on line 74. Enter the result on line 104. Your tax is more than your payments and credits.

There is a penalty for not paying enough tax during the year. You may have to pay a penalty if:

- The tax due on line 104 is \$500 or more (\$250 or more if married/ RDP filing separately).
- The amount of state income tax withheld on line 81 is less than 90% of the amount of your total tax on line 74.

If you owe a penalty, the FTB will figure the penalty and send you a bill.

# **Contributions**

You can make voluntary contributions to the funds listed on Side 4. See "Voluntary Contributions Fund Descriptions" for more information.

You may also contribute any amount to the **State Parks Protection Fund/Parks Pass Purchase**. To receive a single annual park pass, your contribution must equal or exceed \$195. When applicable, the FTB will forward your name and address from your tax return to the Department of Parks and Recreation (DPR) who will issue a single Vehicle Day Use Annual Pass to you. Only one pass will be provided per tax return. You may contact DPR directly to purchase additional passes. If there is an error on your tax return in the computation of total contributions or if we disallow the contribution you requested because there is no credit available for the tax year, your name and address will **not** be forwarded to DPR. Any contribution less than \$195 will be treated as a voluntary contribution and may be deducted as a charitable contribution. For more information, go to **parks.ca.gov/annualpass/** or email **info@parks.ca.gov**.

# Code 400 – Contribution to California Seniors Special Fund

If you and/or your spouse/RDP are 65 years of age or older and claim the Senior Exemption Credit on line 9, you may make a combined total contribution of up to \$280 or \$140 per spouse/RDP. Contributions entered on code 400 will be distributed to The Area Agency on Aging Council of California (TACC) to provide advice on and sponsorship of Senior Citizen issues. Any excess contributions not required by TACC will be distributed to senior citizen service organizations throughout California for meals, adult day care, and transportation.

Use the worksheet below to figure your contribution:

1.	If you contribute, enter \$140; if you and
	your spouse/RDP contribute, enter \$280 1
2.	Enter the ratio from Form 540NR, line 38 2
3.	Contribution amount. Multiply line 1
	by line 2. Enter the result (rounded to the
-1	nearest whole dollar) here 3

You may contribute any amount up to the amount on line 3. Enter your contribution on the line for code 400.

# Line 120 - Total Contributions

Add amounts in code 400 through code 446. Enter the result on line 120.

# **Amount You Owe**

Add or subtract correctly to figure the amount you owe.

# Line 121 - Amount You Owe

If you did not enter an amount on line 120, enter the amount from line 104 on line 121. This is the amount you owe with your Form 540NR.

If you entered an amount on line 120, add that amount to the amount on line 104. Enter the result on line 121. This is the amount you owe with your Form 540NR.

If you have an amount on line 103 and line 120, subtract line 120 from line 103. If line 120 is more than line 103 enter the difference on line 121.

To avoid a late filing penalty, file your Form 540NR by the extended due date even if unable to pay the amount you owe.

Mandatory Electronic Payments – You are required to remit all your payments electronically once you make an estimate or extension payment exceeding \$20,000 or you file an original return with a total tax liability over \$80,000. Once you meet this threshold, all subsequent payments regardless of amount, tax type, or taxable year must be remitted electronically. The first payment that would trigger the mandatory e-pay requirement does not have to be made electronically. Individuals that do not send the payment electronically will be subject to a 1% noncompliance penalty.

You can request a waiver from mandatory e-pay if one or more of the following is true:

- You have not made an estimated tax or extension payment in excess of \$20,000 during the current or previous taxable year.
- Your total tax liability reported for the previous taxable year did not exceed \$80,000.
- The amount you paid is not representative of your total tax liability.

For more information or to obtain the waiver form, go to ftb.ca.gov/e-pay. Electronic payments can be made using Web Pay on the FTB's website, electronic funds withdrawal (EFW) as part of the e-file tax return, or your credit card.

#### **Payment Options**

- Electronic Funds Withdrawal Instead of paying by check or money order, you may use this convenient option if you e-file. Provide your bank information, amount you want to pay, and the date you want the balance due to be withdrawn from your account. Your tax preparation software will offer this option.
- **Web Pay** Pay the amount you owe using our secure online payment service. Go to **ftb.ca.gov/pay** for more information.
- Credit Card Whether you e-file or file by mail, you can use your Discover, MasterCard, Visa, or American Express card to pay your personal income taxes. If you pay by credit card, do not mail form FTB 3519 to us. Call 800.272.9829 or go to the ACI Payments, Inc. (formerly Official Payments) website at officialpayments.com, and use the jurisdiction code 1555. ACI Payments, Inc. charges a convenience fee for using this service.
- Check or Money Order Using black or blue ink, make your check or money order payable to the "Franchise Tax Board." Do not send cash or other items of value (such as stamps, lottery tickets, foreign currency, and gift cards). Write your SSN or ITIN and "2022 Form 540NR" on the check or money order. Enclose, but do not staple, your payment with your return.

Make all checks or money orders payable in U.S. dollars and drawn against a U.S. financial institution. Do not combine your 2022 tax payment and any 2023 estimated tax payment in the same check. Prepare two separate checks and mail each in a separate envelope.

If you e-filed your tax return, mail your check or money order with form FTB 3582, Payment Voucher for Individual e-filed Returns. Do not mail a copy of your e-filed tax return.

A penalty may be imposed if your check is returned by your bank for insufficient funds.

Paying by Credit Card — Whether you e-file or file by mail, use your Discover, MasterCard, Visa, or American Express card to pay your personal income taxes (tax return balance due, extension payment, estimated tax payment, or tax due with bill notice). There is a convenience fee for this service. This fee is paid directly to ACI Payments, Inc. based on the amount of your tax payment.

#### **Convenience Fee**

- 2.30% of the tax amount charged (rounded to the nearest cent)
- · Minimum fee: \$1

#### Example:

Tax Payment = \$753.56 Convenience Fee = \$17.33

# When will my payments be effective?

Your payment is effective on the date you charge it.

# What if I change my mind?

If you pay your tax liability by credit card and later reverse the credit card transaction, you may be subject to penalties, interest, and other fees imposed by the FTB for nonpayment or late payment of your tax liability.

# How do I use my credit card to pay my income tax bill?

Once you have determined the type of payment and how much you owe, the following information is needed:

- Your Discover, MasterCard, Visa, or American Express card
- Credit card number
- Expiration date

- Amount you are paying
- Your and your spouse's/RDP's SSN or ITIN
- First 4 letters of your and your spouse's/RDP's last name
- Taxable year
- Home phone number (including area code)
- ZIP code for address where your monthly credit card bill is sent

Instructions: Form 540NR

FTB Jurisdiction Code: 1555

Go to the ACI Payments, Inc. website at officialpayments.com and select Payment Center, or call 800.2PAY.TAX or 800.272.9829 and follow the recorded instructions. ACI Payments, Inc. provides customer assistance at 877.297.7457 Monday through Friday, 5:00 a.m. to 5:00 p.m. PST. ACI Payments, Inc. will tell you the convenience fee before you complete your transaction. Decide whether to complete the transaction at that time.

Payment Date: Confirmation Number:

If you cannot pay the full amount or can only make a partial payment for the amount shown on Form 540NR, line 121, see the information regarding installment payments in Question 4 of the "Frequently Asked Questions" included in this booklet.

# **Interest and Penalties**

If you file your tax return or pay your tax after the original due date, you may owe interest and penalties on the tax due.

Effective for tax years beginning on or after January 1, 2022, you may request a one-time abatement of a timeliness penalty if: (1) you were not previously required to file a California personal income tax return or have not previously been granted first-time abatement, (2) you have filed all required returns as of the date of the request for first-time abatement, and (3) you have paid, or are in a current arrangement to pay, all tax currently due.

Do not reduce the amount on line 101 or increase the amount on line 104 by any penalty or interest amounts. Enter on line 122 the amount of interest and penalties.

# Line 122 - Interest and Penalties

Interest - Interest will be charged on any late filing or late payment penalty from the original due date of the return to the date paid. In addition, if other penalties are not paid within **15** days, interest will be charged from the date of the billing notice until the date of payment. Interest compounds daily and the interest rate is adjusted twice a year. The FTB website has a chart of interest rates in effect since 1976. Go to ftb.ca.gov and search for interest rates.

Late Filing of Tax Return – If you do not file your tax return by October 16, 2023, you will incur a late filing penalty plus interest from the original due date of the tax return. The maximum total penalty is 25% of the tax not paid if the tax return is filed after October 16, 2023. The minimum penalty for filing a tax return more than 60 days late is \$135 or 100% of the balance of tax due, whichever is less.

Late Payment of Tax – If you fail to pay your total tax liability by April 18, 2023, you will incur a late payment penalty plus interest. The penalty is 5% of the tax not paid when due plus 1/2% for each month, or part of a month, the tax remains unpaid. We may waive the late payment penalty based on reasonable cause. Reasonable cause is presumed when 90% of the tax shown on the return is paid by the original due date of the return. However, the imposition of interest is mandatory. If, after April 18, 2023, you find that your estimate of tax due was too low, pay the additional tax as soon as possible to avoid or minimize further accumulation of penalties and interest.

Other Penalties – We may impose other penalties if a payment is returned for insufficient funds. We may also impose penalties for negligence, substantial understatement of tax, and fraud.

Instructions: Form 540NR e-file at ftb.ca.gov

### Line 123 – Underpayment of Estimated Tax

You may be subject to an estimated tax penalty if any of the following is true:

- Your withholding and credits are less than 90% of your current tax year liability.
- Your withholding and credits are less than 100% of your prior year tax liability (110% if AGI is more than \$150,000 or \$75,000 if married/RDP filing separately).
- You did not pay enough through withholding to keep the amount you owe with your tax return under \$500 (\$250 if married/RDP filing separately).
- You did not make the required estimated tax payments, if you pay an
  installment after the date it is due, or if you underpay any installment,
  a penalty may be assessed on the portion of estimated tax that was
  underpaid from the due date of the installment to the date of payment
  or the due date of your return, whichever is earlier. Get the 2022
  form FTB 5805, Underpayment of Estimated Tax by Individuals and
  Fiduciaries, for more information.

The FTB can figure the penalty for you when you file your tax return and send you a bill.

Is line 104 less than \$500 (\$250 if married/RDP filing separately)?

Yes Stop. You may not be subject to an estimated tax payment penalty. No Continue. You may be subject to an estimated tax payment penalty.

Is line 104 less than 10% of the amount on line 63 (excluding the tax on lump-sum distributions on line 41)?

Yes Stop. You may not be subject to an estimated tax payment penalty. You may be subject to an estimated tax payment penalty, get form FTB 5805 (or form FTB 5805F, Underpayment of Estimated Tax by Farmers and Fishermen).

The underpayment of estimated tax penalty shall not apply to the extent the underpayment of an installment was created or increased by any provision of law that is chaptered during and operative for the taxable year of the underpayment. To request a waiver of underpayment of estimated tax penalty, get form FTB 5805 or form FTB 5805F. See "Where To Get Income Tax Forms and Publications."

If you complete one of these forms, enter the amount of the penalty on line 123 and check the correct box on line 123. Complete and attach the form if you claim a waiver, use the annualized income installment method, or pay tax according to the schedule for farmers and fishermen, even if no penalty is owed.

See "Important Dates" for more information on estimated tax payments and how to avoid the underpayment penalty.

# Line 124 - Total Amount Due

Is there an amount on line 121?

Yes Add line 121, line 122, and line 123. Enter the result on line 124. For payment options, see line 121 instructions.

No Go to line 125.

Make all checks or money orders payable in U.S. dollars and drawn against a U.S. financial institution.

# **Refund and Direct Deposit**

# Line 125 - Refund or No Amount Due

Did you report amounts on line 120, line 122, or line 123?

No Enter the amount from line 103 on line 125. This is your refund amount. If it is less than \$1, attach a written statement to your Form 540NR requesting the refund.

Yes Combine the amounts from line 120, line 122, and line 123. If the

- Less than line 103, subtract the sum of line 120, line 122, and line 123 from line 103 and enter the result on line 125. This is your refund amount.
- More than line 103, subtract line 103 from the sum of line 120, line 122, and line 123 and enter the result on line 124. This is your total amount due. For payment options, see line 121 instructions.

### Line 126 and Line 127 - Direct Deposit of Refund

Direct deposit is safe and convenient. To have your refund directly deposited into your bank account, fill in the account information on Form 540NR, Side 5, line 126 and line 127. Fill in the routing and account numbers and indicate the account type. Verify routing and account numbers with your financial institution. **Do not** attach a voided check or deposit slip. See the illustration on this page.

Individual taxpayers may request that their refund be electronically deposited into more than one checking or savings account. This allows more options for managing your refund. For example, you can request part of your refund go to your checking account to use now and the rest to your savings account to save for later.

The routing number must be nine digits. The first two digits must be 01 through 12 or 21 through 32. On the sample check, the routing number is 250250025. The account number can be up to 17 characters and can include numbers and letters. Include hyphens but omit spaces and special symbols. On the sample check, the account number is 202020.

Check the appropriate box for the type of account. Do not check more than one box for each line.

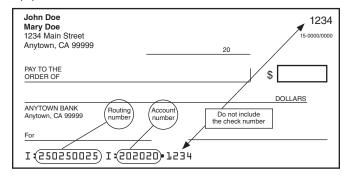
Enter the portion of your refund you want directly deposited into each account. Each deposit must be at least \$1. When filing an original return, the total of line 126 and line 127 must equal the total amount of your refund on line 125. If line 126 and line 127 do not equal line 125, the FIB will issue a paper check.

When filing an amended return, only complete the amended Form 540NR through line 125. Next complete the California Schedule X. The amount from Schedule X, line 11 is your additional refund amount. This amount will be carried over to your amended Form 540NR and will be entered on line 126 and line 127. The total of the amended Form 540NR, line 126 and line 127 must equal the total amount of your refund on Schedule X, line 11. If the total of the amended Form 540NR, line 126 and line 127 do not equal Schedule X, line 11, the FTB will issue a paper check.

Adjusted Refunds – If there is a change made to your refund, you will still receive your refund via direct deposit. For more information on direct deposit of adjusted refunds, go to **ftb.ca.gov** and search for **direct deposit**.

Caution: Check with your financial institution to make sure your deposit will be accepted and to get the correct routing and account numbers. The FTB is not responsible for a lost refund due to incorrect account information entered by you or your representative.

Prior to depositing the refund, the FTB may first verify with your financial institution that the name on the account you designated to receive the direct deposit refund matches the name provided on the tax return. Some financial institutions will not allow a joint refund to be deposited to an individual account. If the direct deposit is rejected, the FTB will issue a paper check.



**Direct Deposit for ScholarShare 529 College Savings Plans** – If you have a ScholarShare 529 College Savings Plan account maintained by the ScholarShare Investment Board, you may have your refund directly deposited to your ScholarShare account. Please visit **scholarshare529.com** for instructions.

# **Voter Information**

**Voter registration information** – You may register to vote if you meet these requirements:

- You are a United States citizen.
- You are a resident of California.
- You will be 18 years old by the date of the next election.
- You are not in prison or on parole for the conviction of a felony.

For information on voter registration, check the box on Form 540NR, Side 5, and go to the California Secretary of State website at sos.ca.gov/elections or see "Voting Is Everybody's Business" section on the Additional Information page included in this booklet.

# **Sign Your Tax Return**

Sign your tax return in the designated space on Form 540NR, Side 5. If you file a joint tax return, your spouse/RDP must also sign it.

Include your preferred phone number and email address in case the FTB needs to contact you regarding your tax return. By providing this information, the FTB will be able to provide you better customer service.

Joint Tax Return - If you file a joint tax return, both you and your spouse/RDP are generally responsible for the tax and any interest or penalties due on the tax return. This means that if one spouse/RDP does not pay the tax due, the other spouse/RDP may have to pay the tax due. See "Innocent Joint Filer Relief" under Additional Information section for more information.

Paid Preparer's Information – If you pay a person to prepare your Form 540NR, that person must sign and complete the area at the bottom. of Side 5 including an identification number. The IRS requires a paid tax preparer to get and use a preparer tax identification number (PTIN). If the preparer has a federal employer identification number (FEIN), it should be entered only in the space provided. A paid preparer must give you a copy of your tax return to keep for your records.

Third Party Designee – If you want to allow your preparer, a friend. family member, or any other person you choose to discuss your 2022 tax return with the FTB, check the "Yes" box in the signature area of your tax return. Also, print the designee's name and telephone number.

If you check the "Yes" box, you, and your spouse/RDP if filing a joint tax return, are authorizing the FTB to call the designee to answer any questions that may arise during the processing of your tax return. You are also authorizing the designee to

- Give the FTB any information that is missing from your tax return
- Call the FTB for information about the processing of your tax return or the status of your refund or payments.
- Receive copies of notices or transcripts related to your tax return,
- Respond to certain FTB notices about math errors, offsets, and tax return preparation.

You are not authorizing the designee to receive any refund check, bind you to anything (including any additional tax liability), or otherwise represent you before the FTB. If you want to expand or change the designee's authorization, go to ftb.ca.gov/poa.

The authorization will automatically end no later than the due date (without regard to extensions) for filing your 2023 tax return. This is April 15, 2024, for most people. If you wish to revoke the authorization before it ends, notify us by telephone at 800.852.5711 or by writing to Franchise Tax Board, PO Box 942840, Sacramento, CA 94240-0040. Include your name, SSN (or ITIN), and the designee's name.

Power of Attorney – If another person prepared your tax return, he or she is not automatically granted access to your tax information in future dealings with us. At some point, you may wish to designate someone to act on your behalf in matters related or unrelated to this tax return (e.g., an audit examination). To protect your privacy, you must submit to us a legal document called a "Power of Attorney" (POA) authorizing another person to discuss or receive personal information about your income tax records.

For more information, go to ftb.ca.gov/poa.

Check Your Social Security Number (or ITIN) - Verify that you have written your social security number (or ITIN) in the spaces provided at the top of Form 540NR. If you file a joint tax return, verify that you and your spouse's/RDP's numbers are entered in the same order as your

Instructions: Form 540NR

# Filing Your Tax Return

**Important:** Attach a copy of your federal income tax return, and all supporting federal forms and schedules to the back of Form 540NR.

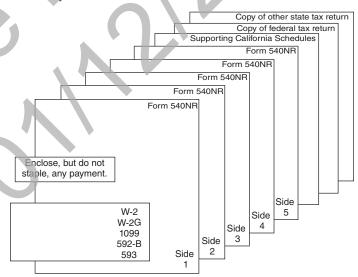
Federal Form(s) W-2, W-2G, and 1099, and California Form(s) 592-B. and 593. Attach all the Form(s) W-2 and W-2G you received to the lower front of your tax return. Also, attach any Form(s) 1099, 592-B, and 593 showing California income tax withheld.

If you do not receive your Form(s) W-2 by January 31, 2023, contact your employer or go to the cangov and login or register for MyFTB. Only your employer can issue or correct a Form W-2. If you cannot get a copy of your Form W-2, complete form FTB 3525, Substitute for Form W-2, Wage and Tax Statement, or Form 1099-R, Distributions From Pensions, Annuities, Retirement or Profit-Sharing Plans, IRAs, Insurance Contracts, etc. See "Where To Get Income Tax Forms and Publications."

If you forget to send your Form(s) W-2 or any other withholding form(s) with your income tax return, do not send it separately, or with another copy of your tax return. Wait until the FTB requests it from you.

# Assembling Your Tax Return

Assemble your tax return in the order shown below.



Caution: Form 540NR has five sides. When filing Form 540NR, you must send all five sides to the FTB.

# **Mailing Your Tax Return**

If your tax return has an **amount due**, mail your tax return to the following address:

FRANCHISE TAX BOARD PO BOX 942867 SACRAMENTO CA 94267-0001

If your tax return shows a **refund or no amount due**, mail your tax return to the following address:

FRANCHISE TAX BOARD PO BOX 942840 SACRAMENTO CA 94240-0001

# **Paying Your Taxes**

# General Information

You must file and pay 100% of the amount you owe by April 18, 2023, to avoid interest and penalties. See "Interest and Penalties" section for information regarding a one-time timeliness penalty abatement. There are several ways to pay your tax:

- Electronic funds withdrawal
- Web Pay
- · Credit card
- Check or money order (Make all checks or money orders payable in U.S. dollars and drawn against a U.S. financial institution.)
- Pre-approved monthly payments

# Electronic Funds Withdrawal

Use this convenient option if you e-file. Simply provide your bank information, amount you want to pay, and the date you want the balance due to be withdrawn from your account. Your tax preparation software will offer this option.

# **Web Pay**

Enjoy the convenience of online bill payment with **Web Pay**. Pay the amount you owe using our secure online payment service. Go to **ftb.ca.gov/pay** for more information. With Web Pay, you can schedule it, and forget it!

# **Credit Card**

To make a payment using your Discover, MasterCard, Visa, or American Express card, go to the ACI Payments, Inc. (formerly Official Payments) website or call:

- officialpayments.com and select Payment Center.
- 800.2PAY.TAX or 800.272.9829 and follow the recorded instructions.

ACI Payments, Inc. charges a convenience fee for this service. This fee is based on the amount of your tax payment. ACI Payments, Inc. will tell you the convenience fee before you complete your transaction. You can decide whether to complete the transaction at that time.

Fee: 2.30% of tax amount charged (round to nearest cent)

Minimum fee: \$1

Example: Tax Payment = \$753.56
2.30% Fee = \$17.33

2.30% Fee = \$17.33

For persons with hearing or speaking limitations, call California Relay Service at 800.735.2929. For all other special assistance, call 800.487.4567, Monday through Friday, 5 a.m. to 5 p.m. PST.

# Frequently Asked Ouestions

# When will my payment be effective?

- Web Pay: Your payment is effective on the payment date you select.
- Credit Card: Your payment is effective on the date you charge it.

# What if I change my mind?

- Web Pay: Contact our e-Programs Customer Service at 916.845.0353 at least two business days before your scheduled payment date to cancel your payment.
- Credit Card: Contact your card issuer for information about canceling or reversing the charge.

If you change your mind and you still owe money, be sure to make your payment another way. We may charge penalties, interest, and other fees for nonpayment or late payment of taxes.

# How do I know if you received my payment?

- Your account statement is your proof of payment.
- To verify the payment, go to **ftb.ca.gov** and login or register for MyFTB.

# **Nonrefundable Renter's Credit Qualification Record**



e-file and skip this page! The tax software product you use to e-file will help you find out if you qualify for this credit and will figure the correct amount of the credit automatically. Go to **ftb.ca.gov** to check your e-file options.

If you were a resident of California for at least six months in 2022 and paid rent on property in California, which was your principal residence, you may qualify for a credit that you can use to reduce your tax. Answer the questions below to see if you qualify. For purposes of California income tax, references to a spouse, husband, or wife also refer to a California Registered Domestic Partner (RDP), unless otherwise specified. When we use the initials RDP, they refer to both a California registered domestic "partner" and a California registered domestic "partnership," as applicable. For more information on RDPs, get FTB Pub. 737.

Do not mail this record. Keep with your tax records.

# 1. Were you a resident of California for at least six full months of the tax year in 2022?

Military personnel. If you are not a legal resident of California, you do not qualify for this credit. Your spouse/RDP may claim up to a maximum of \$60 if he or she was a resident during 2022, and is otherwise qualified.

**YES.** Go to question 2.

**NO.** Stop here. You do not qualify for this credit.

#### 2. Is your adjusted gross income from all sources on your Form 540NR, line 17:

- \$49,220 or less if single or married/RDP filing separately; or
- \$98,440 or less if married/RDP filing jointly, head of household, or qualifying surviving spouse/RDP?

YES. Go to question 3.

NO. Stop here. You do not qualify for this credit

# 3. Did you pay rent, for at least half of 2022, on property (including a mobile home that you owned on rented land) in California, which was your principal residence?

YES. Go to guestion 4.

NO. Stop here. You do not qualify for this credit

# 4. Can you be claimed as a dependent by a parent, foster parent, legal guardian, or any other person in 2022?

NO. Go to guestion 6.

YES. Go to question 5.

#### 5. For more than half the year in 2022, did you live in the home of the person who can claim you as a dependent?

NO. Go to guestion 6.

YES. Stop here. You do not qualify for this credit.

# 6. Was the property you rented exempt from property tax in 2022?

You do not qualify for this credit if, for more than half of the year, you rented property that was exempt from property taxes. Exempt property includes most government-owned buildings, church-owned parsonages, college dormitories, and military barracks. However, if you or your landlord paid possessory interest taxes for the property you rented, then you may claim this credit.

**NO.** Go to guestion 7.

YES. Stop here. You do not qualify for this credit.

# 7. Did you claim the homeowner's property tax exemption anytime during 2022?

You do not qualify for this credit if you or your spouse/RDP received a homeowner's property tax exemption at any time during the year. However, if you lived apart from your spouse/RDP for the entire year and your spouse/RDP received a homeowner's property tax exemption for a separate residence, then you may claim this credit if you are otherwise qualified.

NO. Go to question 8.

YES. If your filing status is single or married/RDP filing separately, stop here, you do not qualify for this credit. If your filing status is married/RDP filing jointly, go to question 9.

#### 8. Were you single in 2022?

YES. Go to question 11.

NO. Go to question 9.

# 9. Did your spouse/RDP claim the homeowner's property tax exemption anytime during 2022?

You do not qualify for this credit if you or your spouse/RDP received a homeowner's property tax exemption at any time during the year. However, if you lived apart from your spouse/RDP for the entire year and your spouse/RDP received a homeowner's property tax exemption for a separate residence, then you may claim this credit if you are otherwise qualified.

NO. Go to question 11.

YES If both you and your spouse/RDP claimed the homeowner's property tax exemption, stop here, you do not qualify for this credit. Otherwise, go to question 10.

#### 10. Did you and your spouse/RDP maintain separate residences for the entire year in 2022?

YES. Go to question 11

NO. Stop here. You do not qualify for this credit.

11. Use the following chart to find the amount of your credit based on the number of full months you were a resident of and rented property in California in 2022. Enter the amount on the line below. If married/RDP filing jointly where one spouse/RDP claimed the homeowner's property tax exemption and both spouses/RDPs lived apart for the entire year, enter half of the amount listed on the chart for married/RDP filing jointly on the line below. Follow the instructions next to the chart.

	Number of months						
Filing status	6	7	8	9	10	11	12
Single or married/RDP							
filing separately	\$30	\$35	\$40	\$45	\$50	\$55	\$60
Married/RDP filing			7 ( )				File
jointly, head of	\$60	\$70	\$80	\$90	\$100	\$110	Form
household or qualifying							540
surviving spouse/RDP							

\$	

If this credit is the only special credit you are claiming, enter the amount on your Form 540NR, line 61.

If you are a Form 540NR filer and are claiming additional special credits in addition to this credit, see the Special Credits and Nonrefundable Credits section in Form 540NR instructions.

Fill in the street address(es) and landlord information below for the residence(s) you rented in California during 2022, which qualified you for this credit.

Street Address	City, State, and ZIP Code	Dates Rented in 2022 (Fromto)
a		
b		
Enter the name, address, and telephone number of your landlord(s) or	the person(s) to whom you paid rent for the res	sidence(s) listed above.
Name	Street Address	City, State, ZIP Code, and Telephone Number
a		
b		

# **Voluntary Contribution Fund Descriptions**

Make voluntary contributions of \$1 or more in whole dollar amounts to the funds listed below. To contribute to the California Seniors Special Fund, use the instructions for code 400 below. The amount you contribute either reduces your overpaid tax or increases your tax due. You may contribute only to the funds listed and cannot change the amount you contribute after you file your tax return. For more information, go to **ftb.ca.gov** and search for **voluntary contributions**.

Code 400, California Seniors Special Fund – If you and/or your spouse/RDP are 65 years of age or older as of January 1, 2023, and claim the Senior Exemption Credit, you may make a combined total contribution of up to \$280 or \$140 per spouse/RDP. Contributions made to this fund will be distributed to the Area Agency on Aging Councils (TACC) to provide advice on and sponsorship of Senior Citizens issues. Any excess contributions not required by TACC will be distributed to senior citizen service organizations throughout California for meals, adult day care, and transportation.

Code 401, Alzheimer's Disease and Related Dementia Voluntary Tax Contribution Fund – Contributions will be used to provide grants to California scientists to study Alzheimer's disease and related disorders. This research includes basic science, diagnosis, treatment, prevention, behavioral problems, and caregiving. With almost 600,000 Californians living with the disease and another 2 million providing care to a loved one with Alzheimer's, our state is in the early stages of a major public health crisis. Your contribution will ensure that Alzheimer's disease receives the attention, research, and resources it deserves. For more information, go to cdph.ca.gov and search for Alzheimer.

Code 403, Rare and Endangered Species Preservation Voluntary Tax Contribution Program – Contributions will be used to help protect and conserve California's many threatened and endangered species and the wild lands that they need to survive, for the enjoyment and benefit of you and future generations of Californians.

Code 405, California Breast Cancer Research Voluntary Tax
Contribution Fund – Contributions will fund research toward preventing
and curing breast cancer. Breast cancer is the most common cancer to
strike women in California. It kills 4,000 California women each year.
Contributions also fund research on prevention and better treatment,
and keep doctors up-to-date on research progress. For more information
about the research your contributions support, go to cbcrp.org. Your
contribution can help make breast cancer a disease of the past.

Code 406, California Firefighters' Memorial Voluntary Tax Contribution Fund – Contributions will be used for the repair and maintenance of the California Firefighters' Memorial on the grounds of the State Capitol, ceremonies to honor the memory of fallen firefighters and to assist surviving loved ones, and for an informational guide detailing survivor benefits to assist the spouses/RDPs and children of fallen firefighters.

Code 407, Emergency Food for Families Voluntary Tax Contribution Fund – Contributions will be used to help local food banks feed California's hungry. Your contribution will fund the purchase of much-needed food for delivery to food banks, pantries, and soup kitchens throughout the state. The State Department of Social Services will monitor its distribution to ensure the food is given to those most in need.

Code 408, California Peace Officer Memorial Foundation Voluntary

Tax Contribution Fund — Contributions will be used to preserve the memory of California's fallen peace officers and assist the families they left behind. Since statehood, over 1,300 courageous California peace officers have made the ultimate sacrifice while protecting law-abiding citizens. The non-profit charitable organization, California Peace Officers' Memorial Foundation, has accepted the privilege and responsibility of maintaining a memorial for fallen officers on the State Capitol grounds. Each May, the Memorial Foundation conducts a dignified ceremony honoring fallen officers and their surviving families by offering moral support, crisis counseling, and financial support that includes academic scholarships for the children of those officers who have made the supreme sacrifice. On behalf of all of us and the law-abiding citizens of California, thank you for your participation.

Code 410, California Sea Otter Voluntary Tax Contribution Fund – The California Coastal Conservancy and the Department of Fish and Wildlife will each be allocated 50% of the contributions. Contributions allocated to the California Coastal Conservancy will be used for research, science, protection, projects, or programs related to the Federal Sea Otter Recovery Plan or improving the nearshore ocean ecosystem, including, program activities to reduce sea otter mortality. Contributions allocated to the Department of Fish and Wildlife will be used to establish a sea otter fund within the department's index coding system for increased investigation, prevention, and enforcement action.

Code 413, California Cancer Research Voluntary Tax Contribution Fund – Contributions will be used to conduct research relating to the causes, detection, and prevention of cancer and to expand community-based education on cancer, and to provide prevention and awareness activities for communities that are disproportionately at risk or afflicted by cancer.

Code 422, School Supplies for Homeless Children Voluntary Tax Contribution Fund – Contributions will be used to provide school supplies and health-related products to homeless children.

Code 423, State Parks Protection Fund/Parks Pass Purchase — Contributions will be used for the protection and preservation of California's state parks and for the cost of a Vehicle Day Use Annual Pass valid at most park units where day use fees are collected. The pass is not valid at off-highway vehicle units, or for camping, oversized vehicle, extra vehicle, perperson, or supplemental fees. If a taxpayer's contribution equals or exceeds \$195, the taxpayer will receive a single Vehicle Day Use Annual Pass. Amounts contributed in excess of the parks pass cost may be deducted as a charitable contribution for the year in which the voluntary contribution is made. Any contribution less than \$195 will be treated as a voluntary contribution and may be deducted as a charitable contribution. For more information, go to parks.ca.gov/annualpass/ or email info@parks.ca.gov.

Code 424, Protect Our Coast and Ocean's Voluntary Tax Contribution
Fund – Contributions will be used to provide grants to community
organizations working to protect, restore, and enhance the California
coast and ocean. Contributions will support shoreline cleanups, habitat
restoration, coastal access in provements, and ocean education programs.

Code 425, Keep Arts in Schools Voluntary Tax Contribution Fund – Contributions will be used by the Arts Council for the allocation of grants to individuals or organizations administering arts programs for children in preschool through 12th grade.

Code 431, Prevention of Animal Homelessness and Cruelty Voluntary Tax Contribution Fund — Contributions will be used to provide funding to programs designed to prevent and eliminate animal homelessness and cruelty, research that explores novel approaches to preventing and eliminating pet homelessness, and the prevention, investigation, and prosecution of animal cruelty and neglect.

Code 438, California Senior Citizen Advocacy Voluntary Tax
Contribution Fund – Contributions will be used to conduct the sessions
of the California Senior Legislature and to support its ongoing activities
on behalf of older persons.

**Code 439, Native California Wildlife Rehabilitation Voluntary Tax Contribution Fund** – Contributions will be used to support the recovery and rehabilitation of injured, sick, or orphaned native wildlife, and conservation education.

Code 440, Rape Kit Backlog Voluntary Tax Contribution Fund – Contributions will be used for DNA testing in the processing of rape kits.

Code 444, Suicide Prevention Voluntary Tax Contribution Fund — Contributions will be used to support crisis centers located in the state that are active members of the National Suicide Prevention Lifeline, with priority given to those crisis centers located in rural and desert communities.

**Code 445**, **Mental Health Crisis Prevention Voluntary Tax Contribution Fund** – Contributions will be used to fund the Crisis Intervention Team program that trains peace officers to assist and engage safely with persons living with mental illness.

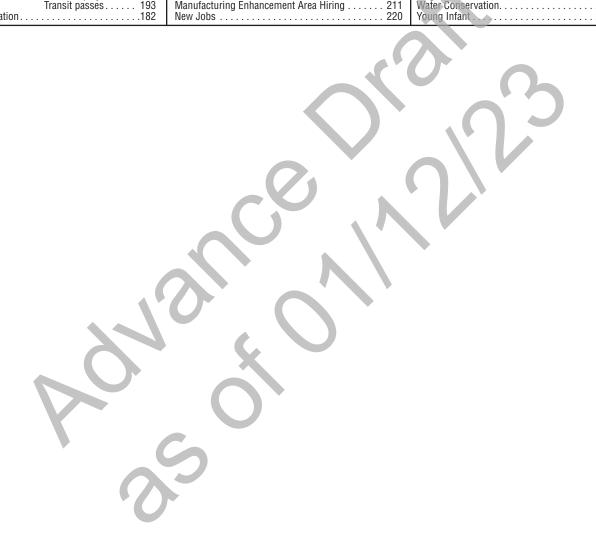
Code 446, California Community and Neighborhood Tree Voluntary
Tax Contribution Fund — Contributions will be used to support the
Department of Forestry and Fire Protection's grant program for urban
forest management activities under the California Urban Forestry
Act of 1978. This program focuses on bringing trees to communities
that are disadvantaged or lack government infrastructure needed to enter
into and support urban tree planting and care agreements.

# **CREDIT CHART**

Credit Name	Code	Description	
California Competes Tax – FTB 3531	233	The credit, which is allocated and certified by the California Competes Tax Credit Committee, is available for businesses that want to come to California or to stay and grow in California.  Website: business.ca.gov	
California Motion Picture and Television Production – FTB 3541	223	For taxable years beginning on or after January 1, 2011, the <b>original</b> credit is allocated and certific by the California Film Commission, and is available for qualified production expenditures attributal to a qualified motion picture, an independent film, or a TV series that relocates to California. Website: <b>film.ca.gov</b>	
Child Adoption Costs – See worksheet in the Special Credits and Nonrefundable Credits section	197	50% of qualified costs in the year an adoption is ordered	
Child and Dependent Care Expenses – FTB 3506 See instructions in the Special Credits and Nonrefundable Credits section	232	Similar to the federal credit except that the California credit amount is based on a specified percentage of the federal credit.	
College Access Tax – FTB 3592	235	The credit, which is allocated and certified by the California Educational Facilities Authority, is available for taxpayers who contribute to the College Access Tax Credit Fund.  Website: treasurer.ca.gov/cefa	
Dependent Parent – See instructions in the Special Credits and Nonrefundable Credits section	173	Must use married/RDP filing separately status and have a dependent parent	
Disabled Access for Eligible Small Businesses – FTB 3548	205	Similar to the federal credit but limited to \$125 based on 50% of qualified expenditures that do not exceed \$250	
Donated Agricultural Products Transportation – FTB 3547	204	50% of the costs paid or incurred for the transportation of agricultural products donated to nonprofit charitable organizations	
Earned Income Tax – FTB 3514	None	This refundable credit is similar to the federal Earned Income Credit (EIC) but with different income limitations.	
Foster Youth Tax – FTB 3514	None	This refundable credit is available to taxpayers who also qualify for the California Earned Income Tax Credit (EITC), age 18 to 25, and were in foster care while 13 years of age or older.	
Young Child Tax – FTB 3514	None	This refundable credit is available to 'axpayers who also qualify for the California EITC or who would otherwise have been allowed the California EITC but that they have earned income of zero dollars or less, and who have at least one qualifying child who is younger than six years old as of the last day of the taxable year.	
Enhanced Oil Recovery – FTB 3546	203	One third of the similar federal credit and limited to qualified enhanced oil recovery projects located within California.	
Homeless Hiring Tax – FTB 3831	244	The credit is available to qualified taxpayers that hire eligible individuals. Employers must obtain a <b>certification</b> of individual's homeless status from an organization that works with the homeless and must receive a <b>tentative credit reservation</b> for that employee from the FTB.	
Joint Custody Head of Household – See worksheet in the Special Credits and Nonrefundable Credits section	170	30% of tax up to \$556 for taxpayers who are single or married/RDP filing separately, who have a child and meet the support test	
Low-Income Housing – FTB 3521	172	Similar to the federal credit but limited to low-income housing in California	
Natural Heritage Preservation – FTB 3503	213	55% of the fair market value of any qualified contribution of property donated to the state, any local government, or any nonprofit organization designated by a local government.	
New California Motion Picture and Television Production – FTB 3541	237	For taxable years beginning on or after January 1, 2016, the new credit is allocated and certified by the California Film Commission, and is available for qualified production expenditures attributable to a qualified motion picture, an independent film, or a TV series that relocates to California.  Website: film ca.gov	
New Donated Fresh Fruits or Vegetables – FTB 3814	238	15% of the qualified value of the donated fresh fruits, vegetables, or other qualified donated items made to California food banks, based on weighted average wholesale price	
New Employment – FTB 3554	234	The credit is available for a taxpayer that hires a full-time employee and pays or incurs wages in a designated census tract or economic development area, and receives a <b>tentative credit reservation</b> for that full-time employee.	
Nonrefundable Renter's - See Nonrefundable Renter's Credit Qualification Record in this booklet	None	For California residents who paid rent for their principal residence for at least 6 months in 2022 and whose AGI does not exceed a certain limit	
Other State Tax – Schedule S Pass-Through Entity Elective Tax – FTB 3804-CR	187 242		
Prior Year Alternative Minimum Tax – FTB 3510	188	Must have paid alternative minimum tax in a prior year and have no alternative minimum tax liability in 2022	
Prison Inmate Labor – FTB 3507 Program 3.0 California Motion Picture and Television Production – FTB 3541	162 239	10% of wages paid to prison inmates  For taxable years beginning on or after January 1, 2020, the new credit is allocated and certified by the California Film Commission, and is available for qualified production expenditures attributable to a qualified motion picture, an independent film, or a TV series that relocates to California. Website: film.ca.gov	
Research – FTB 3523	183	Similar to the federal credit but limited to costs for research activities in California	
Senior Head of Household – See worksheet in the Special Credits and Nonrefundable Credits section	163	2% of taxable income up to \$1,695 for seniors who qualified for head of household in 2020 or 2021 and whose qualifying individual died during 2020 or 2021	
Soundstage Filming Tax – FTB 3541	245	For taxable years beginning on or after January 1, 2022, the <b>newest</b> credit is allocated and certified by the California Film Commission, and is available for qualified production expenditures attributable to a qualified motion picture, an independent film, or a TV series that is produced in California at a certified studio construction project and by a qualified taxpayer that provides a diversity workplan that is approved by the California Film Commission. Website: <b>film.ca.gov</b>	

(continued on next page)

Credit Name		Code Description				
State Historic Rehab	ilitation Tax – FTB 3835	243	The credit, which is allocated by the California Tax Credit Allocation Committee, is for the rehabilitation of certified historic structures and for individual taxpayers, a qualified residence. Website: ohp.parks.ca.gov			
Repealed Credits:	if you have an unused carryover av and Credit Limitations – Nonreside carryover to future years. For EZ, L	dates for the credits listed below have passed. However, these credits had carryover provisions. You may claim these credits only unused carryover available from prior years. If you are not required to complete Schedule P (540NR), Alternative Minimum Tax litations – Nonresidents or Part-Year Residents, get form FTB 3540, Credit Carryover and Recapture Summary, to figure your credit liture years. For EZ, LAMBRA, MEA or TTA credit carryovers, get form FTB 3805Z, form FTB 3807, form FTB 3808, or form FTB 3809. Of the complete form FTB 3807 is and Publications.				
Commercial Solar El Commercial Solar Er Community Develop Investment Donated Fresh Fruits Employer Childcare Employer Childcare Employee Ridesharir Employer Ridesharir	ectric System	Enterprise Environm Farmwork Local Age Hiring Local Age Sales o Low-Emis Main Stre Manufacti	2 Zone Hiring 176 2 Zone Sales or Use Tax 176 ental Tax. 218 ter Housing 207 ncy Military Base Recovery Area 198 ncy Military Base Recovery Area 198 r Use Tax 198 sion Vehicles 160 et Small Business Tax 240 et Small Business Tax II 241 uring Enhancement Area Hiring 211	Orphan Drug         185           Political Contributions         184           Recycling Equipment         174           Residential Rental & Farm Sales         186           Ridesharing         171           Salmon & Steelhead Trout Habitat         200           Solar Energy         180           Solar Pump         179           Targeted Tax Area Hiring         210           Targeted Tax Area Sales or Use Tax         210           Water Conservation         178           Young Infant         161		



# **Frequently Asked Questions**

(Go to ftb.ca.gov for more frequently asked questions.)

# What if I can't file by April 18, 2023, and I think I owe tax?

You must pay 100% of the amount you owe by April 18, 2023, to avoid interest and penalties. If you cannot file because you have not received all your federal Form(s) W-2, estimate the amount of tax you owe by completing form FTB 3519, Payment for Automatic Extension for Individuals. Mail it to the FTB with your payment by April 18, 2023, or pay online at ftb.ca.gov/pay. Then, when you receive all your federal Forms W-2, complete and mail your tax return by October 16, 2023, (you must use Form 540NR). Also, see "Interest and Penalties" section for information regarding a one-time timeliness penalty abatement.

#### I never received a federal Form W-2. What should I do?



If not all your federal Forms W-2 were received by January 31, 2023, contact your employer. Only an employer issues or corrects a federal Form W-2. For more information, 204 call 800.338.0505, follow the recorded instructions and enter code 204 when instructed.

If you cannot get a copy of your federal Form W-2, complete form FTB 3525. Go to **ftb.ca.gov/forms** or see "Where To Get Income Tax Forms and Publications." For online wage and withholding information, go to ftb.ca.gov and login or register for MyFTB.

# 3. How can I get help?

Throughout California more than 1,200 sites provide trained volunteers offering free help during the tax filing season to persons who need to file simple federal and state income tax returns. Many military bases also provide this service for members of the U.S. Armed Forces. Go to ftb.ca.gov and search for vita to find a list of participating locations or call the FTB at 800.852.5711 to find a location near you.

# What do I do if I can't pay what I owe with my 2022 tax return?

Pay as much as possible when you file your tax return. If unable to pay your tax in full with your tax return, make a request for monthly payments. However, interest accrued and an underpayment penalty may be charged on the tax not paid by April 18, 2023, even if your request for monthly payments is approved. To make monthly payments, complete form FTB 3567, Installment Agreement Request, online or mail it to the address on the form. Do not mail it with your tax return.



The Installment Agreement Request might not be processed and approved until after your tax return is processed, and you may receive a bill before you receive approval of your request.

To order this form, go to fth.ca.gov/forms or call 800.338.0505, follow the recorded instructions and enter code 949 when instructed



For information on how to pay by credit card, go to ftb.ca.gov/pay, or call 800.338.0505, follow the recorded 610 instructions and enter code 610 when instructed.

#### Is direct deposit safe?

Direct deposit is safe and convenient. To have your refund directly deposited into your bank account, fill in the account information on Form 540NR, Side 5, line 126 and line 127. Fill in the routing and account numbers and indicate the account type

#### How can I check on the status of my refund?

Go to ftb.ca.gov and search for refund status. You will need your social security number (SSN) or individual taxpayer identification number (ITIN) and the refund amount from your tax return.

You can also call our automated phone service.

#### 7. I discovered an error on my tax return. What should I do?



If you discover an error on your California income tax return, after you filed it (paper or e-file), file an amended Form 540NR and attach Schedule X, California Explanation of Amended Return Changes, to correct your previously filed tax return. Get Schedule X at ftb.ca.gov/forms or call 800.338.0505, follow the recorded instructions and enter code 908 when instructed.

# 8. The IRS made changes to my federal tax return. What should I do?

If your federal income tax return is examined and changed by the IRS and you owe additional tax, report these changes to the FTB within six months of the date of the final federal determination. If the changes the IRS made result in a refund due for California, claim a refund within two years of the date of the final federal determination. File an amended Form 540NR and Schedule X to correct your previously filed income tax return and mail them to the following address, as applicable:

Without payment

FRANCHISE TAX BOARD PO BOX 942840 **SACRAMENTO CA 94240-0001** 

With payment

FRANCHISE TAX BOARD PO BOX 942867 SACRAMENTO CA 92467-0001

Or send a copy of the federal changes to:

ATTN RAR/VOL MS F310 FRANCHISE TAX BOARD PO BOX 1998 RANCHO CORDOVA CA 95741-1998

Or fax the information to 916.843.2269.

If you have any questions relating to the IRS audit adjustments, call 916.845.4028.

For general tax information or questions, call 800.852.5711.

Regardless of which method you use to notify the FTB, you must include a copy of the final federal determination along with all data and schedules on which the federal adjustment was based. Get FTB Pub. 1008, Federal Tax Adjustments and Your Notification Responsibilities to California, for more information. Go to ftb.ca.gov/forms or see "Order Forms and

File an amended Form 540NR and Schedule X only if the change affected your California tax liability.

#### How long should I keep my tax information?

Requests for information from you regarding your California income tax return usually occurs within the California statute of limitations period, which is usually the later of four years from the due date of the tax return or four years from the file date of the tax return. (**Exception:** An extended statute of limitations period may apply for California or federal tax returns that are related to or subject to a federal audit.)

Keep a copy of your tax return and the records that verify the income. deductions, adjustments, or credits reported on your return. Some records should be kept longer. For example, keep property records as long as needed to figure the basis of the property or records needed to verify carryover items (i.e., net operating losses, capital losses, passive losses, casualty losses, etc.) or records needed to track deferred gains on a 1031 exchange.

# 10. I will be moving after I file my tax return. How do I notify the FTB of mv new address?

Go to ftb.ca.gov and login or register for MyFTB or call 800.852.5711 and follow the recorded instructions to report a change of address. You may also use form FTB 3533, Change of Address for Individuals. This form is available at ftb.ca.gov/forms. If you change your address online or by phone, you do not need to file form FTB 3533.

After filing your tax return, report a change of address to us for up to four years, especially if you leave the state and no longer have a requirement to file a California tax return.

# 11. Are all domestic partners required to file joint or separate tax returns?

No, only domestic partners who are registered with the California Secretary of State are required to file using the married/RDP filing jointly or married/RDP filing separately filing status.

Owe Money? Web Pay lets you pay online, so you can schedule it and forget it! Go to ftb.ca.gov/pay for more information.

# Additional Information

# **California Sales and Use Tax**

In general, the purchase of goods outside California that are brought into the state for storage, use, or other consumption may be subject to use tax. The use tax rate is the same as the sales tax rate in effect where the goods will be stored, used, or consumed; usually your residence address. The tax is based on the purchase price of the goods.

- If you purchased goods from an out-of-state retailer (such as a mail order firm) and sales tax would have been charged if you purchased the goods in California, you may owe the use tax on your purchase if the out-of-state retailer did not collect the California tax.
- If you traveled to a foreign country and brought goods home with you, the use tax will be based on the purchase price of the goods you listed on your U.S. Customs Declaration after deduction of the \$800 per individual exemption allowable by law within any 30-day period. This deduction does not apply to goods sent or shipped to California by common carrier.

You should report and pay your use tax directly to the California Department of Tax and Fee Administration by going to their website at **cdtfa.ca.gov**.

If you file a federal Schedule C (Form 1040), Profit or Loss From Business, with your federal income tax return and are in the business of selling tangible personal property, you may be required to obtain a seller's permit with the California Department of Tax and Fee Administration. If you do not sell tangible personal property, but you have at least \$100,000 in business gross receipts, you may be required to register with the California Department of Tax and Fee Administration to report use tax.

If you have any questions concerning the taxability of a purchase, or want information about obtaining a seller's permit, or registering to report use tax, go to the California Department of Tax and Fee Administration's website at **cdtfa.ca.gov** or call their Customer Service Center at 1.800.400.7115 (CRS:711) (for hearing and speech disabilities). Income tax information is not available at these numbers.

# **Collection Fees**

The FTB is required to assess collection and filing enforcement cost recovery fees on delinquent accounts.

# **Deceased Taxpayers**

A final tax return must be filed for a person who died in 2022 if a tax return normally would be required. The administrator or executor, if one is appointed, or beneficiary must file the tax return. Print "deceased" and the date of death next to the taxpayer's name at the top of the tax return.

If you are a surviving spouse/RDP and no administrator or executor has been appointed, file a joint tax return if you did not remarry or entered into another registered domestic partnership during 2022. Indicate next to your signature that you are the surviving spouse/RDP.

You may also file a joint tax return with an administrator or executor acting on behalf of the deceased taxpayer.

If you file a tax return and claim a refund due to a deceased taxpayer, you are certifying under penalty of periory either that you are the legal representative of the deceased taxpayer's estate (in this case, attach certified copies of the letters of administration or letters test mentary) or that you are entitled to the refund as the deceased's surviving relative or sole beneficiary under the provisions of the California Probate Code. You must also attach a copy of federal Form 1310, Statement of Person Claiming Refund Due a Deceased Taxpayer, and a copy of the death certificate when you file a tax return and claim a refund due.

# **Innocent Joint Filer Relief**

If you file a joint tax return, both you and your spouse/RDP are generally responsible for paying the tax and any interest or penalties due on the tax return. However, you may qualify for relief of payment on all or part of the balance as an innocent joint filer. For more information, get form FTB 705, Innocent Joint Filer Relief Request, at **ftb.ca.gov/forms** or call 916.845.7072, Monday – Friday between 8 a.m. to 5 p.m., except holidays.

# **Requesting a Copy of Your Tax Return**

The FTB keeps personal income tax returns for three and one-half years from the original due date. To obtain a copy of your tax return, write a letter or complete form FTB 3516, Request for Copy of Personal Income or Fiduciary Tax Return. In most cases, a \$20 fee is charged for each taxable year you request. However, no charge applies for victims of a designated California or federal disaster, or if you request copies from a field office that assisted you in completing your tax return. See "Order Forms and Publications."

# **Local Benefits**

You cannot deduct the amounts you pay for local benefits that apply to property in a limited area (construction of streets, sidewalks, or water and sewer systems). You must look at your real estate tax bill to determine if any nondeductible itemized charges are included in your bill. For more information, get federal Pub. 17, Your Federal Income Tax—For Individuals, Chapter 11.

# **Vehicle License Fees for Federal Schedule A**

On your federal Schedule A (Form 1040), Itemized Deductions, you may deduct the California motor vehicle license fee listed on your Vehicle Registration Billing Notice from the Department of Motor Vehicles. The other fees listed on your billing notice such as registration fee, weight fee, and county fees are not deductible.

# **Voting Is Everybody's Business**

To register to vote in California, you must be

- A United States citizen and a resident of California,
- 18 years old or older on Election Day,
- Not currently in state or federal prison or on parole for the conviction of a felony, and
- Not currently found mentally incompetent to vote by a court.

Pre-register at 16. Vote at 18. Voter pre-registration is now available for 16 and 17 year olds who otherwise meet the voter registration eligibility requirements. California youth who pre-register to vote will have their registration become active once they turn 18 years old.

If you wish to receive a paper Voter Registration or Pre-Registration Application, call the California Secretary of State's Voter Hotline at **800-345-VOTE** or simply register online at **RegisterToVote.ca.gov**. For more information about how and when to register to vote, visit **sos.ca.gov/elections**.

It's Your Right... Register and Vote

# If You File Electronically

If you e-file your tax return, make sure all the amounts entered on the paper copy of your California tax return are correct before you sign form FTB 8453, California e-file Return Authorization for Individuals, or form FTB 8879, California e-file Signature Authorization for Individuals. If you are requesting direct deposit of a refund, make sure that your account and routing information is correct. Your tax return can be transmitted to the FTB by your preparer or e-file service only after you sign form FTB 8453 or FTB 8879. The preparer or e-file service must provide you with:

- A copy of form FTB 8453 or FTB 8879.
- Any original California Forms 592-B, 593, and federal Forms W-2, 1099-G, and other Form(s) 1099.
- A paper copy of your California tax return showing the data transmitted to the FTB.

You cannot retransmit an e-filed tax return once we have accepted the original. You can correct an error by filing an amended Form 540NR and Schedule X to correct your previously filed tax return.

# **Instructions for Filing a 2022 Amended Return**

# **Important Information**

**Protective Claim** – If you are filing a claim for refund for a taxable year where an audit is being conducted by another state's taxing agency. litigation is pending or where a final determination by the IRS is pending, check box a for "Protective claim for refund" on Schedule X, Part II, line 1. Specify the pending litigation or reference to the federal determination on Part II, line 2 so we can properly process your claim.

Military Compensation – If you are filing an amended return to exclude military compensation as a result of the federal Servicemembers Civil Relief Act (P.L. 108-189), check box k for "Military HR 100" on Schedule X, Part II, line 1. In addition, attach a copy of your military Form W-2, Wage and Tax Statement, revised Schedule CA (540NR), and any other affected forms or schedules to your amended Form 540NR. If you are amending a taxable year for which the normal statute of limitations (SOL) has expired, attach a statement explaining why the SOL is still open. If the SOL is open because of military service in a combat zone or outside the United States, attach copies of any documents that show when you served in a combat zone or overseas. Beginning in 2009, the federal Military Spouses Residency Relief Act may affect the California income tax filing requirements for spouses of military personnel. For additional information, get FTB Pub. 1032.

**Do not** attach your previously filed return to your amended return.

**Do not** file an amended return to correct your SSN, name, or address. instead, call or write to us. See "Contacting the Franchise Tax Board" for more information.

Amount You Want Applied To Your 2023 Estimated Tax – Enter zero on amended Form 540NR, line 102 and get the instructions for Schedule X for the actual amount you want applied to your 2023 estimated tax.

**Voluntary Contributions** – You cannot amend voluntary contributions. Enter the amount from your original return.

**Direct Deposit** – You can now use direct deposit on your amended return.

When filing an amended return, only complete the amended Form 540NR through line 125. Next complete the Schedule X. The amount from Schedule X. line 11 is your additional refund amount. This amount will be carried over to your amended Form 540NR and will be entered on line 126 and line 127. The total of the amended Form 540NR, line 126 and line 127 must equal the total amount of your refund on Schedule X, line 11. If the total of the amended Form 540NR, line 126 and line 127 do not equal Schedule X, line 11, the FTB will issue a paper check.

Dependent Exemption Credit with No ID - For taxable years beginning on or after January 1, 2018, taxpayers claiming a dependent exemption credit for a dependent who is ineligible for an SSN and a federal ITIN may provide alternative information to the FTB to identify the dependent. To claim the dependent exemption credit, taxpayers complete form FTB 3568, attach the form and required documentation to their tax return, and write "no id" in the SSN field of line 10. Dependents, on Form 540NR. For each dependent being claimed that does not have an SSN and an ITIN, a form FTB 3568 must be provided along with supporting documentation.

If you are amending a return beginning with taxable year 2018 to claim the dependent exemption credit, complete an amended Form 540NR, and write "no id" in the SSN field on the Dependents line, and attach Schedule X. To complete Schedule X, check box m for "Other" on Part II, line 1, and write the explanation "Claim dependent exemption credit with no id and form FTB 3568 is attached" on Part II, line 2. Make sure to attach form FTB 3568 and the required supporting documents in addition to the amended return and Schedule X. If you do not claim the dependent exemption credit on the original 2022 tax return, you may amend the 2022 tax return following the same procedures used to amend your previous year amended tax returns beginning with taxable year 2018. For more information, get FTB Notice 2021-01.

# **Purpose**

Use Form 540NR to amend your original or previously filed California nonresident or part-year resident income tax return. If the FTB adjusted your return, you should use the amounts as adjusted by the FTB. Check the box at the top of Form 540NR indicating AMENDED return and follow the instructions. Submit the completed amended Form 540NR and Schedule X along with all required schedules and supporting forms.

# When to File

Generally, if you filed federal Form 1040-X, Amended U.S. Individual Income Tax Return, file an amended California tax return within six months unless the changes do not affect your California tax liability. File an amended return only after you have filed your original or previously filed California tax return

#### California Statute of Limitations

Original tax return was filed on or before April 15th: If you are making a claim for refund, file an amended tax return within four years from the original due date of the tax return or within one year from the date of overpayment, whichever period expires later.

Original tax return was filed within the extension period (April 15th -October 15th): If you are making a claim for refund, file an amended tax return within four years from the date the original tax return was filed or within one year from the date of overpayment, whichever period expires

Original tax return was filed after October 15th: If you are making a claim for refund, file an amended tax return within four years from the original due date of the tax return (April 15th) or within one year from the date of overpayment, whichever period expires later.

If you are filing your amended tax return after the normal statute of limitation period (four years after the due date of the original tax return), attach a statement explaining why the normal statute of limitations does not apply.

If you are filing your amended return in response to a billing notice you received, you will continue to receive billing notices until your amended tax return is accepted. You may file an informal claim for refund even though the full amount due including tax, penalty, and interest has not yet been paid. After the full amount due has been paid, you have the right to appeal to the Office of Tax Appeals at ota.ca.gov or to file suit in court if your claim for refund is disallowed.

To file an informal claim for refund, check box I for "Informal claim" on Schedule X, Part II, line 1 and mail the claim to:

FRANCHISE TAX BOARD PO BOX 942840 SACRAMENTO CA 94240-0040

#### **Financially Disabled Taxpayers**

The statute of limitations for filing claims for refunds is suspended during periods when a taxpayer is "financially disabled." You are considered "financially disabled" when you are unable to manage your financial affairs due to a medically determinable physical or mental impairment that is deemed to be either a terminal impairment or is expected to last for a continuous period of not less than 12 months. You are not considered "financially disabled" during any period that your spouse/RDP or any other person is legally authorized to act on your behalf on financial matters. For more information, get form FTB 1564, Financially Disabled – Suspension of the Statute of Limitations.

# **Federal Notices**

If you were notified of an error on your federal income tax return that changed your AGI, you may need to amend your California income tax return for that year.

If the IRS examines and changes your federal income tax return, and you owe additional tax, report these changes to the FTB within six months. You do not need to inform the FTB if the changes do not increase your California tax liability. If the changes made by the IRS result in a refund due, you must file a claim for refund within two years. Use an amended Form 540NR and Schedule X to make any changes to your California income tax returns previously filed.

Include a copy of the final federal determination, along with all underlying data and schedules that explain or support the federal adjustment.

**Note:** Most penalties assessed by the IRS also apply under California law. If you are including penalties in a payment with your amended tax return, see Schedule X, line 8a instructions.

# **Children With Investment Income**

If your child was required to file form FTB 3800, Tax Computation for Certain Children with Unearned Income, and your taxable income has changed, review your child's tax return to see if you need to file an amended tax return. Get form FTB 3800 for more information.

# **Contacting the Franchise Tax Board**

If you have not received a refund within six months of filing your amended return, do not file a duplicate amended return for the same year. For information on the status of your refund, you may write to:

FRANCHISE TAX BOARD PO BOX 942840 SACRAMENTO CA 94240-0040

For telephone assistance, see General Phone Service at the end of this booklet.

# **Filing Status**

Your filing status for California must be the same as the filing status you used on your federal income tax return, unless you are in an RDP. If you are an RDP and file single for federal, you must file manied/RDP filing jointly or married/RDP filing separately for California. If you entered into a same-sex marriage, your filing status for California would generally be the same as the filing status that was used for federal. If you are a same-sex married individual or an RDP and file head of household for federal, you may file head of household for California only if you meet the requirements to be considered unmarried or considered not in a registered domestic partners up.

**Exception for Filing a Separate Tax Return** – A married couple who filed a joint federal tax return may file separate state tax returns if either spouse was either of the following:

- An active member of the United States armed forces or any auxiliary military branch) during the year being amended.
- A nonresident for the entire year and had no income from California sources during the year being amended.

**Changing Your Filing Status** – If you changed your filing status on your federal amended tax return, also change your filing status for California unless you meet one of the exceptions listed above.

Married/RDP Filing Jointly to Married/RDP Filing Separately – You cannot change from married/RDP filing jointly to married/RDP filing separately after the due date of the tax return.

**Exception:** A married couple who meets the "Exception for Filing a Separate Tax Return" shown above may change from joint to separate tax returns after the due date of the tax return.

Filing Separate Tax Returns to Married/RDP Filing Jointly — If you or your spouse/RDP (or both of you) filed a separate tax return, you generally can change to a joint tax return any time within four years from the original due date of the separate tax return(s). To change to a joint tax return, you and your spouse/RDP must have been legally married or in an RDP on the last day of the taxable year.

To amend from separate tax returns to a joint tax return, follow Form 540NR instructions to complete only one amended tax return. Both you and your spouse/RDP must sign the amended joint tax return.



# THIS PAGE INTENTIONALLY LEFT BLANK



# THIS PAGE INTENTIONALLY LEFT BLANK



# 2022 Instructions for Schedule CA (540NR)

California Adjustments — Nonresidents or Part-Year Residents

References in these instructions are to the Internal Revenue Code (IRC) as of January 1, 2015, and the California Revenue and Taxation Code (R&TC).

# **What's New**

Small Business and Nonprofit COVID-19 Supplemental Paid Sick Leave **Relief Grant** – For taxable years beginning on or after January 1, 2021, and before January 1, 2030, California law allows an exclusion from gross income for grant allocations received by a taxpayer pursuant to the California Small Business and Nonprofit COVID-19 Supplemental Paid Sick Leave Relief Grant Program that is established by Section 12100.975 of the Government Code. For more information, see Schedule CA (540NR), California Adjustments — Nonresidents or Part-Year Residents, specific line instructions in Part II, Section B, line 8z and Revenue and Taxation Code (R&TC) Section 17158.

Turf Replacement Water Conservation Program – For taxable years beginning on or after January 1, 2022, and before January 1, 2027, California law allows an exclusion from gross income for any amount received as a rebate, voucher, or other financial incentive issued by a public water system, as defined, local government, or state agency for participation in a turf replacement water conservation program. For more information, see Schedule CA (540NR) specific line instructions in Part II, Section B, line 8z and R&TC Section 17138.2.

Fire Victims Trust Exclusion – For taxable years beginning before January 1, 2028, California law allows a qualified taxpayer an exclusion from gross income for any amount received from the Fire Victims Trust, established pursuant to the order of the United States Bankruptcy Court for the Northern District of California dated June 20, 2020, case number 19-30088, docket number 8053. If a qualified taxpayer included income for an amount received from the Fire Victims Trust in a prior taxable year, the taxpayer can file an amended tax return for that year. If the normal statute of limitations has expired, the taxpayer must file a claim by September 29, 2023. For more information, see Schedule CA (540NR) specific line instructions in Part II, Section B, line 8z and R&TC Section 17138.5.

Thomas and Woolsey Wildfires Exclusion – For taxable years beginning before January 1, 2027, California law allows a qualified taxpayer an exclusion from gross income for any amount received in a settlement from Southern California Edison for claims relating to the 2017 Thomas Fire or the 2018 Woolsey Fire. If a qualified taxpayer included income for an amount received from these settlements in a prior taxable year, the taxpayer can file an amended tax return for that year. If the normal statute of limitations has expired, the taxpayer must file a claim by September 29, 2023. For more information, see Schedule CA (540NR) specific line instructions in Part II, Section B, line 8z and R&TC Section 17138.6.

Middle Class Tax Refund - The California Middle Class Tax Refund is a one-time payment issued to provide relief to qualified recipients. California excludes this payment from gross income. For more information, see Schedule CA (540NR) specific line instructions in Part II, Section B, line 8z.

Repeal of Net Operating Loss Suspension – For the 2022 taxable year, the net operating loss suspension has been repealed. For more information, see R&TC Section 17276.23 and get form FTB 3805V, Net Operating Loss (NOL) Computation and NOL and Disaster Loss Limitations -Individuals, Estates, and Trusts.

Reporting Requirements - Taxpayers may need to file form FTB 4197 Information on Tax Expenditure Items, with the Franchise Tax Board (FTB) to report tax expenditure items as part of the FTB's annual reporting requirements under R&TC Section 41. To determine if you have an R&TC Section 41 reporting requirement, see the R&TC Section 41 Reporting Requirements section in 540NR, Nonresident or Part-Year Resident Booklet, or get form FTB 4197.

# **General Information**

In general, for taxable years beginning on or after January 1, 2015, California law conforms to the Internal Revenue Code (IRC) as of January 1, 2015. However, there are continuing differences between California and federal law. When California conforms to federal tax law changes, we do not always adopt all of the changes made at the federal level. For more information, go to ftb.ca.gov and search for conformity. Additional information can be found in FTB Pub. 1001, Supplemental Guidelines to California Adjustments, and the Business Entity tax booklets.

The instructions provided with California tax forms are a summary of California tax law and are only intended to aid taxpayers in preparing their state income tax returns. We include information that is most useful to the greatest number of taxpayers in the limited space available. It is not possible to include all requirements of the California R&TC in the instructions. Taxpayers should not consider the instructions as authoritative law.

#### Conformity

For updates regarding federal acts, go to ftb.ca.gov and search for conformity.

Federal American Rescue Plan Act (ARPA) of 2021 – The ARPA was enacted on March 11, 2021. In general, the R&TC does not conform to the changes. California taxpayers continue to follow the IRC as of the specified date of January 1, 2015, with modifications.

Expanded Definition of Qualified Higher Education Expenses – For taxable years beginning on or after January 1, 2021, California law conforms to the expanded definition of qualified higher education expenses associated with participation in a registered apprenticeship program and payment on the principal or interest of a qualified education loan under the federal Further Consolidated Appropriations Act, 2020.

Federal Consolidated Appropriations Act (CAA), 2021 – The CAA, 2021, was enacted on December 27, 2020. In general, the R&TC does not conform to the changes under the act. California taxpayers continue to follow the IRC as of the specified date of January 1, 2015, with modifications. California law does not conform to the following federal provisions under the CAA, 2021:

- Exclusion from gross income of emergency financial aid grants made on or after March 27, 2020.
- Temporary elimination of the 50% limitation on the deduction of expenses for food or beverages provided by a restaurant that are paid or incurred after December 31, 2020, and before January 1, 2023.
- Temporary special rules for health and dependent care Flexible Spending Arrangements

California Venues Grant – For taxable years beginning on or after September 1, 2020, and before January 1, 2030, California law allows an exclusion from gross income for grant allocations received by a taxpayer pursuant to the California Venues Grant Program that is administered by the Office of Small Business Advocate (CalOSBA). For more information, see R&TC Section 17158 and Schedule CA (540NR) specific line instructions in Part II, Section B, line 8z.

California Microbusiness COVID-19 Relief Grant – For taxable years beginning on or after January 1, 2020, and before January 1, 2023, California law allows an exclusion from gross income for grant allocations received by a taxpayer pursuant to the California Microbusiness COVID-19 Relief Program that is administered by CalOSBA. For more information, see Schedule CA (540NR) specific line instructions in Part II, Section B, line 8z.

Other Loan Forgiveness – For taxable years beginning on or after January 1, 2019, California law allows an exclusion from gross income for borrowers of forgiveness of indebtedness described in Section 1109(d)(2)(D) of the federal Coronavirus Aid, Relief, and Economic Security (CARES) Act as stated by section 278, Division N of the CAA, 2021. The CAA, 2021, allows deductions for eligible expenses paid for with covered loan amounts. California law conforms to this federal provision, with modifications. For California purposes, these deductions generally do not apply to an ineligible entity. "Ineligible entity" means a taxpayer that is either a publicly-traded company or does not meet the 25% reduction from gross receipts requirements under Section 311 of the CAA, 2021. For more information, see Schedule CA (540NR) specific line instructions in Part II, Section B, line 3 or go to **ftb.ca.gov** and search for **AB 80**.

Shuttered Venue Operator Grant – For taxable years beginning on or after January 1, 2019, California law allows an exclusion from gross income for amounts awarded as a shuttered venue operator grant under the CAA, 2021. The CAA, 2021, allows deductions for eligible expenses paid for with grant amounts. California law conforms to this federal provision, with modifications. For California purposes, these deductions do not apply to an ineligible entity. "Ineligible entity" means a taxpayer that is either a publicly-traded company or does not meet the 25% reduction from gross receipts requirements under Section 311 of Division N of the CAA, 2021. For more information, see Schedule CA (540NR) specific line instructions in Part II, Section B, line 3, or R&TC Section 17158.3.

Income Exclusion for Rent Forgiveness – For taxable years beginning on or after January 1, 2020, and before January 1, 2025, gross income shall not include a tenant's rent liability that is forgiven by a landlord or rent forgiveness provided through funds grantees received as a direct allocation from the Secretary of the Treasury based on the CAA, 2021. For more information, see Schedule CA (540NR) specific line instructions in Part II, Section B, line 8z.

Moving Expense Deduction – For taxable years beginning on or after January 1, 2021, taxpayers should file California form FTB 3913, Moving Expense Deduction, to claim moving expense deductions. Attach the completed form FTB 3913 to Form 540NR, California Nonresident or Part-Year Resident Income Tax Return. For more information, see Schedule CA (540NR) specific line instructions in Part II, Section C, line 14, and get form FTB 3913.

Paycheck Protection Program (PPP) Loans Forgiveness – For taxable years beginning on or after January 1, 2019, California law allows an exclusion from gross income for covered loan amounts forgiven under the federal CARES Act, Paycheck Protection Program and Health Care Enhancement Act, Paycheck Protection Program Flexibility Act of 2020, the CAA, 2021, or the PPP Extension Act of 2021.

Also, the ARPA expands PPP eligibility to include "additional covered nonprofit entities" which includes certain Code 501(c) nonprofit organizations and Internet-only news publishers and Internet-only periodical publishers. California law does not conform to this expansion of PPP eligibility.

The CAA, 2021, allows deductions for eligible expenses paid for with covered loan amounts. California law conforms to this federal provision, with modifications. For California purposes, these deductions do not apply to an ineligible entity. "Ineligible entity" means a taxpayer that is either a publicly traded company or does not meet the 25% reduction from gross receipts requirements under Section 311 of Division N of the CAA, 2021.

For more information, see specific line instructions for Schedule CA (540NR) in Part II, Section B, line 3 or R&TC Section 17131.8 or go to **ftb.ca.gov** and search for **AB 80**.

Advance Grant Amount – For taxable years beginning on or after January 1, 2019, California law conforms to the federal law regarding the treatment for an emergency Economic Injury Disaster Loan (EIDL) grant under the CARES Act or a targeted EIDL advance under the CAA, 2021.

Federal Setting Every Community Up for Retirement Enhancement (SECURE) Act – The SECURE Act was enacted on December 20, 2019. In general, California R&TC does not conform to the changes. California taxpayers continue to follow the IRC as of the specified date of January 1, 2015, with modifications.

**SECURE Act repeal of maximum age 70½** – The SECURE Act repealed the maximum age of 70½ for traditional IRA contributions. California law does not conform to this federal provision. For more information, see Schedule CA (540NR) specific line instructions in Part II, Section C, line 20.

Coronavirus Aid, Relief, and Economic Security (CARES) Act – The CARES Act was enacted on March 27, 2020. In general, California R&TC does not conform to the changes. California taxpayers continue to follow the IRC as of the specified date of January 1, 2015, with modifications. California law does not conform to the following federal provisions under the CARES Act:

- Exclusion for certain employer payment of student loans
- Health-savings account changes

The above list is not intended to be all-inclusive of the federal and state conformities and differences. For more information, see specific line instructions or refer to the R&TC.

Worker Status: Employees and Independent Contractors – Some individuals may be classified as independent contractors for federal purposes and employees for California purposes, which may also cause changes in how their income and deductions are classified. Proposition 22 was operative as of December 16, 2020, and may affect a taxpayer's worker classification. For more information, see Schedule CA (540NR) specific line instructions in Part II, Section A, line 1a; Part II, Section B, line 3; Part II, Section C, line 15 and line 17; and Part III, line 4.

**Rental Real Estate Activities** – For taxable years beginning on or after January 1, 2020, the dollar limitation for the offset for rental real estate activities shall not apply to the low income housing credit program. For more information, see R&TC Section 17561(d)(1). Get form FTB 3801-CR, Passive Activity Credit Limitations, for more information.

Taxpayers Conducting Commercial Cannabis Activity — Beginning in taxable year 2020, California allows individuals and other taxpayers operating under the personal income tax law to claim credits and deduction of business expenses paid or incurred during the taxable year in conducting commercial cannabis activity. Sole proprietors are those that conduct a commercial cannabis activity that is licensed under California Medicinal and Adult-Use Cannabis Regulation and Safety Act (CA MAUCRSA). For more information, see Schedule CA (540NR) specific line instructions in Part II, Section B, line 3, and get form FTB 4197.

Excess Business Loss Limitation – The CARES Act made amendments to IRC Section 461(I) by eliminating the excess business loss limitation of noncorporate taxpayers for taxable year 2020 and retroactively removing the limitation for taxable years 2018 and 2019. California law does not conform to those amendments. Also, California law does not conform to the federal changes in the ARPA and the federal inflation Reduction Act of 2022 that extend the limitation on excess business losses of noncorporate taxpayers for taxable years beginning after December 31, 2020, and ending before January 1, 2029. Complete form FTB 3461, California Limitation on Business Losses, if you are a noncorporate taxpayer and your net losses from all of your trades or businesses are more than \$270,000 (\$540,000 for married taxpayers filing a joint return). For more information, see Schedule CA (540NR) specific line instructions in Part II, Section B, line 8p, and get form FTB 3461.

**Loophole Closure and Small Business and Working Families Tax Relief Act of 2019** – The federal Tax Cuts and Jobs Act (TCJA) signed into law on December 22 2017, made changes to the IRC. California R&TC does not conform to all of the changes. In general, for taxable years beginning on or after January 1, 2019, California conforms to the following TCJA provisions:

- California Achieving a Better Life Experience (ABLE) Program
- Student loan discharged on account of death or disability Federal Deposit Insurance Corporation (FDIC) Premiums
- Excess employee compensation
- Excess business loss

Federal Tax Reform — In general, California R&TC does not conform to all of the changes under the TCJA. For adjustments due to the TCJA, see the specific line instructions for the following items:

- Combat zone extended to Egypt's Sinai Peninsula
- Moving expenses and reimbursements
- · Limitation on deduction of business interest
- Limitation on employer's deduction for fringe benefit expenses
- Limitation on wagering losses
- Sexual harassment settlements
- Global intangible low-taxed income (GILTI) under IRC Section 951A
- Qualified equity grants
- Expanded use of IRC Section 529 account funds
- Living expenses for members of Congress
- Limitation on state and local tax deduction
- Mortgage and home equity indebtedness interest deduction
- Limitation on charitable contribution deduction
- College athletic seating rights
- Casualty or theft loss(es)
- Miscellaneous itemized deductions

Registered Domestic Partners (RDPs) – RDPs will compute their limitations based on the combined federal adjusted gross income (AGI) of each partner's individual tax return filed with the Internal Revenue Service (IRS).

For column A, Part II and Part III, combine each line item of your federal amounts from each partner's individual federal tax return. For more information on RDPs, get FTB Pub. 737, Tax Information for Registered Domestic Partners. The combined federal AGI used to compute limitations is different from the recalculated federal AGI used on Form 540NR, California Nonresident or Part-Year Resident Income Tax Return, line 13. In situations where RDPs have no RDP adjustments, these amounts may be the same.

Military Personnel – Servicemembers domiciled outside of California and their spouses/RDPs may exclude the servicemember's military compensation from gross income when computing the tax rate on nonmilitary income. Requirements for military servicemembers domiciled in California remain unchanged. Military servicemembers domiciled in California must include their military pay in total income. In addition, they must include their military pay as California source income when stationed in California. However, military pay is not California source income when a servicemember is

permanently stationed outside of California. Beginning 2009, the federal Military Spouses Residency Relief Act may affect the California income tax filing requirements for spouses of military personnel. For more information, get FTB Pub. 1032, Tax Information for Military Personnel.

Amended Tax Returns – If you are an active duty military servicemember domiciled outside California and you included your military compensation in income from all sources, you may file an amended tax return for tax years with an open statute of limitations. For more information, get FTB Pub. 1032 and see instructions for amended returns in the 540NR booklet.

Single Member Limited Liability Company (SMLLC) – If you are a single member limited liability company, that is organized or doing business in California, or registered with the California Secretary of State (SOS), you are required to file Form 568, Limited Liability Company Return of Income, pay the annual tax and LLC Fee (if applicable), in addition to filing your tax return. Get Form 568, Limited Liability Company Tax Booklet, for more information.

Part-Year Residents – Complete the Part-Year Resident Worksheet at the end of Schedule CA (540NR) instructions to determine the amounts to enter on Part II, Section A, line 1a through line 7 and Section B, line 1 through line 10,

#### Tips to avoiding common mistakes on this schedule:

- **Column A** Copy the amounts from your federal tax return. Use the (b) amounts on line 2, line 3, line 4, line 5, and line 6, from your federal tax return. Form 1040, U.S. Individual Income Tax Return, line 11, or Form 1040-SR, U.S. Tax Return for Seniors, line 11, should equal Schedule CA (540NR), Part II, line 27, column A.
- Column B (Part II, Section A, Line 1a through Line 7, and Section B, Line 1 through Line 7 and line 9a) – Subtract income that is not taxable to a California resident such as California lottery winnings and social security benefits. Do not use column B to deduct income that was earned while a nonresident of California or from sources outside of California. There must be a difference in state and federal tax law. Generally, if a full-year California resident cannot subtract income in column B, a nonresident or part-year resident may not subtract income in column B.
- Column C (Part II, Section A, Line 1a through Line 7, and Section B, Line 1 through Line 7 and line 9a) – Add income that was not taxed on your federal tax return but is taxable to a California resident, such as foreign income or interest/dividends from non-California municipal bonds.
- **Column D** Combine the columns (column A column B + column C). Part II, line 27, column D, should equal Form 540NR, line 17. The amounts in this column represent income earned from all sources as if you were a full-year California resident, after applying California and federal law differences.
- **Column E** Enter all income from all sources while a resident of California and income from California sources while a nonresident.

# **Purpose**

Use Schedule CA (540NR), California Adjustments – Nonresidents or Part-Year Residents, to determine California taxable income by doing the following:

- Identify the domiciles and current and past residency information.
- Enter the amounts of income and deductions reported on your federal tax
- Adjust the income and deductions reported on your federal tax return for differences in California and federal law.
- Determine the portion of income reported on your federal tax return that was earned or received while you were a California resident.
- Determine the portion of income reported on your federal tax return that was earned or received from California sources while you were a nonresident.
- Determine your allowable standard deduction or itemized deductions.

# **Specific Line Instructions**

# Part I Residency Information

Answer all the questions in this part for you and your spouse/RDP. If a question does not apply, then leave the line blank. For more information, get:

- FTB Pub. 1031, Guidelines for Determining Resident Status
- FTB Pub. 1032, Tax Information for Military Personnel

Use the two letter state abbreviations to complete this section. If you do not know your state abbreviation, visit the United States Postal Service website at **usps.com** for assistance. If you did not reside in the United States or a U.S. Possession, use the code "FC." The code "FC" is the abbreviation for foreign country.

#### Line 2 – Domicile and Military

If you served in the military, your state of domicile is generally the state where you were living when you first entered military service. If you were not in the military, your domicile is the place you consider your permanent home, the place to which you, whenever absent, intend to return.

# Line 6 - The number of days I spent in California

The total number of days in California should include all days in California for any purpose including residency, business, and vacation.

#### Line 7 - I owned a home/property in California

This includes property owned directly or indirectly through a trust or other entity.

Line 8 – Before 2022: I was a California resident for the period of Enter your most recent period of California residency. If you became a nonresident during taxable year 2022, use December 31, 2021 as your end date.

# **Part II Income Adjustment Schedule** Column A — Federal Amounts

Enter all the amounts shown on your federal tax return on the corresponding lines in column A.

If married/RDP filing separately under either exception described in the instructions for Form 540NR, enter in column A the amounts you would have reported on a separate federal tax return. Attach a statement to the tax return showing how the income and expenses were split between you and your spouse/RDP.

Section A, Line 1a through Line 7, and Section B, Line 1 through Line 9a Enter in Section A, line 1a through line 7, and Section B, line 1 through line 9a the same amounts entered on your federal Form 1040, 1040-SR, or 1040-NR, U.S. Nonresident Alien Income Tax Return, line 1a through line 7; and federal Schedule 1 (Form 1040), Additional Income and Adjustments to Income, line 1 through line 9.

#### Line 10 - Total

Combine the amounts in Section A, line 1z through line 7, and Section B, line 1 through line 7, and line 9a, as applicable. Enter the total on line 10. This number should be the same as the amount on federal Form 1040, 1040-SR, or 1040-NR, line 9

Section C, Line 11 through Line 18 and Line 20 through Line 25 Enter the same amounts entered on your federal Schedule 1 (Form 1040), line 11 through line 18 and line 20 through line 25.

#### Line 19a and Line 19b

Enter on line 19a the same amount entered on your federal Schedule 1 (Form 1040), line 19a. Enter on line 19b the social security number (SSN) or individual taxpayer identification number (ITIN) and last name of the person to whom you paid alimony.

Line 26 – Add line 11 through line 23 and line 25.

#### Line 27 - Total

Subtract line 26 from line 10. This amount should be the same as the amount on federal Form 1040, 1040-SR, or 1040-NR, line 11.

# Column B and Column C — Subtractions and Additions

Use these columns to enter subtractions and additions to federal amounts in column A that are necessary because of the differences between California and federal law. Enter all amounts in Section A, line 1a through line 7 and Section B and Section C, line 1 through line 26 as positive numbers unless instructed otherwise.

Do not deduct income that was earned while a nonresident of California or from sources outside of California. There must be a difference in tax law. Generally, if a California resident cannot subtract the income in column B, a nonresident or part-year resident may not subtract income from column B.

If you are a nonresident alien, use column B and column C to adjust federal AGI to include income from all sources, even if you were not required to report it on your federal tax return. California does not have special rules limiting total AGI from all sources to U.S. source or effectively connected income of nonresident aliens.

You may need one of the following FTB publications to complete column B and column C:

- 1001, Supplemental Guidelines to California Adjustments
- 1005, Pension and Annuity Guidelines
- 1031, Guidelines for Determining Resident Status
- 1032, Tax Information for Military Personnel
- 1100, Taxation of Nonresidents and Individuals Who Change Residency

To get forms and publications, go to ftb.ca.gov/forms.

#### Section A - Income

#### Line 1a through Line 1i and Line 1z

Generally, no adjustments are made on these lines. If you did not receive any of the following types of income, make no entry on line 1a through line 1i and line 1z in either column B or column C.

Combat zone foreign earned income exclusion — For taxable years beginning on and after January 1, 2018, California does not conform to the federal foreign earned income exclusion for amounts received by certain U.S. citizens or resident aliens with an abode in the U.S., specifically contractors or employees of contractors supporting the U.S. Armed Forces in designated combat zones. Enter the amount excluded from federal income on Part II, Section B, line 8d, column C.

Native American earned income exemption — California does not tax federally recognized tribal members living in California Indian country who earn income from any federally recognized California Indian country. Military compensation is considered income from reservation sources. Enrolled members who receive reservation sourced per capita income must reside in their affiliated tribe's Indian country to qualify for tax exempt status. Enter on applicable line 1a through line 1h, column B the earnings included in federal income that are exempt for California. Attach form FTB 3504, Enrolled Tribal Member Certification, to Form 540NR. For more information, get form FTB 3504.

**Tax treaty** – If you excluded income exempted by U.S. tax treaties on your federal Form 1040 or 1040-SR (unless specifically exempted for state purposes), enter the excluded amount on applicable line 1a through line 1h, column C.

# a. Total Amount from Federal Form(s) W-2, Box 1

**Employees and independent contractors** – Some taxpayers may be classified as independent contractors for federal purposes and as employees for California purposes. If the taxpayer is classified as an employee for California purposes, enter the amount reported as gross income of the business from federal Schedule C (Form 1040), Profit or Loss from Business, line 7, as wages on line 1a, column C.

Military pay adjustment – Compensation for military service of a servicemember domiciled outside of California is exempt from California tax. It is excluded from AGI from all sources. For more information, get FTB Pub. 1032.

Active duty military servicemembers domiciled outside of California may claim an adjustment for active duty military pay.

To claim the adjustment, write "MPA" to the left of column A or include it according to your software's instructions and enter only the amount of your active duty military pay on line 1a, column B. Exclude this amount from column F

Nonresident compensation of merchant seamen and employees of rail carriers, motor carriers, and air carriers – Exclude the following from gross income: compensation for the performance of duties of certain merchant seamen, rail carriers, motor carriers, and air carriers. Enter the amount included in federal income on line 1a, column B. For more information, get FTB Pub. 1031.

# d. Medicaid Waiver Payments Not Reported on Federal Form(s) W-2

Income exclusion for In-Home Supportive Services (IHSS) supplementary payments — If you are an IHSS provider who received IHSS supplementary payments that were included in federal wages, enter the IHSS supplementary payments on line 1d, column B. IHSS providers only receive a supplementary payment if they paid a sales tax on the IHSS services they provide. The supplementary payment is equal to the sales tax paid plus any increase in the federal payroll withholding paid due to the supplementary payment.

#### h. Other Earned Income

Sick pay received under the Federal Insurance Contributions Act and Railroad Retirement Act – California excludes this item from income. Enter on line 1h, column B the amount of these benefits included in the amount in column A

Ridesharing fringe benefit differences – Under federal law, certain qualified transportation benefits are excluded from gross income. Under the California R&TC, there are no monthly limits for the exclusion of these benefits and California's definitions are more expansive. Enter the amount of ridesharing benefits received and included in federal income on line 1h, column B.

Exclusion for compensation from exercising a California Qualified Stock Option (CQSO) – To claim this exclusion:

- Your earned income is \$40,000 or less from the corporation granting the CQSO.
- The market value of the options granted to you must be less than \$100,000.

- The total number of shares must be 1,000 or less.
- The corporation issuing the stock must designate that the stock issued is a CQSO at the time the option is granted.

If you included in federal income an amount qualifying for this exclusion, enter that amount on line 1h, column B.

**Employer health savings account (HSA) contribution** – Enter the amount of any employer HSA contribution from federal Form W-2, Wage and Tax Statement, box 12, code W on line 1h, column C.

#### i. Nontaxable Combat Pay Election

Combat zone extended to Egypt's Sinai Peninsula – Federal law extended combat zone tax benefits to the Sinai Peninsula of Egypt. California does not conform. Enter the amount of combat pay excluded from federal income on line 1i, column C. Get FTB Pub. 1032 for more information.

#### Line 2 – Taxable Interest

If you did not receive any of the kinds of income listed (within this line instructions), make no entry on this line in either column B or column C.

Enter in column B, the interest that you received from:

- U.S. saving bonds (except for interest from series EE U.S. savings bonds issued after 1989 that qualified for the Education Savings Bond Program exclusion).
- U.S. Treasury Bills, notes, and bonds.
- Any other bonds or obligations of the United States and its territories.
- Interest from Ottoman Turkish Empire settlement payments.
- Interest income from children under age 19 or students under age 24 included on the child's federal tax return and reported on the California tax return by the parent. For more information, get form FTB 3803, Parents' Election to Report Child's Interest and Dividends.

Certain mutual funds pay "exempt-interest dividends." If the mutual fund has at least 50% of its assets invested in tax-exempt U.S. obligations and/or in California or its municipal obligations, that amount of dividend is exempt from California tax. The proportion of dividends that are tax-exempt will be shown on your annual statement or statement issued with federal Form 1099-DIV, Dividends and Distributions. For more information, get FTB Pub. 1001.

Enter in column C, the interest you identified as tax-exempt interest on your federal Form 1040, 1040-SR, or 1040-NR, line 2a; and which you received from:

- The federally exempt interest dividends from other states, or their municipal obligations and/or from mutual funds that do not meet the 50% rule as previously stated.
- Non-California state bonds
- Non-California municipal bonds issued by a county, city, town, or other local government unit.
- Obligations of the District of Columbia issued after December 27, 1973.
- Non-California bonds if the interest was passed through to you from S corporations, trusts, partnerships, or Limited Liability Companies (LLCs).
   Interest or other earnings from an HSA are not treated as tax deferred.
   Interest or earnings in an HSA are taxable in the year earned.
- Interest on any bond or other obligation issued by the Government of American Samoa
- Interest income from children under age 19 or students under age 24 included on the parent's federal tax return and reported on the California tax return by the child.

Make no entries in either column B or column C for interest earned on Federal National Mortgage Association (Fannie Mae) Bonds, Government National Mortgage Association (Ginnie Mae) Bonds, and Federal Home Loan Mortgage Corporations (FHLMC) securities, or grants paid to low-income individuals.

Get FTB Pub. 1001, if you received interest income from the items listed (within this line instructions) that is passed through to you from S corporations, trusts, partnerships, or LLCs.

# Line 3 - Ordinary Dividends

Generally, no difference exists between the amount of dividends reported in column A and the amount reported using California law. However, California taxes dividends derived from other states and their municipal obligations.

Enter in column B dividend income from children under age 19 and students under age 24, **included** on the parent's or child's federal tax return and reported on the California tax return by the opposite taxpayer.

Enter in column C dividend income from children under age 19 and students under age 24, **excluded** on the parent's or child's federal tax return and reported on the California tax return by the opposite taxpayer.

For more information, get form FTB 3803.

#### Get FTB Pub. 1001, if you received dividend income from:

- Noncash patronage dividends from farmers' cooperatives or mutual associations.
- A controlled foreign corporation (CFC).
- Distribution of pre-1987 earnings from S corporations.
- Undistributed capital gains for regulated investment company (RIC)

#### Line 4a and Line 4b - IRA Distributions

Beginning with tax year 2002, calculate your IRA basis as if you were a California resident for all prior years. Generally, no adjustments are made on this line. However, there may be significant differences in the taxable amount of a distribution (including a distribution from conversion of a traditional IRA to a Roth IRA) depending on when you made your IRA contributions. California did not conform to the \$2,000 or 100% of compensation annual contribution limit permitted under federal law from 1982 through 1986. During these years, California limited the deduction to the lesser of 15% of compensation or \$1,500 and disallowed a deduction altogether to individuals who were active participants in qualified government plans. Any amount an individual contributed in excess of California deduction limits during these years creates a basis in the IRA.

Differences also occur if your California IRA deductions were different from your federal deductions because of differences between California and federal self-employment income.

If the taxable amount using California law is:

- Less than the amount taxable under federal law, enter the difference in column B.
- More than the amount taxable under federal law, enter the difference in column C.

Get FTB Pub. 1005, for more information and worksheets for figuring the adjustment to enter on this line, if any.

Coverdell Education Savings Account (ESA) formerly known as Education (ED) IRA – If column A includes a taxable distribution from an ED IRA, you may owe additional tax on that amount. Get form FTB 3805P, Additional Taxes on Qualified Plans (Including IRAs) and Other Tax-Favored Accounts.

#### Line 5a and Line 5b – Pensions and Annuities

Generally, no adjustments are made on this line. However, if you received Tier 2 railroad retirement benefits or partially taxable distributions from a pension plan, you may need to make the following adjustments.

If you received a federal Form RRB-1099-R, Annuities or Pensions by the Railroad Retirement Board, for railroad retirement benefits and included all or part of these benefits in taxable income in column A, enter the taxable benefit amount in column B.

If you began receiving a retirement annuity between July 1, 1986, and January 1, 1987, and elected to use the three-year rule for California purposes and the annuity rules for federal purposes, enter in column C the amount of the annuity payments you excluded for federal purposes.

You may have to pay an additional tax if you received a taxable distribution from a qualified retirement plan before reaching age 59½ and the distribution was not rolled over into another qualified plan. Get form FTB 3805P for more information.

# Line 6 - Social Security Benefits

California excludes U.S. social security benefits or equivalent Tier 1 railroad retirement benefits from taxable income. Enter in column B the amount of taxable U.S. social security benefits or equivalent Tier Trailroad retirement benefits shown in column A, line 6(b).

# Line 7 - Capital Gain or (Loss)

Generally, no adjustments are made on this line. California taxes long and short term capital gains as regular income. No special rate for long term capital gains exists. However, the California basis of the assets listed (within this line instructions) may be different from the federal basis due to differences between California and federal laws. If there are differences, use Schedule D (540NR), California Capital Gain or Loss Adjustment, to calculate the amount to enter on line 7.

- Gain or loss from the sale of investments inside an HSA.
- Gain on the sale of qualified small business stock under IRC Section 1045 and IRC Section 1202.
- Basis amounts resulting from differences between California and federal law in prior years.
- Gain or loss on stock and bond transactions.
- Installment sale gain reported on form FTB 3805E, Installment Sale
- Gain on the sale of personal residence where depreciation was allowable.
- Pass-through gain or loss from partnerships, fiduciaries, S corporations,
- Capital loss carryover from your 2021 California Schedule D (540NR).

Capital gain from children under age 19 or students under age 24 included on the parent's or child's federal tax return and reported on the California tax return by the opposite taxpayer. For more information, get form FTB 3803.

#### Get FTB Pub. 1001 for more information about:

- Disposition of S corporation stock acquired before 1987.
- Capital gain exclusion for sale of principal residence by a surviving spouse.
  - Gain on the sale or disposition of a qualified assisted housing development to low-income residents or to specified entities maintaining housing for low-income residents.
- Undistributed capital gain for RIC shareholders.
- Gain or loss on the sale of property inherited before January 1, 1987.
- Capital loss carrybacks.

# Section B – Additional Income

#### Line 1 – Taxable Refunds, Credits, or Offsets of State and Local **Income Taxes**

California does not tax the state income tax refund. Enter in column B, the amount of state tax refund entered in column A.

#### Line 2a – Alimony Received

Under federal law, the TCJA, alimony and separate maintenance payments are not includable in the income of the receiving spouse, if made under any divorce or separation agreement executed after December 31, 2018, or executed on or before December 31, 2018, and modified after that date (if the modification expressly provides that the amendments apply). California does not conform. If you received alimony not included in your federal income, enter the alimony received in column C.

If you are a nonresident alien and received alimony not included in your federal income, enter the alimony on this line in column C.

#### Line 3 – Business Income or (Loss)

Adjustments to federal business income or loss you reported in column A generally are necessary because of the difference between California and federal law relating to depreciation methods, special credits, and accelerated write-offs. As a result, the recovery period or basis used to figure California depreciation may be different from the amount used for federal purposes.

Adjustments are figured on form FTB 3885A, Depreciation and Amortization Adjustments, and are most commonly necessary because of the following:

- **Before January 1**, **1987**, California did not allow depreciation under the federal accelerated cost recovery system. Continue to figure California depreciation for those assets in the same manner as prior years.
- On or after January 1, 1987, California provides special credits and accelerated write-offs that affect the California basis of qualifying assets. Refer to the bulleted list below.

Use form FTB 3801, Passive Activity Loss Limitations, to figure the total adjustment for line 3 if you have:

- One or more passive activities that produce a loss.
- One or more passive activities that produce a loss and any nonpassive activity reported on federal Schedule C (Form 1040).

Use form FTB 3885A to figure the total adjustment for line 3 if you have:

- Only nonpassive activities which produce either gains or losses (or a combination of gains and losses).
- Passive activities that produce gains.

Other loan forgiveness – Under federal law, the CAA, 2021, allows deductions for eligible expenses paid for with covered loan amounts. California law conforms to this federal provision, with modifications. For California purposes, if you are an ineligible entity and deducted eligible expenses for federal purposes, enter the total amount of those expenses deducted on line 3, column C.

Paycheck Protection Program loans forgiveness – Under federal law, the CAA, 2021, allows deductions for eligible expenses paid for with covered loan amounts. California law conforms to this federal provision with modifications. For California purposes, if you are an ineligible entity and deducted eligible expenses for federal purposes, enter the total amount of those expenses deducted on line 3, column C.

Also, the ARPA expands PPP eligibility to include "additional covered nonprofit entities" which includes certain Code 501(c) nonprofit organizations and Internet-only news publishers and Internet-only periodical publishers. California law does not conform to this expansion of PPP eligibility. If you met the PPP eligibility requirements and excluded the amount from gross income for federal purposes, enter the excluded amount on line 3, column C.

**Shuttered venue operator grant** – Under federal law, the CAA, 2021, allows deductions for eligible expenses paid for with grant amounts. California law conforms to this federal provision with modifications. For California purposes, if you are an ineligible entity and deducted eligible expenses for federal purposes, enter the total amount of those expenses deducted on line 3, column C.

**Employees and independent contractors** – Some taxpayers may be classified as independent contractors for federal purposes and as employees for California purposes. If the taxpayer is classified as an employee for California purposes, enter the amount of federal business income from line 3, column A, on line 3, column B. Enter the amount of federal business loss from line 3, column A, on line 3, column C.

Commercial cannabis activity – Under federal law, deductions for business expenses of a trade or business paid or incurred during the taxable year in conducting commercial cannabis activity are disallowed. California does not conform. California allows cannabis business licensed under California Medicinal and Adult-Use Cannabis Regulation and Safety Act (CA MAUCRSA) to claim these expenses. Enter the amount of these expenses on line 3, column B.

**Limitation on deduction of business interest** – Under federal law, every business, regardless of its form, is generally subject to a disallowance of a deduction for net interest expense in excess of 30% of the business's adjustable taxable income. California does not conform. Figure the difference between the amounts allowed using federal law and California law. Enter the difference on line 3, column B.

Limitation on employer's deduction for fringe benefit expenses — Under federal law, deductions for entertainment expenses are disallowed; the current 50% limit on the deductibility of business meals is expanded to meals provided through an in-house cafeteria or otherwise on the premises of the employer; the 50% limitation does not apply to expenses for food or beverages provided by a restaurant that are paid or incurred after December 31, 2020, and before January 1, 2023; deductions for employee transportation fringe benefits (e.g., parking and mass transit) are denied; and no deduction is allowed for transportation expenses that are the equivalent of commuting for employees (e.g., between the employee's home and the workplace), except as provided for the safety of the employee. California does not conform. Figure the difference between the amounts allowed using federal law and California law. Enter the difference on line 3, column B or column C.

**Limitation on wagering losses** – Under federal law, all deductions for expenses incurred in carrying out wagering transactions, and not just gambling losses, are limited to the extent of gambling winnings. California does not conform. Figure the difference between the amounts allowed using federal law and California law. Enter the difference on line 3, column 3.

Sexual harassment settlements – Under federal law, no deduction is allowed for any settlement, payout, or attorney fees related to sexual harassment or sexual abuse if such payments are subject to a nondisclosure agreement. California does not conform. Enter the amount received and included in federal income on line 3, column B.

**Penalty assessed by professional sports league** — California does not allow a business expense deduction for any fine or penalty paid or incurred by an owner of a professional sports franchise assessed or imposed by the professional sports league that includes that franchise. If the fine or penalty was deducted for federal purposes, enter this amount on line 3, column C.

**Business expense deduction disallowance** – California disallows a deduction for a business expense related to a payment to the Edge College and Career Network, LLC, to a taxpayer who meets all of the following:

- They are charged as a defendant in any of several specified criminal complaints as listed in R&TC Section 17275.4.
- There is a final determination of their guilt with regard to a violation of any
  offense arising out of that criminal complaint.
- There is a finding that they took the deduction unlawfully.

For more information, see R&TC Section 17275.4. Enter the amount of this deduction on line 3, column C.

#### Get FTB Pub. 1001 for more information about:

#### Income related to:

- Business, trade, or profession carried on within California that is an integral part of a unitary business carried on both within and outside California.
- Pro-rata share of income received from a CFC by a U.S. shareholder.

#### Basis adjustments related to:

- Property acquired prior to becoming a California resident.
- Sales or use tax credit for property used in a former Enterprise Zone (EZ), Local Agency Military Base Recovery Area (LAMBRA), or Targeted Tax Area (TTA).
- Reduced recovery periods for fruit-bearing grapevines replaced in a California vineyard on or after January 1, 1992, as a result of phylloxera infestation; or on or after January 1, 1997, as a result of Pierce's disease.
- Expenditures for tertiary injectants.
- Amortization of pollution control facilities.
- Discharge of real property business indebtedness.

- Vehicles used in an employer-sponsored ridesharing program.
- An enhanced oil recovery system.
- Joint Strike Fighter property costs.
- The cost of making a business accessible to disabled individuals.
- Property for which you received an energy conservation subsidy from a public utility on or after January 1, 1995, and before January 1, 1997.
- Research and experimental expenditures.
- Reduction of capitalized costs attributable to the federal Work Opportunity Credit.

#### **Business deductions related to:**

- Wages paid in a former EZ, LAMBRA, Manufacturing Enhancement Area (MEA), or TTA.
- Abandonment or tax recoupment fees for open-space easements and timberland preserves.
- Research expense.
- Employer wage expense for the federal Work Opportunity Credit.
- Pro-rata share of deductions received from a CFC by a U.S. shareholder.
- Interest paid on indebtedness in connection with company-owned life insurance policies.
- Premiums paid on life insurance policies, annuities or endowment contracts issued after June 8, 1997, where the owner of the business is directly or indirectly a policy beneficiary.
- Commercial Revitalization Deductions for Renewal Communities.
- Small Employer Health Insurance Credit.

#### Line 4 – Other Gains or (Losses)

Generally, no adjustments are made on this line. However, the California basis of your other assets may differ from your federal basis due to differences between California and federal law. Therefore, you may have to adjust the amount of other gains or losses. Get Schedule D-1, Sales of Business Property, for more information.

# Line 5 – Rental Real Estate, Poyalties, Partnerships, S Corporations, Trusts, etc.

Adjustments to federal income or loss you reported in column A generally are necessary because of the difference between California and federal law relating to depreciation methods, special credits, and accelerated write-offs. As a result, the recovery period or basis used to figure California depreciation may be different from the recovery period or amount used for federal purposes. For more information, see the instructions for Schedule CA (540NR), column B and column C, line 3.

California law does not conform to federal law for material participation in rental real estate activities. Beginning in 1994, and for federal purposes only, rental real estate activities conducted by persons in real property businesses are not automatically treated as passive activities. Get form FTB 3801 for more information.

Use form FTB 3801 to figure the total adjustment for line 5 if you have:

- One or more passive activities that produce a loss.
- One or more passive activities that produce a loss and any nonpassive activity reported on federal Schedule E (Form 1040), Supplemental Income and Loss.

Use form FTB 3885A to figure the total adjustment for line 5 if you have:

- Only nonpassive activities which produce either gains or losses (or a combination of gains and losses).
- · Passive activities that produce gains.

LLCs that are classified as partnerships for California purposes and limited liability partnerships (LLPs) are subject to the same rules as other partnerships. LLCs report distributive items to members on Schedule K-1 (568), Member's Share of Income, Deductions, Credits, etc. LLPs report to partners on Schedule K-1 (565), Partner's Share of Income, Deductions, Credits, etc.

Get FTB Pub. 1001 for more information about accumulation distributions to beneficiaries for which the trust was not required to pay California tax because the beneficiary's interest was contingent.

# Line 6 - Farm Income or (Loss)

Adjustments to federal income or loss you report in column A generally are necessary because of the difference between California and federal law relating to depreciation methods, special credits, NOLs, and accelerated write-offs. As a result, the recovery period or the basis you should use to figure California depreciation may be different from the amount used for federal purposes, and you may need to make an adjustment to your farm income or loss. For more information about the types of income and adjustments that often require adjustments, see the instructions for Schedule CA (540NR), column B and column C, line 3.

Use form FTB 3801 to figure the total adjustment for line 6 if you have:

- One or more passive activities that produce a loss.
- One or more passive activities that produce a loss and any nonpassive activity reported on federal Schedule F (Form 1040), Profit or Loss From Farming

Use form FTB 3885A to figure the total adjustment for line 6 if you have:

- Only nonpassive activities which produce either gains or losses (or a combination of gains and losses).
- Passive activities that produce gains.

#### Line 7 - Unemployment Compensation

California excludes unemployment compensation from taxable income. Enter on line 7, column B, the amount of unemployment compensation shown in column A.

Paid Family Leave Insurance (PFL) benefits, also known as Family Temporary Disability Insurance – Payments received from the PFL Program are reported on federal Form 1099-G, Certain Government Payments. California excludes payments received from the PFL program from taxable income. Enter on line 7, column B, the amount of PFL payments shown in column A. For more information, get FTB Pub. 1001.

#### Line 8 - Other Income

**a. Federal Net Operating Loss** – Enter the amount of the federal NOL included on line 8a, column A, as a positive number in column C. Get form FTB 3805V to figure the allowable California NOL.

#### b. Gambling

**California lottery winnings** – California excludes California lottery winnings from taxable income. Enter in column B the amount of California lottery winnings included in the federal amount on line 8b, column A.

Make no adjustment for lottery winnings from other states. They are taxable by California. If you reduced gambling income for California lottery income, you may need to reduce the losses included in the federal itemized deductions on Part III, line 16, column A. Enter these losses on Part III, line 16, column B.

## c. Cancellation of Debt

Mortgage forgiveness debt relief – California law does not conform to federal law regarding the exclusion of income from discharge of indebtedness from the disposition of your principal residence occurring after December 31, 2017. Enter the amount of discharge on line 8c, column C.

Certain student loan forgiveness – California does not conform to the ARPA regarding the exclusion of student loans discharged after December 31, 2020 and before January 1, 2026, for the following: loans provided expressly for post-secondary educational expenses guaranteed by a federal, state, or local government entity, or an eligible educational institution; private education loans; loans made by certain educational institutions/organizations or by tax-exempt organizations to refinance a loan.

Enter the amount of loan forgiven for federal purposes on line 8c, column C.

**Certain employer payments of student loans** – California does not conform to the CARES Act regarding the exclusion of student loan payments made on behalf of an employee by an employer. Enter the amount of loan payment on line 8c, column C.

Student loan discharged due to closure of a for-profit school — California law allows an income exclusion for income that would result from the discharge of any student loan of an eligible individual. An individual is eligible for the exclusion if any of the following apply during the taxable year.

- 1. The individual is granted a discharge of any student loan because:
  - a. The individual successfully asserts that the school did something wrong or failed to do something that it should have done.
  - The individual could not complete a program of study due to the school closing.
- The individual attended a Brightwood College school on or before December 5, 2018, and is granted a discharge of any student loan made in connection with attending that school, and that discharge is not covered under item 1.
- The individual attended a location of The Art Institute of California and is granted a discharge of any student loan made in connection with attending that school, and that discharge is not covered under item 1.

Enter in column B the amount of this type of income if it was included on line 8c, column A, as income for federal purposes.

#### d. Foreign Earned Income Exclusion from Federal Form 2555

**Federal foreign earned income or housing exclusion** – Enter in column C, as a positive number, the amount excluded from federal income on federal Schedule 1 (Form 1040), line 8d.

**Combat zone foreign earned income exclusion** – Enter the amount excluded from federal income on line 8d, column C, as a positive number.

#### e. Income from Federal Form 8853

**Rollover from an Archer MSA to an HSA** – Since California does not recognize HSAs, a rollover from an Archer MSA to an HSA is treated as distribution not used for qualified medical expenses. For California, the distribution is included in California taxable income and the additional 12.5% tax applies. For more information, get form FTB 3805P.

Enter the amount rolled over from an Archer MSA to an HSA on line 8e, column C.

MSA distribution used for menstrual care products – For Archer MSA purposes, California does not conform to the inclusion of amounts paid for menstrual care products as qualified medical expenses. Enter the amount of MSA distribution used to pay for menstrual care products on line 8e, column C.

## f. Income from Federal Form 8889

Health savings account (HSA) distributions for unqualified medical expense – Distributions from an HSA not used for qualified medical expenses, and included in federal income, are not taxable for California purposes. Enter the distribution not used for qualified medical expenses on line 8f, column B.

#### k. Stock Options

Qualified equity grants — California does not conform to federal law regarding the election to defer the recognition of income attributable to qualified stock. If you elected to defer income for federal purposes, make an adjustment on line 8k, column C.

- n. IRC Section 951(a) Inclusion Under federal law, if you are a U.S. shareholder of a CFC, you must include IRC Section 951(a) amount in your income. California does not conform. If you included the amount as income on your federal Schedule 1 (Form 1040), enter the amount on line 8n, column B.
- o. IRC Section 951A(a) Inclusion Under federal law, if you are a U.S. shareholder of a CFC, you must include your GILTI in your income. California does not conform. If you included GILTI on your federal Schedule 1 (Form 1040), enter the amount on line 80, column B.
- p. IRC Section 451(I) Excess Business Loss Adjustment For taxable years beginning after December 31, 2018, California law generally conforms to the changes under the TCJA in regard to the disallowance of excess business loss deductions of non-corporate taxpayers. For California purposes, any disallowed loss will be treated as a carryover excess business loss instead of an NOL carryover for the subsequent taxable year.

Also, California does not conform to amendments under the CARES Act, the ARPA, and the Inflation Reduction Act of 2022. See General Information for more information.

If you are a noncorporate taxpayer and your net losses from all of your trades or businesses are more than \$270,000 (\$540,000 for married taxpayers filing a joint return), get form FTB 3461 to figure the excess business loss adjustment for California purposes. Enter the amount from form FTB 3461, line 16 or line 17, whichever applies, on line 8p, column C. Attach form FTB 3461 to the tax return.

Enter the amount of the federal excess business loss adjustment included on line 8p, column A, on line 8p, column B.

See line 8z for instructions on excess business losses carryover from prior years.

### z. Other Income

Identify the type of income reported in the space provided. If there is more than one item to report on line 8z, attach a statement that lists each item and enter the total of all individual items in column B or column C as instructed below.

Small business and nonprofit COVID-19 supplemental paid sick leave relief—California law allows an exclusion from gross income for grant allocations received by a taxpayer pursuant to the California Small Business and Nonprofit COVID-19 Supplemental Paid Sick Leave Relief Grant Program that is established by Section 12100.975 of the Government Code. If you included an amount qualifying for this exclusion as income for federal purposes on line 8z, column A, enter the amount on line 8z, column B.

Turf replacement water conservation program – California law allows an exclusion from gross income for any amount received as a rebate, voucher, or other financial incentive issued by a public water system, local government, or state agency for participation in a turf replacement water conservation

program. If any amount was included as income for federal purposes on line 8z, column A, enter the amount on line 8z, column B.

**Fire Victims Trust exclusion** – California law allows a qualified taxpayer an exclusion from gross income for any amount received from the Fire Victims Trust. If any amount was included as income for federal purposes on line 8z, column A, enter the amount on line 8z, column B.

Thomas and Woolsey wildfires exclusion – California law allows a qualified taxpayer an exclusion from gross income for any amount received in settlement from Southern California Edison for claims relating to the 2017 Thomas Fire or the 2018 Woolsey Fire. If any amount was included as income for federal purposes on line 8z, column A, enter the amount on line 8z, column B.

Middle Class Tax Refund – California excludes the Middle Class Tax Refund payment from gross income. If you received the Middle Class Tax Refund payment and you included this payment as income for federal tax purposes on line 8z, column A, enter the amount on line 8z, column B.

Excess business losses carryover from prior years — If in the current year, the taxpayer has enough business income to fully offset all of the excess business loss carryover from prior year, then the carryover balance is applied to offset the business income. Refer to form FTB 3461 instructions for line 14b and line 15 for further instructions. Enter the excess business losses carryover from prior years on line 8z, column B, and write "excess business losses carryover from prior years" on the space provided for line 8z.

**Emergency financial aid grants** – The CAA, 2021, allows an exclusion from gross income for emergency financial aid grants. California does not conform to this federal provision. For California purposes, enter the amount excluded from federal income on line 8z, column C.

California microbusiness COVID-19 relief grant — California law allows an exclusion from gross income for grant allocations received by a taxpayer pursuant to the California Microbusiness COVID-19 Relief Program that is administered by CalOSBA. Federal law has no similar exclusion. Enter on line 8z, column B the amount of this type of income.

California venues grant – California law allows an exclusion from gross income for grant allocations received by a taxpayer pursuant to the California Venues Grant Program that is administered by the CalOSBA. Federal law has no similar exclusion. Enter on line 8z, column B the amount of this type of income

Small business COVID-19 relief grant — California law allows an exclusion from gross income for grant allocations received by a taxpayer pursuant to the COVID-19 Relief Grant under Executive Order No. E 20/21-182 and the California Small Business COVID-19 Relief Grant Program established by Section 12100.83 of the Government Code. If you included any amount as income for federal purposes on line 8z, column A, enter the amount on line 8z, column B.

Income exclusion for rent forgiveness — If, for rederal purposes, gross income includes a tenant's rent liability that is forgiven by a landlord or ent forgiveness provided through funds grantees received as a direct allocation from the Secretary of the Treasury, enter in line 8z, column B the amount of this type of income included in line 8z, column A.

**Expanded use of IRC Section 529 account funds** — California does not conform to federal law regarding the IRC Section 529 account funding for elementary and secondary education or to the maximum distribution amount. If the amount was excluded for federal purposes, make an adjustment on line 8z, column C.

Native American earned income exemption — California does not tax federally recognized tribal members living in California Indian country who earn income from any federally recognized California Indian country. Military compensation is considered income from reservation sources. Enro led members who receive reservation sourced per capita income must reside in their affiliated tribe's Indian country to qualify for tax exempt status. For more information, see form FTB 3504. Enter on line 8z, column B the income included in federal income that is exempt for California and write "FTB 3504" on line 8z. Attach form FTB 3504 to Form 540NR.

**Tax treaty** – If you are claiming a tax treaty exemption on federal Schedule 1 (Form 1040), enter that amount on line 8z, column C as a positive number, unless it is specifically exempted for state purposes.

Parents' election to report child's interest and dividends — California conforms to federal law for elections made by parents reporting their child's interest and dividends. Parents may elect to report their child's income on their California income tax return by completing form FTB 3803. If you make this election, the child will not have to file a tax return. You may report your child's income on your California income tax return even if you do not do so on your federal income tax return.

If the amount of your child's income you are reporting on your California income tax return is different than the amount you reported on your federal income tax return, enter the difference on line 8z, column B or column C and write "FTB 3803" on line 8z. Get form FTB 3803 for more information.

**Reward from a crime hotline** – Enter in column B the amount of a reward authorized by a government agency received from a crime hotline established by a government agency or nonprofit organization that is included in the amount on line 8z, column A.

You may not make this adjustment if you are an employee of the hotline or someone who sponsors rewards for the hotline.

**Beverage container recycling income** – Enter in column B the amount of recycling income included in the amount on line 8z, column A.

Rebates or vouchers from a local water agency, energy agency, or energy supplier – California law allows an income exclusion for rebates or vouchers from a local water agency, energy agency, or energy supplier for the purchase and installation of water conservation appliances and devices. Enter in column B the amount of this type of income included in the amount on line 8z, column A.

Financial incentive for seismic improvement — California law allows an income exclusion for loan forgiveness, grant, credit, rebate, voucher, or other financial incentive issued by the California Residential Mitigation Program or California Earthquake Authority to assist a residential property owner or occupant with expenses paid, or obligation incurred for earthquake loss mitigation. Enter in column B the amount of this type of income included in the amount on line 8z, column A.

Original issue discount (OID) for debt instruments issued in 1985 and 1986—In the year of sale or other disposition, you must recognize the difference between the amount reported on your federal tax return and the amount reported for California purposes. Issuers: Enter the difference between the federal deductible amount and the California deductible amount on line 8z, column B. Holders: Enter the difference between the amount included in federal gross income and the amount included for California purposes on line 8z, column C.

Foreign income of nonresident aliens Adjust federal income to reflect worldwide income computed under California law. Enter losses from foreign sources in column B. Enter foreign source income in column C.

Cost-share payments received by forest landowners – Enter in column B the cost-share payments received from the Department of Forestry and Fire Protection under the California Forest Improvement Act of 1978 or from the United States Department of Agriculture, Forest Service, under the Forest Stewardship Program and the Stewardship Incentives Program, pursuant to the Cooperative Forestry Assistance Act.

**Coverdell ESA distributions** – If you received a distribution from a Coverdell ESA, report the difference between the federal taxable amount and the California taxable amount in column B or column C.

**Crants paid to low-income individuals** – California excludes grants paid to low-income individuals to construct or retrofit buildings to make them more energy efficient. Federal law has no similar exclusion. Enter on line 8z, column B the amount of this type of income.

California National Guard Surviving Spouse & Children Relief Act of 2004 – Death benefits received from the State of California by a surviving spouse/RDP or member-designated beneficiary of certain military personnel killed in the performance of duty are excluded from gross income. Military personnel include the California National Guard, State Military Reserve, or the Naval Militia. If you reported a death benefit on line 8z, column A, enter the death benefit amount in column B.

Ottoman Turkish Empire settlement payments – If you received settlement payments as a person persecuted by the regime that was in control of the Ottoman Turkish Empire from 1915 until 1923, your gross income does not include those excludable settlement payments, or interest, received by you, your heirs, or your estate for payments received on or after January 1, 2005. If you reported settlement payments on line 8z, column A, enter the amount of settlement payments in column B.

#### Line 9b1 - Disaster Loss Deduction from Form FTB 3805V

If you have a California disaster loss deduction and there is income in the current taxable year, enter the total amount from your 2022 form FTB 3805V, Part III, line 2 and/or line 3, column (f), as a positive number in column B.

**NOL** attributable to a qualified disaster – If you deduct a 2022 disaster loss in the 2022 taxable year and have remaining disaster loss that results in an NOL, the NOL can be carried forward. Get form FTB 3805V for more information.

## Line 9b2 - NOL Deduction from Form FTB 3805V

The allowable NOL carryover under California law is different from the allowable NOL carryover under federal law. If you have a California NOL

carryover from prior years, enter the total allowable California NOL carryover deduction for the current year from form FTB 3805V, Part III, line 2, column (f), as a positive number in column B.

Line 9b3 - NOL from Form FTB 3805Z, FTB 3807, or FTB 3809 Enter in column B the total NOL figured on the following forms:

- FTB 3805Z, Enterprise Zone Deduction and Credit Summary, line 3b
- FTB 3807, Local Agency Military Base Recovery Area Deduction and Credit Summary, line 3b
- FTB 3809, Targeted Tax Area Deduction and Credit Summary, line 3b

#### Line 10 - Total

Add Section A, line 1z through line 7, and Section B, line 1 through line 7, line 9a and line 9b1 through line 9b3 in column B. Add Section A, line 1z through line 7, and Section B, line 1 through line 7, and line 9a in column C. Enter the totals on line 10.

## Section C - Adjustments to Income

Line 11 through Line 19a and Line 20 through Line 23 and Line 25 California law is the same as federal law with the exception of the following:

- **Line 11 Educator Expenses** California does not conform to federal law regarding educator expenses. Enter the amount from line 11, column A on line 11, column B.
- Line 12 Certain Business Expenses of Reservists, Performing Artists, and Fee-Basis Government Officials – If claiming a depreciation deduction as an unreimbursed employee business expense on federal Form 2106, Employee Business Expenses, you may have an adjustment in column B or column C. For more information, get Pub. 1001.
  - Federal law eliminated the \$3,000 deduction for living expenses for members of Congress while away from home. California does not conform. Enter the amount of living expenses on line 12, column C.
- Line 13 Health Savings Account (HSA) Deduction Federal law allows a deduction for contributions to an HSÁ account. California does not conform. Enter the amount from line 13, column A, on line 13, column B
- Line 14 Moving Expenses California does not conform to federal law regarding the suspension of the deduction for moving expenses, except for members of the Armed Forces on active duty.
  - Non-military and military taxpayer, prepare form FTB 3913. After completing form FTB 3913, if you are a non-military taxpayer and checked the No box on line 5 of form FTB 3913, enter the amount from form FTB 3913, line 5 on Schedule CA (540NR), Part II, Section A, line 1h, column C.
  - If you are a non-military taxpayer and checked the Yes box on line 5 of form FTB 3913, enter the amount from form FTB 3913, line 5 on Schedule CA (540NR), Part II, line 14, column C.
- **Line 15 Deductible Part of Self-Employment Tax** A taxpayer may be classified as an independent contractor for federal purposes and as an employee for California purposes. This deduction is not allowed to an employee. If for California purposes, the taxpayer is classified as an employee, an adjustment is needed in column B. Enter the amount from line 15, column A, on line 15, column B.
- Line 17 Self-employed Health Insurance Deduction A taxpaver may be classified as an independent contractor for federal purposes and as an employee for California purposes. This deduction is not allowed to an employee. If for California purposes, the taxpayer is classified as an employee, an adjustment is needed in column B. Enter the amount from line 17, column A, on line 17, column B.
  - Note: A taxpayer classified as an employee for California purposes who makes an adjustment on this line may be able to claim this amount as a deduction for medical and dental expenses. For more information, see instructions for Part III, line 4.
- **Line 19a Alimony Paid** Under federal law, the TCJA, alimony and separate maintenance payments are not deductible by the payor spouse, if made under any divorce or separation agreement executed after December 31, 2018, or executed on or before December 31, 2018, and modified after that date (if the modification expressly provides that the amendments apply). California does not conform. If you paid alimony and did not deduct it on your federal tax return, enter the alimony paid in column C.

If you are a nonresident alien and did not deduct alimony on your federal tax return, enter the amount you paid in column C.

Line 19b (Recipient's SSN/Last Name) - Enter the SSN or ITIN and last name of the person to whom you paid alimony.

## Line 20 IRA Deduction

If you are active duty military and not domiciled in California and your IRA deduction was limited because of a federal AGI limitation, recalculate your deduction excluding your active duty military pay. If the recalculated amount is larger than the amount on line 20, column A, enter the difference between the two amounts in column C, line 20.

**408 election** – To take the election, the federal deduction is taken on line 20. column A. The election for California will be on line 20. column B or C. Get FTB Pub. 1005 for more information.

IRA age - If you report an IRA deduction on line 20, column A at age 70½ or older, include that amount deducted for federal in the total you enter on line 20, column B. Get FTB Pub. 1005 for more information.

Line 21 Student Loan Interest Deduction – California conforms to federal law regarding student loan interest deduction except for non-California domiciled military taxpayers. Military taxpayers use the Student Loan Interest Deduction Worksheet to compute the amount to enter on line 21. For more information, get FTB Pub. 1032.

Student Loan Interest Deduction Worksheet
1. Enter the total amount from Schedule CA (540NR),
line 21, column A. If the amount on line 1 is zero,
STOP. You are not allowed a deduction for California 1
2. Enter the total interest you paid in 2022
on qualified student loans but not more than \$2,500 here2
3. Add federal Schedule 1 (Form 1040), line 21 (student loan interest deduction) to federal
Form 1040 or 1040-SR, line 11 (AGI).
Enter the result here
4. Enter the total military income included
in federal AGI (get FTB Pub. 1032) 4
5. Subtract line 4 from line 3 5
6. Enter the amount shown below for
your filing status.
Single, head of household, or qualifying surviving spouse/RDP = \$60,000
surviving spouse/RDP - \$60,000  • Married/RDP filing jointly - \$120,000
7. Is the amount on line 5 more than the
amount on line 6?
□ No. Skip lines 7 and 8, enter -0- on
line 9, and go to line 10.
☐ <b>Yes.</b> Subtract line 6 from line 5 7
8. Divide line 7 by \$15,000 (\$30,000 if married/RDP filing
jointly). Enter the result as a decimal (rounded to at least three places). If the result is 1.000 or more, enter 1.000 8
9. Multiply line 2 by line 8
10 Student loan interest deduction. Subtract line 9
from line 2. Enter the result here and on
Schedule CA (540NR), line 21, column D
11. Student loan interest adjustment.
If line 1 is less than line 10, enter the difference here and
on Schedule CA (540NR), line 21, column C

- Line 22 (Reserved) For taxable years beginning after December 31, 2020, the tuition and fees deduction was repealed.
- Line 24 Other Adjustments
- b. Deductible expenses related to income reported on line 81 from the rental of personal property engaged in for profit - Generally, California law conforms with federal law and no adjustment is needed. However, if differences exist, enter the difference between the federal and California amount in column B or column C.
- c. Nontaxable amount of the value of Olympic and Paralympic medals and USOC prize money reported on line 8m - Federal law allows an exclusion from gross income for the value of any medal awarded or prize money received from the U.S. Olympic Committee on account of competition in the Olympic Games or Paralympic Games. The exclusion does not apply to a taxpayer for any year in which the taxpayer's AGI exceeds \$1 million, or half of that amount in the case of a married individual filing a separate return. California does not conform. If you deducted the amount for federal purposes, enter that amount in column B.
- d. Reforestation amortization and expenses California law allows a deduction for reforestation amortization and expenses with respect to qualified timber property located in California. Enter the amount from column A that is for non-California qualified timber property in column B.
- f. Contributions to IRC Section 501(c)(18)(D) pension plans If the contribution amount for California is different than the federal amount, you will need to make an adjustment in column B or column C. For more information, get FTB Pub. 1005.

- g. Contributions by certain chaplains to IRC Section 403(b) plans If the contribution amount for California is different than the federal amount, you will need to make an adjustment in column B or column C. For more information, get FTB Pub. 1005.
- i. Attorney fees and court costs you paid in connection with an award from the IRS for information you provided that helped the IRS detect tax law violations California does not conform to federal law regarding the deduction of these attorney fees and court costs. Enter the amount from column A in column B.
- j. Housing deduction from federal Form 2555 If you claimed the foreign housing deduction for federal purposes, enter the amount from column A in column B.

**Line 26** – Add line 11 through line 23 and line 25 in column B and column C. Enter the totals on this line in the appropriate columns.

#### Line 27 - Total

Subtract line 26 from line 10 in column B and column C. Enter the totals on this line in the appropriate column. These amounts should be the same as Form 540NR, line 14 and line 16, respectively.

In some cases, the total on line 27 in column B or column C will be a negative number.

## Column D — Total Amounts Using California Law

Use this column to show the amount remaining after adjustments (subtractions or additions).

For each line, Section A, line 1a through line 7, and Sections B and C, line 1 through line 27 (See separate line instructions for line 8s and lines 9b1 through 9b3.):

- 1. Subtract the amounts in column B from the amounts in column A.
- 2. Add the amounts in column C to the result of the calculation made in 1 above.
- 3. Enter the total in column D.

#### Line 8s

Enter the amount from column A in column D as a negative number.

#### Lines 9h1-9h3

For each line, Section B, lines 9b1 through 9b3, enter the amount from column B in column D as a negative number.

The total on line 27, column D should be the same as the amount on Form 540NR, line 17.

## Column E — California Amounts

Column E is used to show how much of the amount of income reported on Schedule CA (540NR), column D is taxable by California. The taxable amount depends on your residency status.

- Full-year California resident: A resident is taxed on all income from all sources, including income from sources outside California. Follow the "California Resident Amounts" instructions for each line below. Full-year residents use Form 540NR if filing jointly with a spouse/RDP who is a nonresident or a part-year resident.
- Full-year nonresident: A nonresident is only taxed on income derived from California sources, Follow the "California Nonresident Amounts" instructions for each line below.
- Part-year resident: A part-year resident is taxed on all income from all sources while a resident and only on income derived from California sources while a nonresident. Follow the instructions as stated in the Part-Year Resident Worksheet instructions.

Refer to instructions for each line below to be sure you are including the correct amounts.

## Section A - Income

## Line 1a through Line 1i and Line 1z

California resident amounts – Enter the wages, salaries, tips, or other compensation that you received while a California resident on the applicable line. Active duty military personnel, who are domiciled in California and stationed in California, report their military income on the applicable line. Get FTB Pub. 1032 for more information.

**California nonresident amounts** – If you worked in California while a nonresident, enter the wages, salaries, tips, or other compensation received for those California services on the applicable line.

## Line 2 - Taxable Interest

**California resident amounts** – Enter the interest income received while a California resident.

**California nonresident amounts** – Enter the interest income received while a nonresident from an account or security that was used in a trade or business or was pledged as security for a loan, the proceeds of which were used in a trade or business located in California.

#### Line 3 - Ordinary Dividends

**California resident amounts** – Enter the ordinary dividends received while a California resident.

**California nonresident amounts** – Enter the ordinary dividends received while a nonresident from an account or security that was used in a trade or business or was pledged as security for a loan, the proceeds of which were used in a trade or business located in California.

#### Line 4a and Line 4b - IRA Distributions

California resident amounts – Enter the taxable portion of the IRA distributions received while a California resident. Include regular distributions, premature distributions, and any other money or property received from your IRA account or annuity.

For more information on traditional IRAs, Coverdell ESA, and Roth IRAs, get FTB Pub. 1005.

If this amount is a premature distribution and you owed the early distribution tax on your federal tax return, you generally owe this tax to California. Get form FTB 3805P, to figure any additional tax due on this amount.

**California nonresident amounts** – IRA distributions received by a nonresident are not tax ble.

Line 5a and Line 5b – Pensions and Annuities (Taxable Amount)
California resident amounts – Enter the portion of taxable pension and annuity income received while a resident of California.

If this amount is a premature distribution and you owed the early distribution tax on your federal tax return, you generally owe this tax to California. Get form FTE 3805P to figure any additional tax due on this amount.

California nonresident amounts – 0 valified retirement distributions received by a nonresident are not taxable.

For more information, get FTB Pub. 1005.

## Line 7 – Capital Gain or (Loss)

California resident a mounts – Enter capital gains and losses from all sources while a California resident.

California nonresident amounts – Enter capital gains and losses from sources within California while a nonresident. Complete Schedule D (540NR) Worksheet for Nonresidents and Part-Year Residents, to compute this amount.

Part-year resident amounts – Complete Schedule D (540NR) Worksheet for Nonresidents and Part-Year Residents. Enter the amount from column E, line 4 (if there is an overall gain) or line 5 (if there is a loss) of that worksheet on the Part-Year Resident Worksheet, Section A, line 7, column C, that is located at the end of the Schedule CA (540NR) instructions.

## Section B - Additional Income

## Line 2a - Alimony Received

**California resident amounts** – Enter the alimony received while a California resident.

**California nonresident amounts** – Alimony received by a nonresident is not taxable.

## Line 3 – Business Income or (Loss)

California resident amounts — Enter the total profits or losses (including losses allowed from passive activities) from all businesses conducted while a California resident.

California nonresident amounts – Enter the total amount of profits or losses (including losses allowed from passive activities) from all businesses sourced to California while a nonresident of California. California uses a mandatory market assignment method and single-sales factor apportionment to apportion business income to California. A nonresident may have California sourced income or apportionable business income if receiving income from intangibles or services from California sources.

If, as a nonresident, you derived income from a business, trade, or profession conducted partly within California and partly outside California, only income from the part conducted within California is considered California source income that you must report in column E. If there is any business relationship between the parts within and outside California (flow of goods, etc.), apportion the gross income or loss from the entire business. To determine the portion of income or loss from businesses engaged in multistate activities that you must report, use the apportionment formula described in Schedule R, Apportionment and Allocation of Income.

#### Line 4 – Other Gains or (Losses)

California resident amounts – Enter gains and losses (including losses allowed from passive activities) from all sources while a resident.

California nonresident amounts – Enter gains and losses from sources within California while a nonresident.

### Line 5 – Rental Real Estate, Royalties, Partnerships, S Corporations, Trusts, Etc.

California resident amounts – Enter your profit or loss (including losses allowed from passive activities) from all rents, royalties, partnerships, S corporations, LLCs, estates, and trusts that accrued while a California

California nonresident amounts – Enter your profit or loss related to property or business located in California while a nonresident of California. Your Schedule K-1 (100S, 541, 565, or 568) will indicate the amount of S corporation, estate, trust, partnership, or LLC profit or loss derived from California sources.

Part-year resident amounts - Allocate income between the period of residency and the period of non residency in a manner that reflects the actual date of realization of partnership, S corporation, and certain trust income. In the absence of information that reflects the actual date of realization, the taxpayer allocates an annual amount on a proportional basis between the two periods. using a daily pro-rata methodology. For more information, get FTB Pub. 1100.

#### Line 6 - Farm Income or (Loss)

California resident amounts – Énter profit or loss (including losses allowed from passive activities) from all farming activity while a California resident.

California nonresident amounts – Enter profit or loss (including losses allowed from passive activities) for farming activity conducted in California while a nonresident of California.

## Line 8s - Nontaxable amount of Medicaid waiver payments included on federal Form 1040, line 1a or line 1d

Enter amounts as negative numbers.

#### Line 8z - Other Income

Identify the type of income reported in the space provided. If there is more than one item to report on line 8z, attach a statement that lists each item and enter the total of all individual items in column E.

Add Section A, line 1z through line 7, and Section B, line 1 through line 7, line 9a, and line 9b1 through line 9b3, in column E. Enter the result on this line.

## Section C - Adjustments to Income

### Line 14 - Moving Expenses

California law and federal law are no longer the same for moving expenses. If you moved:

- Into California in connection with your new job, enter the amount from line 14, column D, in line 14, column E.
- Out of California in connection with your new job, enter -0- on line 14, column E.

If you moved out of California in connection with your new job and received compensation from that job attributable to a California source, your moving expense adjustment will be limited by the ratio of California source compensation from the new job to total compensation from the new job.

## Line 15 – Deductible Part Of Self-Employment Tax

If you claimed a deduction in column A for self-employment tax paid. your California deduction is limited to a percentage of the total California deduction, line 15, column D. That percentage is the ratio of:

Self-employment income Self-employment reported income reported in column A in column A from all sources from CA sources while a CA resident

while a nonresident = California ratio Total self-employment income

reported in column A

Multiply your total California deduction, line 15, column D by the California ratio described above and enter the result on line 15, column E. If the California ratio is greater than 1.00, enter the amount from line 15, column D on line 15, column E. If the California ratio is less than zero, enter -0- on line 15, column E.

## Line 16 and Line 20 - IRA, Keogh, SEP, and SIMPLE Deduction

The amount of the California deduction for IRA, Keogh, SEP, and SIMPLE contributions is generally the same as the federal deduction. However, the California deduction may be limited by California compensation or by California self-employment income. The amount of the California deduction for IRA contributions may not be the same as the federal deduction due to the SECURE Act repeal of maximum age 70½ for traditional IRA contributions to which California does not conform. See Column B and Column C instructions, Section C, line 20 for more information.

**Example:** Susan moved into California on December 1. She made contributions to her IRA and claimed a deduction of \$2,000 on her federal tax return. Her California wages were \$500. Her allowable deduction is the lesser of:

- The federal deduction of \$2,000.
- The California compensation of \$500.

Therefore, she enters \$500 on line 16, column E. She will make no entry in column B or column C.

Keogh, SEP, and SIMPLE deductions are limited to a percentage of the federal deduction.

> Self-employment income reported in column E California ratio Total self-employment income reported in column D

Multiply federal deductions by the California ratio described above and enter the result on line 16, column E. If the California ratio is greater than 1.00, enter the amount from line 16, column D on line 16, column E. If the California ratio is less than zero, enter -0- on line 16, column E. Get FTB Pub. 1005 for more information.

### Line 17 - Self-Employed Health Insurance Deduction

If you claimed a deduction in column A for payments you made to a health insurance plan while you were self-employed, your California deduction is limited to a percentage of the federal deduction. That percentage is the ratio of:

> Total self-employment income reported in column E California ratio Total self-employment income reported in column D

Multiply your federal deduction on line 17 by the California ratio described above and enter the result on line 17, column E. If the California ratio is greater than 1.00, enter the amount from line 17, column D on line 17, column E. If the California ratio is less than zero, enter -0- on line 17, column E.

## Line 18 - Penalty on Early Withdrawal of Savings

Enter the interest penalties charged while a California resident.

## Line 19a - Alimony Paid

If you claimed a deduction in column D for alimony payments, first compute your California ratio:

> California AGI (line 27, column E) (without the alimony deduction) California ratio Total AGI (line 27, column D) (without the alimony deduction)

California nonresident amounts – Multiply the deduction (line 19a, column D) by the California ratio (see above) and enter the amount in line 19a, column E. If the California ratio is greater than 1.00, enter the amount from line 19a, column D on line 19a, column E. If the California ratio is less than zero, enter -0- on line 19a, column E.

Part-year resident amounts – Multiply the alimony paid while a nonresident by the California ratio (see above) to determine the nonresident portion. If the California ratio is greater than 1.00, use 1.00 for the California ratio. If the California ratio is less than zero, your nonresident portion of alimony paid is zero. Add the nonresident portion of alimony paid to the alimony paid while a resident. Enter the total in line 19a, column E.

#### I ine 26

Add line 11 through line 23 and line 25 in column E. Enter the result on this line.

#### Line 27 - Total

Subtract line 26 from Section B, line 10 in column E. This is your California AGI. Enter the result on this line. Also, enter this amount on Part IV, line 1.

Also, transfer the amount from:

- Line 27, column B to Form 540NR, line 14. If column B is a negative number, transfer the amount as a positive number to Form 540NR, line 16.
- Line 27, column C to Form 540NR, line 16. If column C is a negative number, transfer the amount as a positive number to Form 540NR, line 14.
- Line 27, column E to Form 540NR, line 32. If you plan to itemize deductions, go to Part III.

# Part III Adjustments to Federal Itemized Deductions

Important: If you did not itemize deductions on your federal tax return but will itemize deductions on your California tax return, first complete federal Schedule A (Form 1040), Itemized Deductions. Then check the box at the top of Schedule CA (540NR), Part III and complete line 1 through line 30. Attach a copy of federal Schedule A (Form 1040) to your Form 540NR.

## Column A — Federal Amounts

## Line 1 through Line 16

Enter on line 1 through line 16 the same amounts you entered on your federal Schedule A (Form 1040), line 1 through line 16.

# Column B and Column C — Subtractions and Additions

Use these columns to enter subtractions and additions to the federal amounts in column A that are necessary because of differences between California and federal law. Enter all amounts as positive numbers unless instructed otherwise.

## Line 1 through Line 4

Employees and independent contractors – Taxpayers classified as independent contractors for federal purposes and classified as employees for California purposes may claim the amount of self-employed health insurance deduction for federal purposes as a medical and dental expense deduction for California purposes. Combine the amount paid for self-employed health insurance with other medical and dental expenses (as applicable). The total amount of the medical and dental expenses is subject to the 7.5% of federal AGI threshold. Enter the difference between the medical and dental expense deduction allowed for California and federal on line 4, column C.

**Health Savings Account (HSA) distributions** – If you received a tax-free HSA distribution for qualified medical expenses, enter the qualified expenses paid that exceed 7.5% of federal AGI on line 4, column C.

#### Line 5a - State and Local Taxes

California does not allow a deduction for state and local income tax (including limited partnership tax and income or franchise tax paid by corporations) and State Disability Insurance (SDI) or state and local general sales tax. Enter that amount on line 5a, column B.

**Line 5e** – The federal deduction for state and local tax is limited to \$10,000 (\$5,000 for married filing separate) for the aggregate of state and local income taxes and property taxes. California does not conform. If your deduction was limited under federal law, enter an adjustment on line 5e, column C for the amount over the federal limit.

#### Line 6 - Other Taxes

California does not allow a deduction for foreign income taxes. Enter that amount on line 6, column B.

Federal law suspended the deduction for foreign property taxes. California does not conform. Enter the amount on line 6, column C.

**Generation skipping transfer tax** – Tax paid on generation skipping transfers is not deductible under California law. Enter the amount of generation skipping tax included in line 6, column A on line 6, column B.

## Line 8 – Home Mortgage Interest

Federal law limited the mortgage interest deduction acquisition debt maximum from \$1,000,000 (\$500,000 for married filing separately) to \$750,000 (\$375,000 for married filing separately). California does not conform. If your deduction was limited under federal law, enter an adjustment on line 8, column C for the amount over the federal limit.

Federal law suspended the deduction on up to \$100,000 (\$50,000 for married filing separately) for interest on home equity indebtedness, unless the loan is used to buy, build, or substantially improve the taxpayer's home that secures the loan. California does not conform. If your deduction was limited under the federal law, enter an adjustment on line 8, column C for the amount over the federal limit.

Mortgage interest credit – If you reduced your federal mortgage interest deduction by the amount of your mortgage interest credit (from federal Form 8396, Mortgage Interest Credit), increase your California itemized deductions by the same amount. Enter the amount of your federal mortgage interest credit on line 8, column C.

#### Line 9 – Investment Interest

Your California deduction for investment interest expense may be different from your federal deduction. Use form FTB 3526, Investment Interest Expense Deduction, to figure the amount to enter on line 9, column B or column C.

## Line 11 - Gifts By Cash Or Check

**Qualified charitable contributions** – Your California deduction may be different from your federal deduction. California limits the amount of your deduction to 50% of your federal AGI. Figure the difference between the amount allowed using federal law and the amount allowed using California law. Enter the difference on line 11, column B.

**College athletic seating rights** – Federal law no longer allows for a charitable deduction for amounts paid to an institution of higher education in exchange for college athletic seating rights. California does not conform. Enter the amount on line 11, column C.

College access tax credit – If you deducted a charitable contribution amount for the College Access Tax Credit Fund on your federal Schedule A (Form 1040) and are claiming the College Access Tax Credit on your Form 540NR, enter the amount used to calculate the College Access Tax Credit on line 11. column B.

**Charitable contribution deduction disallowance** – California disallows a charitable contribution deduction to an educational organization that is a postsecondary institution or to the Key Worldwide Foundation to a taxpayer who meets all of the following:

- They are charged as a defendant in any of several specified criminal complaints as listed in R&TC Section 17275.4.
- There is a final determination of their guilt with regard to a violation of any offense arising out of that criminal complaint.
- There is a finding that they took the deduction unlawfully.

For more information, see R&TC Section 17275.4. Enter the amount of this deduction on line 11, column B.

### Line 12 - Other Than By Cash Or Check

Qualified char lable contributions – Your California deduction may be different from your federal deduction. California limits the amount of your deduction to 50% of your federal ACI. Figure the difference between the amount allowed using federal law and the amount allowed using California law. Enter the difference on line 12, column B.

Charitable contribution deduction disallowance - California disallows a charitable contribution deduction to an educational organization that is a postsecondary institution or to the Key Worldwide Foundation to a taxpayer who meets all of the following:

- They are charged as a defendant in any of several specified criminal complaints as listed in R&TC Section 17275.4.
- There is a final determination of their guilt with regard to a violation of any offense arising out of that criminal complaint.
   There is a finding that they took the deduction unlawfully.

For more information, see R&TC Section 17275.4. Enter the amount of this deduction on line 12, column B.

#### Line 13 – Carryover From Prior Year

Charitable contribution carryover deduction – If deducting a prior year charitable contribution carryover, and the California carryover is larger than the federal carryover, enter the additional amount on line 13, column C.

Carryover deduction of appreciated stock contributed to a private foundation prior to January 1, 2002 – If deducting a charitable contribution carryover of appreciated stock donated to a private operating foundation prior to January 1, 2002, and the fair market value allowed for federal purposes is larger than the basis allowed for California purposes, enter the difference on line 13, column B.

### Line 15 – Casualty or Theft Loss(es)

Under federal law, the personal casualty and theft loss deduction is suspended, with exception for personal casualty gains. Federal law allows a deduction for personal casualty and theft loss incurred in a federally declared disaster. California does not conform.

California allows personal casualty and theft loss and disaster loss deductions. If you have personal casualty and theft loss and/or disaster loss, complete another federal Form 4684, Casualties and Thefts, using California amounts. Enter the difference between the federal and California amount in column B or column C.

### Line 16 - Other Itemized Deductions

**Unreimbursed impairment-related work expenses** – If you completed federal Form 2106, prepare a second set of forms reflecting your employee business expense using California amounts (i.e., following California law). Include your entertainment expenses, if any, on line 5 of federal Form 2106 for California purposes.

Generally, California law conforms with federal law and no adjustment is needed. However, differences occur when:

 Assets (requiring depreciation) were placed in service before January 1, 1987. Figure the depreciation based on California law. Federal employees who were on temporary duty status. California does not conform to the federal provision that expanded temporary duties to include prosecution duties, in addition to investigative duties. Therefore, travel expenses paid or incurred in connection with temporary duty status (exceeding one year), involving the prosecution (or support of the prosecution) of a federal crime, should not be included in the California amount.

Compare federal Form 2106, line 10 and the form completed using California amounts. Enter the difference between the federal and California amount in column B or column C.

**Gambling losses** – California lottery losses are not deductible for California. Enter the amount of California lottery losses included in line 16, column A on line 16. column B.

**Federal estate tax** – Federal estate tax paid on income in respect of a decedent is not deductible for California. Enter the amount of federal estate tax included in line 16, column A on line 16, column B.

Claim of right - If you had to repay an amount that you included in your income in an earlier year, because at the time you thought you had an unrestricted right to it, you may be able to deduct the amount repaid from your income for the year in which you repaid it. Or, if the amount you repaid is more than \$3,000, you may take a credit against your tax for the year in which you repaid it, whichever results in the least tax.

If the amount repaid was not taxed by California, no deduction or credit is allowed.

Social security benefits are not taxable by California and the repayment would not qualify for claim of right deduction or credit. If you deducted the repayment of Social Security benefits on your federal tax return, enter the amount of the federal deduction on line 16, column B.

If you claimed a credit for the repayment on your federal tax return and are deducting the repayment for California, enter the allowable deduction on line 16, column C.

If you deducted the repayment on your federal tax return and are taking a credit for California, enter the amount of the federal deduction on line 16, column B. To help you determine whether to take a credit or deduction, see the Repayment section of federal Pub. 525, Taxable and Nontaxable Income. Remember to use the California tax rate in your computations. If you choose to take the credit instead of the deduction for California, add the credit amount on line 88, the total payment line, of Form 540NR. To the left of the total, write "IRC 1341" and the amount of the credit.

#### Line 19 through Line 22 – Job Expenses and Certain Miscellaneous Deductions

Under federal law, the federal deduction for miscellaneous itemized deductions subject to the 2% floor is suspended. California does not conform.

#### Line 19 - Unreimbursed Employee Expenses

Prepare federal Form 2106 reflecting your employee business expense using California amounts (i.e., following California law). Include your entertainment expenses, if any, on line 5 of federal Form 2106 for California purposes

Enter the amount from line 10 of federal Form 2106 on line 19.

## Line 20 - Tax Preparation Fees

Enter the fees you paid for preparation of your tax return, including fees paid for filing your return electronically. If you paid your tax by credit or debit card, include the convenience fee you were charged on line 21 instead of this line.

## Line 21 – Other Expenses

Enter the total amount you paid to produce or collect taxable income and manage or protect property held for earning income.

List the type of each expense next to line 21 and enter the total of these expenses on line 21. If you are filing a paper return and you cannot fit all your expenses on the line next to line 21, attach a statement showing the type and amount of each expense.

Examples of expenses to include on line 21 are:

- Certain legal and accounting fees.
- Custodial fees (for example, trust account).
- Casualty and theft losses of property used in performing services as an employee from federal Form 4684, lines 32 and 38b, or federal Form 4797, line 18a.
- Deduction for repayment of amounts under a claim of right if \$3,000 or less.

Claim of right - If you had to repay an amount that you included in your income in an earlier year, because at the time you thought you had an unrestricted right to it, you may be able to deduct the amount repaid from your income for the year in which you repaid it. If the amount you repaid is less than \$3,000, the deduction is subject to the 2% AGI limit for California purposes. If you are deducting the repayment for California, enter the allowable deduction on line 21.

If the amount repaid was not taxed by California, no deduction is allowed.

#### Line 27 - Other Adjustments

**Adoption-related expenses** – If you deducted adoption-related expenses on your federal Schedule A (Form 1040) and are claiming the adoption cost credit on your Form 540NR, enter the amount of the adoption cost credit claimed as a negative number on line 27.

Nontaxable income expenses – If, on federal Schedule A (Form 1040), you claim expenses related to producing income taxed under federal law but not taxed by California, enter the amount as a negative number on line 27.

You may claim expenses related to producing income taxed by California law but not taxed under federal law by entering the amount as a positive number on line 27.

State legislator's travel expenses – Under California law, deductible travel expenses for state legislators include only those incurred while away from their places of residence overnight. Figure the difference between the amount allowed using federal law and the amount allowed using California law. Enter the difference as a negative number on line 27.

**Interest on loans from utility companies** – Taxpayers are allowed a tax deduction for interest paid or incurred on a public utility company financed loan that is used to purchase and install energy efficient equipment or products, including zone-heating products for a qualified residence located in **California**. Federal law has no equivalent deduction. Enter the difference as a positive number on line 27.

## Line 29 - California Itemized Deductions

Is the amount on Form 540NR, line 13 more than the amount shown below for your filing status?

Single or married/RDP filing separately	\$229,908
Head of household	\$344,867
Married/RDP filing jointly or qualifying surviving spouse/RDP	\$459,821

- Transfer the amount from line 28 to line 29. Do not complete the NO Itemized Deductions Worksheet.
- Complete the Itemized Deductions Worksheet at the end of this line instructions.

## Note:

- If you are married/RDP and file a separate tax return, you and your spouse/RDP must either both itemize your deductions (even if the itemized deductions of one spouse/RDP are less than the standard deduction) or both take the standard deduction.
- Also, if someone else can claim you as a dependent, claim the greater of the standard deduction or your itemized deductions. See the "California Standard Deduction Worksheet for Dependents" in your California 540NR Booklet to figure your standard deduction.
- Military pay of a servicemember domiciled outside of California cannot be used to reduce the amount of this deduction. Modify your federal AGI used to compute this limitation by subtracting your military pay from

	lederal AGI. Get FTB Pub. 1032 for more information.	
	Itemized Deductions Worksheet	
1.	Amount from Schedule CA (540NR), Part III, line 28	1
2.	Add the amounts on federal Schedule A (Form 1040),	
	line 4, line 9, and line 15 plus any gambling losses	
	included on line 16, if applicable (or on Schedule A	
	(Form 1040NR), line 6 plus any investment interest expense	
	and gambling losses included on line 7, as applicable) .	2
3.	Subtract line 2 from line 1. If the result is zero, STOP.	
	Enter the amount from line 1 above on Schedule	
	CA (540NR), Part III, line 29	
	Multiply line 3 by 80% (.80)	
	Enter the amount from Form 540NR, line 13	5
6.	Enter the amount from line 29 instructions	_
	for your filing status	
7.	Subtract line 6 from line 5	7
	If the result is zero or less, STOP. Enter the amount from	
	line 1 above on Schedule CA (540NR), Part III, line 29	_
	Multiply line 7 by 6% (.06)	8
9.	Compare the amounts on line 4 and line 8.	
	Enter the smaller amount here	9
10.	Total itemized deductions. Subtract line 9 from line 1.	
	Enter the result here and on Schedule CA (540NR),	
	Part III, line 29	10

### Line 30 - Amount from Line 29 or Standard Deduction

If your filing status is married/RDP filing separately and your spouse itemizes, enter the amount from line 29 (even if the standard deduction is larger).

## **Part IV California Taxable Income**

## Line 1 – California AGI

Enter your California AGI from Part II, line 27, column E.

## Line 3 – Deduction Percentage

Divide Part II, line 27, column E by Part II, line 27, column D. Carry the decimal to four places. This number may not be greater than 1.0000. If the result is greater than 1.0000, enter 1.0000.

### Line 5 - California Taxable Income

Subtract line 4 from line 1. If less than zero, enter -0-. Enter this amount on Form 540NR, line 35.

# Franchise Tax Board Privacy Notice on Collection

Our privacy notice can be found in annual tax booklets or online. Go to **ftb.ca.gov/privacy** to learn about our privacy policy statement, or go to **ftb.ca.gov/forms** and search for **1131** to locate FTB 1131 EN-SP, Franchise Tax Board Privacy Notice on Collection – Aviso de Privacidad del Franchise Tax Board sobre la Recaudación. To request this notice by mail, call 800.338.0505 and enter form code **948** when instructed.

(continued on next page)

Part-Year Resident Worksheet	A	В	C
<b>Important:</b> Part-year residents use this worksheet to determine the amounts to enter on Schedule CA (540NR), column E, Part II, Section A, line 1a through line 7, and Section B, line 1 through line 10.	California Resident Amounts	California Nonresident Amounts	<b>Total</b> Combine column A and column B
	Amounts reported on Schedule CA (540NR), column D earned or received while you were a CA resident	Amounts reported on Schedule CA (540NR), column D earned or received from CA sources while you	Transfer amounts to Schedule CA (540NR), column E
Section A – Income		were a nonresident	
1 a Total amount from federal Form(s) W-2, box 1			
<b>b</b> Household employee wages not reported on federal Form(s) W-2 <b>1b</b>			
c Tip income not reported on line 1a			
<b>d</b> Medicaid waiver payments not reported on federal Form(s) W-2 <b>1d</b>			
<b>e</b> Taxable dependent care benefits from federal Form 2441, line 26 <b>1e</b>		A.	
f Employer-provided adoption benefits from federal Form 8839, line 29 1f			
g Wages from federal Form 8919, line 6			
h Other earned income			
i Nontaxable combat pay election			
z Add line 1a through line 1i			
2 b Taxable interest			
3 b Ordinary dividends. See instructions			
4 b IRA distributions. See instructions. 4b			
5 b Pensions and annuities. See instructions. 5b			
6 b Social security benefits			
7 Capital gain or (loss). See instructions			
Section B – Additional Income			
4 Other gains or (losses)			
5 Rental real estate, royalties, partnerships, S corporations, trusts, etc.			
See instructions			
6 Farm income or (loss)			
7 Unemployment compensation			
8 Other income.			
a Federal net operating loss			
b Gambling			
c Cancellation of debt8c			
<b>d</b> Foreign earned income exclusion from federal Form 2555 8d			
e Income from federal Form 8853 8e			
f Income from federal Form 8889			
g Alaska Permanent Fund dividends8g			
h Jury duty pay8h			
i Prizes and awards			
j Activity not engaged in for profit income			
k Stock options			
I Income from the rental of personal property if you engaged in the rental			
for profit but were not in the business of renting such property 81			
m Olympic and Paralympic medals and USOC prize money			
n IRC Section 951(a) inclusion			
o IRC Section 951A(a) inclusion			
p IRC Section 461(I) excess business loss adjustment			
<b>q</b> Taxable distributions from an ABLE account			
r Scholarship and fellowship grants not reported on			
federal Form(s) W-2 8r			
s Nontaxable amount of Medicaid waiver payments included on			
federal Form 1040, line 1a or line 1d 8s			

Part-Year Resident Worksheet Continued	A	В	C
	California Resident Amounts	California Nonresident Amounts	<b>Total</b> Combine column A and column B
	Amounts reported on Schedule CA (540NR), column D earned or received while you were a CA resident	Amounts reported on Schedule CA (540NR), column D earned or received from CA sources while you were a nonresident	Transfer amounts to Schedule CA (540NR), column E
t Pension or annuity from a nonqualified deferred compensation			
plan or a nongovernmental IRC Section 457 plan			
u Wages earned while incarcerated			
<b>z</b> Other income. Identify.			
▶ 8z			
<b>9 a</b> Total other income. Add line 8a through line 8z			
<b>b1</b> Disaster loss deduction from form FTB 3805V			
<b>b2</b> NOL deduction from FTB 3805V			
<b>b3</b> NOL from form FTB 3805Z, 3807, or 3809			
Totals: Combine Section A, line 1z through line 7, and Section B, line 1 through line 7, and line 9a through line 9b3 in column C. Transfer the amounts from column C, Section A, line 1a through line 7, and Section B, line 1 through line 10, to Schedule CA (540NR), column E, Section A, line 1a through line 7, and Section B, line 1 through line 10			

Part-Year Resident Worksheet – Part-year residents use this worksheet to determine the amounts to enter on Schedule CA (540NR), column E, Section A, line 1a through line 7, and Section B, line 1 through line 10.

Column A: For the part of the year you were a resident, follow the "California Resident Amounts" instructions. Enter the result in column A of the worksheet.

Column B: For the part of the year you were a nonresident, follow the "California Nonresident Amounts" instructions. Enter the result in column B of the worksheet.

Column C: For each line, combine column A and column B of the worksheet. Transfer the amounts in column C of the worksheet to Schedule CA (540NR), column E, Part II, Section A, line 1a through line 7, and Section B, line 1 through line 10.

Important: If completing Section A, line 7 or Section B, line 5, see the column E, part-year resident instructions for those lines.



# THIS PAGE INTENTIONALLY LEFT BLANK



## 2022 Instructions for California Schedule D (540NR)

## California Capital Gain or Loss Adjustment

References in these instructions are to the Internal Revenue Code (IRC) as of January 1, 2015, and to the California Revenue and Taxation Code (R&TC).

## **General Information**

In general, for taxable years beginning on or after January 1, 2015, California law conforms to the Internal Revenue Code (IRC) as of January 1, 2015. However, there are continuing differences between California and federal law. When California conforms to federal tax law changes, we do not always adopt all of the changes made at the federal level. For more information, go to ftb.ca.gov and search for conformity. Additional information can be found in FTB Pub. 1001, Supplemental Guidelines to California Adjustments, the instructions for California Schedule CA (540), California Adjustments - Residents, or Schedule CA (540NR), California Adjustments - Nonresidents or Part-Year Residents, and the Business Entity tax booklets.

The instructions provided with California tax forms are a summary of California tax law and are only intended to aid taxpayers in preparing their state income tax returns. We include information that is most useful to the greatest number of taxpayers in the limited space available. It is not possible to include all requirements of the California Revenue and Taxation Code (R&TC) in the instructions. Taxpayers should not consider the instructions as authoritative law.

## Registered Domestic Partners (RDPs)

For purposes of California income tax, references to a spouse, husband. or wife also refer to a California RDP, unless otherwise specified. When we use the initials RDP, they refer to both a California registered domestic "partner" and a California registered domestic "partnership," as applicable. For more information on RDPs, get FTB Pub. 737, Tax Information for Registered Domestic Partners.

## **Purpose**

Full-year nonresidents or part-year residents report gains and losses as if they were full-year residents for the entire year using California amounts. Therefore, all gains and losses must be reported. Full-year nonresidents or part-year residents complete Schedule D (540NR), California Capital Gain or Loss Adjustment, and the Schedule D (540NR) Worksheet for Nonresident and Part-Year Residents, in order to complete column E on Schedule CA (540NR).

For nonresidents, the computation of California taxable income, capital loss carryovers, and capital loss limitations are determined based upon California source income and loss items only. For purposes of calculating California taxable income, the character of gains and losses on the sale or exchange of property used in the trade or business or certain involuntary conversions (IRC Section 1231) are determined by netting California source IRC Section 1231 gains and losses only.

If you moved in or out of California during the year, get FTB Pub.1100, Taxation of Nonresidents and Individuals Who Change Residency.

Get FTB Pub. 1001 for more information about the following:

- · Disposition of property inherited before 1987.
- Gain on the sale or disposition of a qualified assisted housing development to low-income residents or to specific entities maintaining housing for low-income residents.
- Capital loss carryback.

## **Important Information**

### **Installment Sales**

If you sold property at a gain (other than publicly traded stocks or securities) and you will receive a payment in a tax year after the year of sale, report the sale on the installment method unless you elect not to do so. Get form FTB 3805E. Installment Sale Income. Also, use that form if you received a payment in 2022, for an installment sale made in an earlier year.

You may elect to not use the installment sale method for California by reporting the entire gain on Schedule D (540NR) (or Schedule D-1, Sales of Business Property, for business assets) in the year of the sale and filing your return on or before the due date.

## **At-Risk Rules and Passive Activity Limitations**

If you dispose of (1) an asset used in an activity to which the at-risk rules apply, or (2) any part of your interest in an activity to which the at-risk rules apply, and you have amounts in the activity for which you are not at risk, get and complete federal Form 6198, At-Risk Limitations, using California amounts to figure your California deductible loss under the at-risk rules. Once a loss becomes allowable under the at-risk rules, it becomes subject to the passive activity rules. Get form FTB 3801, Passive Activity Loss Limitations

### **Capital Assets**

The federal Tax Cuts and Jobs Act (TCJA) amended IRC Section 1221 excluding a patent, invention, model or design (whether or not patented), and a secret formula or process held by the taxpayer who created the property (and certain other taxpayers) from the definition of a capital asset. California does not conform. Report your capital assets on Schedule D (540NR).

### **Gross Income Exclusion for Bruce's Beach**

Effective September 30, 2021, California law allows an exclusion from gross income for the first time sale in the taxable year in which the land within Manhattan State Beach, known as "Peck's Manhattan Beach Tract Block 5" and commonly referred to as "Bruce's Beach" is sold, transferred, or encumbered. A recipient's gross income does not include the following:

- Any sale, transfer, or encumbrance of Bruce's Beach;
- Any gain, income, or proceeds received that is directly derived from the sale, transfer, or encumbrance of Bruce's Beach.

## **Specific Line Instructions**

## Line 1 - List each capital asset transaction

Column (a) - Description of property. Describe the asset you sold or exchanged.

**Column (b) – Sales price.** Enter in this column either the gross sales price or the net sales price. If you received federal Form 1099-B. Proceeds From Broker and Barter Exchange Transactions; federal Form 1099-S, Proceeds From Real Estate Transactions; or similar statement showing the gross sales price, enter that amount in column (b). However, if box 6 of federal Form 1099-B indicates that net proceeds were reported to the Internal Revenue Service, enter that net amount in column (b). If you entered the net amount in column (b), do not include the commissions and option premiums in column (c).

Column (c) - Cost or other basis. In general, the cost or other basis is the cost of the property plus purchase commissions and improvements, minus depreciation, amortization, and depletion. Enter the cost or adjusted basis of the asset for California purposes. Use your records and California tax returns for years before 1987 to determine the California amount to enter in column (c). If you used an amount other than cost as the original basis, your federal basis may be different from your California basis. Other reasons for differences include:

**Depreciation Methods and Property Expensing** – Before 1987. California law disallowed the use of accelerated cost recovery system (ACRS) and disallowed the use of an asset depreciation range 20% above or below the standard rate. California has different limits on the expensing of property under IRC Section 179. California law permitted rapid write-off of certain property such as solar energy systems, pollution control devices, and property used in an Enterprise Zone, Local Agency Military Base Recovery Area, Targeted Tax Area, or Los Angeles Revitalization Zone.

- **Inherited Property** The California basis of property inherited from a decedent is generally the fair market value at the time of death.
- **S Corporation Stock** Prior to 1987, California law did not recognize S corporations; therefore, your California basis in S corporation stock may differ from your federal basis. In general, your California basis will be cost-adjusted for income, loss, and distributions received after 1986, while your stock was California S corporation stock. Your federal basis will be cost-adjusted for income, loss, and distributions received during the time your stock qualified for federal S corporation treatment. Effective for taxable years beginning on or after January 1, 2002, any corporation with a valid federal S corporation election is considered an S corporation for California purposes. Existing law already requires federal C corporations to be treated as C corporations for California purposes.
- Special Credits California law authorizes special tax credits not allowed under federal law or computed differently under federal law. If you claimed special credits related to capital assets, reduce your basis in the assets by the amount of credit.

Other adjustments may apply differently to the federal and California basis of your capital assets. Figure the original basis of your asset using the California law in effect when the asset was acquired, and adjust it according to provisions of California law in effect during the period of your ownership.

### Column (e) - Gain

- Qualified Small Business Stock California does not conform to the qualified small business stock deferral and gain exclusion under IRC Sections 1045 and 1202. Enter the entire gain realized in
- Qualified Opportunity Zone Funds California does not conform to the deferral and exclusion of capital gains reinvested or invested in qualified opportunity zone funds under IRC Sections 1400Z-1 and 1400Z-2. Enter the entire gain amount in column (e). If, for California purposes, gains from investment in qualified opportunity zone property had been included in income during previous taxable years, do not include the gain in the current year income.

## Line 2 - Net gain or (loss) shown on California Schedule(s) K-1 (100S, 541, 565, and 568)

Combine gain(s) and loss(es) from all California Schedule(s) K-1 (100S, 541, 565, and 568), Share of Income, Deductions, Credits, etc. Get California Schedule K-1 (100S, 541, 565, and 568) instructions for more information on capital gains and losses. Enter the net loss on line 2, column (d) or the net gain on line 2, column (e).

### Line 3 - Capital gain distributions

If you receive federal Form 2439, Notice to Shareholder of Undistributed Long-Term Capital Gains, from a mutual fund, do not include the undistributed capital gain dividends on Schedule D (540NR). If you receive federal Form 1099-DIV, Dividends and Distributions, enter the amount of distributed capital gain dividends.

## Line 6 – California capital loss carryover from 2021

If you had California capital loss carryover from 2021, recalculate those losses as if you had been a resident for all prior years. Enter this amount on line 6. Get FTB Pub. 1100 for more information.

#### Line 8 – Net gain or (loss)

If the amount on line 4 is more than the amount on line 7, subtract line 7 from line 4. Enter the difference as a gain on line 8.

If the amount on line 7 is more than the amount on line 4, subtract line 4 from line 7 and enter the difference as a negative amount on line 8.

Use the worksheet on the next page to figure your capital loss carryover to 2023.

If line 8 is a net capital loss, enter the smaller of the loss on line 8 or \$3,000 (\$1,500 if married or an RDP filing a separate return).

Compare the amounts entered on line 10 and line 11 to figure the adjustment to enter on Schedule CA (540NR), Part II, Section A, line 7, column B.

#### For example:

### Loss on line 10 is less than loss on line 11.

Ga	ain on line 10 and loss on line 11.	
	Difference between line 10 and line 11	. \$1,000
	California loss on line 11 is	(\$2,000)
	Federal loss on line 10 is	

Federal gain on line 10 is		\$3,000
California loss on line 11 is		(\$3,000)
Difference between line 10 and li	ine 11	\$6,000

#### Line 12b

Compare the amounts entered on line 10 and line 11 to figure the adjustment to enter on Schedule CA (540NR), Part II, Section A, line 7, column C.

#### For example:

### Loss on line 10 is more than loss on line 11.

Federal loss on line 10 is	,	(\$2,000)
California loss on line 11		(\$1,000)
Difference between line 1	and line 10	\$1,000

## Loss on line 10 and gain on line 11.

Federal loss on line 10 is	2,000)
California gain on line 11 is	5,000
Difference between line 10 and line 11 \$	7,000

## Franchise Tax Board Privacy Notice on Collection

Our privacy notice can be found in annual tax booklets or online. Go to fth.ca.gov/privacy to learn about our privacy policy statement, or go to ftb.ca.gov/forms and search for 1131 to locate FTB 1131 EN-SP, Franchise Tax Board Privacy Notice on Collection – Aviso de Privacidad del Franchise Tax Board sobre la Recaudación. To request this notice by mail. call 800.338.0505 and enter form code 948 when instructed.

	California Capital Loss Carryover Worksheet For Full-Year Residents
1.	Loss from Schedule D (540NR), line 11, stated as a positive number1
2.	Amount from Form 540NR, line 17
3.	Amount from Form 540NR, line 18
4.	Subtract line 3 from line 2. If less than zero, enter as a negative amount
5.	Combine line 1 and line 4. If less than zero, enter -0
6.	Enter loss from Schedule D (540NR), line 8 as a positive number
7.	Enter the smaller of line 1 or line 5
8.	Subtract line 7 from line 6. This is your capital loss carryover to 2023

## Schedule D (540NR) Worksheet for Nonresidents and Part-Year Residents

Complete Schedule D (540NR) first.

Full-year Nonresidents: Complete column A and column B only. Enter the amount shown in column B, line 4 (if there is an overall gain) or line 5 (if there is a loss), on Schedule CA (540NR), Part II, Section A, line 7, column E.

#### Part-year Residents:

Enter	the	number	of	days	during	the	year	you	were	a	California resident:
Enter	the	number	of i	evsh	durina	the	vear	VOII	were	а	nonresident:

Column A, line 1 through line 5 should be the same as the amounts shown on Schedule D (540NR), lines 4, 5, 6, 8, and 9 respectively.

Columns A and B, line 3, should show a carryover amount that has been computed as if you had been a resident in all prior years for column A and as if you had been a nonresident for all prior years for column B.

Columns C and D should be completed taking into account the dates of the transactions. For column C, multiply the amount in column A by the number of days you were a resident divided by 365 days. For column D, multiply the amount in column B by the number of days you were a nonresident divided by 365 days. However, if it's a leap year, use 366 days instead of 365 days.

Line 4 If the amount shown in column E is a gain, enter that amount on Schedule CA (540NR) Part-Year Resident Worksheet, Section A, line 7, column C. If a loss, go to line 5.

Line 5 Enter the amount shown in column E on Schedule CA (540NR) Part-Year Resident Worksheet, Section A, line 7, column C.

		A	В	C	D	Е
		Enter total as if you were a California resident for the entire year.	Enter amounts earned or received from California sources as if you were a nonresident for the entire year.	Enter amounts earned or received during the portion of the year you were a California resident.	Enter amounts earned or received from California sources during the portion of the year you were a nonresident.	Total Combine column C and column D.
1	Gains					
2	Losses					
3	Prior year loss carryover					
4	Combine line 1 through line 3.					
5	Enter the smaller of the loss on line 4 or \$3,000 (\$1,500 if married/RDP filing separately).	5				

## Capital Loss Carryover Worksheet

Complete this worksheet only if at the end of the year you were a resident and line 4, column A above shows a loss or at the end of the year you were a nonresident and line 4, column B above shows a loss. In completing this worksheet, if you were a resident at the end of the year, use the column A amounts shown above; if you were a nonresident, use the column B amounts.

1	Enter the total loss from the Schedule D (540NR) Worksheet, line 5, as a positive number
2	Amount from Form 540NR, line 17
3	Amount from Form 540NR, line 18
4	Subtract line 3 from line 2. If less than zero, enter as a negative amount
5	Combine line 1 and line 4. If less than zero, enter -0-
6	Enter the total loss from Schedule D (540NR) Worksheet, line 4, as a positive number
7	Enter the smaller of line 1 or line 5
8	Subtract line 7 from line 6. This is your capital loss carryover to 2023

# THIS PAGE INTENTIONALLY LEFT BLANK



	TAX PAYMENT WORKSHEET (KEEP FOR YOUR RECORDS)						
1 2	Total tax you expect to owe. This is the amount you expect to enter on Form 540, line 64; or Form 540NR, line Payments and credits:	74 <b>1</b>	00				
	a California income tax withheld (including real estate and nonresident withholding) 2a	00_					
	<b>b</b> California estimated tax payments and amount applied from your 2021 tax return <b>2b</b> (To check your estimated tax payments go to <b>ftb.ca.gov</b> and login or register for MyFTB.)	00					
	c Other payments and credits (including any tax payments made with any previous form FTB 3519)	00_					
3	Total tax payments and credits. Add line 2a, line 2b, and line 2c		00				
4	Tax due. Is line 1 more than line 3?		00				

- **No. Stop here.** You have no tax due. **Do not** mail form FTB 3519. If you file your tax return by October 16, 2023 (fiscal year filer see instructions), the automatic extension will apply.
- Yes. Subtract line 3 from line 1 and enter on line 4. This is your tax due. For online payments, do not mail the form, go to ftb.ca.gov/pay for more information. If you meet the requirements of the Mandatory e-Pay program, you must make all payments electronically, regardless of the taxable year or amount. Go to ftb.ca.gov/e-pay. For check or money order payments, using black or blue ink, complete your check or money order and form FTB 3519. Enter the tax due amount from line 4 as the "Amount of payment." Make your check or money order payable to the "Franchise Tax Board," and write your SSN or ITIN and "2022 FTB 3519" in the "For" section. Enclose, but do not staple your payment to form FTB 3519 and mail to: FRANCHISE TAX BOARD, PO BOX 942867, SACRAMENTO CA 94267-0008.



# THIS PAGE INTENTIONALLY LEFT BLANK



## 2022 Instructions for Form FTB 3532

## Head of Household Filing Status Schedule

References in these instructions are to the Internal Revenue Code (IRC) as of January 1, 2015, and to the California Revenue and Taxation Code (R&TC).

## **General Information**

In general, for taxable years beginning on or after January 1, 2015, California law conforms to the Internal Revenue Code (IRC) as of January 1, 2015. However, there are continuing differences between California and federal law. When California conforms to federal tax law changes, we do not always adopt all of the changes made at the federal level. For more information, go to **ftb.ca.gov** and search for **conformity**. Additional information can be found in FTB Pub. 1001, Supplemental Guidelines to California Adjustments, the instructions for California Schedule CA (540), California Adjustments - Residents, or Schedule CA (540NR), California Adjustments - Nonresidents or Part-Year Residents, and the Business Entity tax booklets.

The instructions provided with California tax forms are a summary of California tax law and are only intended to aid taxpayers in preparing their state income tax returns. We include information that is most useful to the greatest number of taxpayers in the limited space available. It is not possible to include all requirements of the California Revenue and Taxation Code (R&TC) in the instructions. Taxpayers should not consider the instructions as authoritative law.

California requires taxpayers who use head of household (HOH) filing status to file form FTB 3532, Head of Household Filing Status Schedule, to report how the HOH filing status was determined.

Attach the completed form FTB 3532 to your Form 540, California Resident Income Tax Return, Form 540NR, California Nonresident or Part-Year Resident Income Tax Return, or Form 540 2EZ, California Resident Income Tax Return, if you claim HOH filing status.

Beginning in tax year 2018, if you do not attach a completed form FTB 3532 to your tax return, we will deny your HOH filing status. For more information about the HOH filing requirements, go to fib.ca.gov and search for hoh.

Registered Domestic Partners (RDPs) - For purposes of California income tax, references to a spouse, husband, or wife also refer to a California RDP, unless otherwise specified. When we use the initials RDP, they refer to both a California registered domestic "partner" and a California registered domestic "partnership," as applicable. For more information on RDPs, get FTB Pub. 737, Tax Information for Registered Domestic Partners.

#### A **Purpose**

Use form FTB 3532 to report how the HOH filing status was determined.

## Qualifications

You may qualify for HOH filing status if all of the following apply.

- You were unmarried and not an RDP, or met the requirements to be considered unmarried or considered not in a registered domestic partnership on the last day of the year.
- You paid more than one-half the costs of keeping up your home for
- Your home was the main home for you and a qualifying person who lived with you for more than half the year.
- The qualifying person was related to you and met the requirements to be a qualifying child or qualifying relative. (For a qualifying relative, see the instructions for Part III, line 4, Gross Income.)
- You were entitled to a Dependent Exemption Credit for your qualifying person. However, you do not have to be entitled to a Dependent Exemption Credit for your qualifying child if you were unmarried and not an RDP, and your qualifying child was also unmarried and not an RDP.

- You were not a nonresident alien at any time during the year.
- You paid more than half the cost of a qualifying person's total support.
- Your qualifying person is a citizen or national of the United States, or a resident of the U.S., Canada, or Mexico.

If you, your spouse/RDP, or your qualifying person who lived with you was absent from your home during the year, see the definition for temporary absence in FTB Pub. 1540, Tax Information for Head of Household Filing Status. If your qualifying person is your father or mother, see the definition for Parent/Stepparent (Father or Mother) in FTB Pub. 1540.

## **Specific Line Instructions**

The law allowing HOH filing status has very specific requirements that the taxpayer must meet. Get FTB Pub. 1540 for more information.

## Part I – Marital Status

## Line 1

To qualify for HOH filing status, you must be either unmarried or considered unmarried on the last day of the year. You are considered unmarried on the last day of the year if you meet all of the following tests.

## Considered Unmarried or Considered Not in a Registered Domestic **Partnership**

If you were married or an RDP as of the last day of the tax year or if your spouse/RDP died during the tax year, you may be considered unmarried or considered not in a registered domestic partnership for HOH purposes if you meet all of the following requirements:

- Your spouse/RDP did not live in your home at any time during the last six months of the year (see Temporary Absence in FTB Pub. 1540).
- Your qualifying person is your birth child, stepchild, adopted child, or eligible foster child.
- You paid more than one-half the cost of keeping up your home for the
- Your home was the main home for you and your birth child, stepchild, adopted child, or eligible foster child for more than half the year.
- You must be entitled to claim a Dependent Exemption Credit for your child; that is, your child must meet the requirements to be either a qualifying child or qualifying relative and meet the joint return and citizenship tests. You cannot claim a Dependent Exemption Credit for your child if you could be claimed as a dependent by another taxpayer. You can still meet this requirement if the only reason you cannot claim a Dependent Exemption Credit for your child is because either of the following applies, as provided in a decree of divorce, legal separation, or termination of registered domestic partnership, or a written separation agreement that applies to the tax year at issue:
  - The noncustodial parent is entitled to the Dependent Exemption Credit for the child.
  - The custodial parent signed a written statement that he or she will not claim the Dependent Exemption Credit for the child. (The custodial parent may sign federal Form 8332, Release/Revocation of Release of Claim to Exemption for Child by Custodial Parent, or a similar statement. The custodial parent can revoke their federal Form 8332 or similar statement by providing written notice to the other parent.) The noncustodial parent must attach a copy of the statement to his or her income tax return.

If either of the above provisions was contained in a pre-1985 decree or agreement, the noncustodial parent must have provided more than \$600 in support for the child during the year.

## Part II - Qualifying Person

#### Line 2

For the purposes of HOH filing status, you must have a qualifying person who is related to you to qualify for HOH filing status. Your qualifying person must meet the requirements to be either a qualifying child or qualifying relative. You must also pay more than half the cost of keeping up your home in which you and the qualifying child or qualifying relative lived for more than half the year. You may not claim yourself or your spouse/RDP as your qualifying person.

## **Part III – Qualifying Person Information**

#### Line 3

Enter the qualifying person's name.

Enter the qualifying person's Social Security Number (SSN). Verify that the name and SSN match the qualifying person's social security card to avoid disallowance of your HOH filing status. If the person was born in, and later died in, 2022, and does not have an SSN, enter "Died" and attach a copy of the person's birth and death certificates.

Enter the qualifying person's date of birth (mm/dd/yyyy) in the space provided. Incomplete information could result in a disallowance of your HOH filing status.

Your qualifying child must be under 19 years of age or a full-time student under 24 years of age. The person also meets the age test if he or she is permanently and totally disabled at any time during the calendar year. (If the person does not meet the age test to be a qualifying child, he or she may meet the requirements to be a qualifying relative).

#### Line 4

#### **Gross Income**

Your qualifying relative's gross income must be less than \$4,400. Generally, gross income for HOH purposes only includes income that is taxable for federal income tax purposes. It does not include nontaxable income such as welfare benefits or the nontaxable portion of social security benefits.

If your qualifying relative was married or an RDP, you must consider the qualifying relative's community interest in the spouse's RDP's income in applying the gross income test. For the federal allowable exemption amount, see the federal instruction booklet for that particular tax year. For more information, go to **irs.gov** and search for **17** to find federal Pub. 17, Your Federal Income Tax For Individuals.

### Line 5

### More Than Half the Year

Just because someone lived with you for six months does not mean that the person lived with you for more than half the year. A year has 365 days, and more than half the year is 183 days. (A leap year has 366 days, and more than half a leap year is 184 days.)

To determine how many days your home was your qualifying person's main home, follow these guidelines:

- If you were not married and not an RDP at any time during the year, count all of the days that your qualifying person lived with you in your home.
- If you were married or an RDP at any time during the year and received a final decree of divorce, legal separation or your registered domestic partnership was legally terminated by the last day of the year, add together:
  - Half the number of days that you, your spouse/RDP, and your qualifying person lived together in your home.
  - All of the days that you and your qualifying person lived together in your home without your spouse/RDP (ex-spouse/ex-RDP).
- If you were married or an RDP as of the last day of the year, and you
  did not live with your spouse/RDP at any time during the last six
  months of the year, add together:
  - Half the number of days that you, your spouse, RDP, and your qualifying person lived together in your home.
  - All of the days that you and your qualifying person lived together in your home without your spouse/RDP
- If you were married or an RDP as of the last day of the year, and you
  lived with your spouse/RDP at any time during the last six months of
  the year, you cannot qualify for the HOH filling status.

When calculating the above, you may include days when your qualifying person was temporarily absent from your home. Temporary absences include illness, education, business, vacations, military service, and incarceration. In the event of a birth or death of your qualifying person during the year enter 365 days. Note: A year is 365 days, a leap year is 366 days.

## Franchise Tax Board Privacy Notice on Collection

Our privacy notice can be found in annual tax booklets or online. Go to **ftb. ca.gov/privacy** to learn about our privacy policy statement, or go to **itb.ca.gov/forms** and search for **1131** to locate FTB 1131 EN-SP, Franchise Tax Board Privacy Notice on Collection — Aviso de Privacidad del Franchise Tax Board sobre la Recaudación. To request this notice by mail, call 800.338.0505 and enter form code **948** when instructed.

## 2022 Instructions for Form FTB 3514

## California Earned Income Tax Credit

References in these instructions are to the Internal Revenue Code (IRC) as of January 1, 2015, and to the California Revenue and Taxation Code (R&TC).

## **What's New**

Foster Youth Tax Credit – For taxable years beginning on or after January 1, 2022, the refundable Foster Youth Tax Credit (FYTC) is available to an individual and/or spouse/RDP age 18 to 25, who is allowed the California Earned Income Tax Credit (EITC) for the taxable year, was in foster care while 13 years of age or older and placed through the California foster care system. The maximum amount of credit allowable for each eligible taxpayer is \$1,083. The credit amount phases out as earned income exceeds the threshold amount of \$25,000, and completely phases out at \$30,000. For more information, see Step 10, Qualifications for Foster Youth Tax Credit (FYTC), in the instructions, or California Revenue and Taxation Code (R&TC) Section 17052.2, or go to ftb.ca.gov and search for fytc.

Young Child Tax Credit Expansion – For taxable years beginning on or after January 1, 2022, California expanded the Young Child Tax Credit (YCTC) eligibility to include an eligible individual with a qualifying child who would otherwise have been allowed the California EITC but that the individual has earned income of zero dollars or less, does not have net losses in excess of \$32,490 in the taxable year, and does not have wages, salaries, tips, and other employee compensation in excess of \$32,490 in the taxable year. For more information, see Step 8, Qualifications for Young Child Tax Credit (YCTC), in the instructions, or R&TC Section 17052.1, or go to ftb.ca.gov and search for yctc.

Special Rule for Separated Spouses/Registered Domestic Partners (RDPs) – The federal American Rescue Plan Act of 2021 allows married taxpayers who file married filing separately for federal purposes and who meet certain requirements to qualify for the federal Earned Income Tax Credit. California law conforms to these changes for purposes of eligibility for California Earned Income Tax Credit. For more information, see Specific Instructions, Special rule for separated spouses/RDPs.

Taxpayers with Individual Taxpayer Identification Number — For taxable years beginning on or after January 1, 2022, taxpayers who claim the EITC, YCTC, and FYTC using an Individual Taxpayer Identification Number (ITIN) may, upon request of the Franchise Tax Board (FTB), use identifying documents acceptable for purposes of obtaining a California identification card as authorized by the California Vehicle Code and related regulations for purposes of establishing documents acceptable to prove identity, in addition to other documents already listed under Specific Instructions for line 7, "Valid ITIN" section.

## **General Information**

In general, for taxable years beginning on or after January 1, 2015, California law conforms to the Internal Revenue Code (IRC) as of January 1, 2015. However, there are continuing differences between California and federal law. When California conforms to federal tax law changes, we do not always adopt all of the changes made at the federal level. For more information, go to **ftb.ca.gov** and search for **conformity**. Additional information can be found in FTB Pub. 1001, Supplemental Guidelines to California Adjustments, the instructions for California Schedule CA (540NR), California Adjustments - Nonresidents or Part-Year Residents, and the Business Entity tax booklets.

The instructions provided with California tax forms are a summary of California tax law and are only intended to aid taxpayers in preparing their state income tax returns. We include information that is most useful to the greatest number of taxpayers in the limited space available. It is not possible to include all requirements of the R&TC in the instructions. Taxpayers should not consider the instructions as authoritative law.

### **Registered Domestic Partners**

For purposes of California income tax, references to a spouse, husband, or wife also refer to a California RDP, unless otherwise specified. When we use the initials RDP, they refer to both a California registered domestic "partner" and a California registered domestic "partnership," as applicable. For more information on RDPs, get FTB Pub. 737, Tax Information for Registered Domestic Partners.

## **California Earned Income Tax Credit**

The refundable California EITC is available to taxpayers who earned wage income subject to California withholding and/or have net earnings from self-employment. This credit is similar to the federal Earned Income Credit (EIC) but with different income limitations. The California EITC reduces your California tax obligation, or allows a refund if no California tax is due. You do not need a child to qualify, but must file a California income tax return to claim the credit and attach a completed form FTB 3514, California Earned Income Tax Credit.

#### Young Child Tax Credit

For taxable years beginning on or after January 1, 2019, the refundable YCTC is available to taxpayers who also qualify for the California EITC and who have at least one qualifying child who is younger than six years old as of the last day of the taxable year. For taxable year 2022, the maximum amount of credit allowable for a qualified taxpayer is \$1,083. The credit amount phases out as earned income exceeds the threshold amount of \$25,000, and completely phases out at \$30,000. For more information, see Step 8, Qualifications for Young Child Tax Credit (YCTC), in the instructions, or go to fib. ca.gov and search for yetc.

## **Expansion for Credits Eligibility**

For taxable years beginning on or after January 1, 2020, California expanded EITC and YCTC eligibility to allow either the federal Individual Tax Identification Number (ITIN) or the Social Security Number (SSN) to be used by all eligible individuals, their spouses, and qualifying children. If an ITIN is used, eligible individuals should provide identifying documents upon request of the Franchise Tax Board (FTB). Any valid SSN can be used, not only those that are valid for work. Additionally, upon receiving a valid SSN, the individual should notify the FTB in the time and manner prescribed by the FTB. The YCTC is available if the eligible individual or spouse has a qualifying child younger than six years old. For more information, see General Information B, Differences in California and Federal Law, Specific Instructions for line 7, and go to ftb.ca.gov and search for eitc.

### **Worker Status: Employees and Independent Contractors**

Some individuals may be classified as independent contractors for federal purposes and employees for California purposes, which may also cause changes in how their income and deductions are classified. For more information, see Specific Instructions, Step 5, line 13 and line 18.

## A Purpose

Use form FTB 3514 to determine whether you qualify to claim the EITC, YCTC, and FYTC, provide information about your qualifying children, if applicable, and to figure the amount of your credits.

## B Differences in California and Federal Law

The differences between California and federal law for the Earned Income Tax Credit are as follows:

- California allows this credit for wage income (wages, salaries, tips and other employee compensation) that is subject to California withholding.
- If you were a nonresident, you must have earned wage income that is subject to California withholding.
- Both your earned income and federal adjusted gross income (AGI) must be less than \$30,001 to qualify for the California credit.
- An eligible individual without a qualifying child is 18 years or older for the California credit.
- You may elect to include all of your (and/or all of your spouse's/RDP's
  if filing jointly) nontaxable military combat pay in earned income for
  California purposes, whether or not you elect to include it for federal
  purposes. Get FTB Pub. 1032, Tax Information for Military Personnel,
  for special rules that apply to military personnel claiming the EITC.
- You may elect to include or exclude Medicaid waiver payments or In Home Supportive Services (IHSS) payment from earned income for the California credit, whether or not you elect to include or exclude them for the federal credit.

 California allows this credit to eligible individuals and their spouses who have a valid federal ITIN or who have qualifying children who have a valid federal ITIN.

## **Specific Instructions**

If certain requirements are met, you or your eligible spouse may claim the EITC, YCTC, or FYTC even if you do not have a valid SSN and instead have a valid federal ITIN. If you have a valid federal ITIN, enter it in the Your SSN or ITIN field at the top of the form. For more information, see the General Information section and Specific Instructions for line 7.

If certain requirements are met, you may claim the EITC even if you do not have a qualifying child. The amount of the credit is greater if you have a qualifying child, and increases with each child that qualifies, up to a maximum of three children. Follow Step 1 through Step 7 to determine if you qualify for the credit and to figure the amount of the credit.

If your EITC was reduced or disallowed for any reason other than a math or clerical error and you now want to take the EITC, then answer "Yes" on line 1b within the form and follow Step 1 through Step 7 to determine if you qualify for the credit.

**Special Rule for Separated Spouses/RDPs.** You can claim the EITC if you are married/RDP, not filing a joint return, had a qualifying child who lived with you for more than half of 2022, **and either** of the following applies:

- You lived apart from your spouse/RDP for the last 6 months of 2022, or
- You are legally separated according to California law under a written separation agreement or a decree of separate maintenance and you did not live in the same household as your spouse/RDP at the end of 2022.

If you meet these requirements, check the box at the top of form FTB 3514. Attach the completed form FTB 3514 to your Form 540 or 540 2EZ, California Resident Income Tax Return, or Form 540NR, California

Nonresident or Part-Year Resident Income Tax Return, if you claim the California EITC.

## **Step 1 Qualifications for All Filers**

a. In taxable year 2022, is the amount on federal Form 1040, U.S. Individual Income Tax Return, or Form 1040-SR, U.S. Tax Return for Seniors, line 11 (federal AGI) less than \$30,001?

Yes Continue.

**No** Stop here, you cannot take the credit.

b. Do you, and your spouse/RDP if filing a joint return, have a valid SSN or federal ITIN? See line 7, "Valid SSN" or "Valid ITIN" within Step 3, Qualifying Child, for a full definition.

Yes If you have a qualifying child, continue to question c. If you do not have a qualifying child, continue to question d.

No Stop here, you cannot take the credit.

c. Do you, and your spouse/RDP if filing a joint return, have a qualifying child who has a valid SSN or federal ITIN?

Yes Continue to question d.

No You may qualify for the EITC as a filer without a qualifying child, continue to question d.

d. Is your filing status married/RDP filing separately?

Yes See note below.

No Continue to question e.

**Note:** Special rule for separated spouses/RDPs. You can claim the EITC if you are married/in an RDP, not filing a joint return for the taxable year, had a qualifying child who lived with you for more than half of 2022, **and either** of the following apply:

- You lived apart from your spouse/RDP for the last 6 months of 2022, or
- You are legally separated according to California law under a written separation agreement or a decree of separate maintenance and you did not live in the same household as your spouse/RDP at the end of 2022.

If your filing status is married/RDP filing separately and you do not meet these requirements, stop here, you cannot take the credit. If you meet these requirements, continue to question e.

e. Are you filing federal Form 2555, Foreign Earned Income?

**Yes** Stop here, you cannot take the credit.

No Continue.

**f.** Were you or your spouse/RDP a nonresident alien for any part of 2022?

Yes If your filing status is married/RDP filing jointly, continue. Otherwise, stop here; you cannot take the credit.

No Continue.

g. If you are filing Form 540NR, did you and your spouse/RDP live in California for at least 183 days?

Yes Continue.

**No** Stop here, you cannot take the credit.

**h.** Complete line 1, line 2, and line 3 on the form. Then go to Step 2.

## Step 2 Investment Income

If you are filing Form 540 or Form 540NR, complete Worksheet 1. If you are filing Form 540 2EZ, complete Worksheet 2.

	Worksheet 1 – Investment Income Form 540 and Form 540NR Filers				
Intere	est and Dividends				
1	Add and enter the amounts from federal Form 1040 or 1040-SR, line 2a and line 2b 1				
2	Enter the amount from federal Form 8814, Parents' Election to Report Child's Interest and Dividends, line 1b				
3	Enter the amount from federal Form 1040 or 1040-SR, line 3b				
4	Enter any amounts from federal Form 8814, line 12 for child's interest and dividends 4				
Capit	tal Gain Net Income				
5	Enter the amount from federal Form 1040 or 1040-SR, line 7 If the result is less than zero, enter -0				
6	Enter the gain from federal Form 4797, Sales of Business Property, line 7. If the amount on that line is a loss, enter -0 (But, if you completed federal Form 4797, line 8 and line 9, enter the amount from line 9 instead)				
7	Subtract line 6 from line 5. (If the result is less than zero, enter -0-) 7				
Passi 8	ive Activities  Enter the total of net income from passive activities included on federal Schedule 1 (Form 1040), Additional Income and Adjustments to Income, line 5 8				
Other	r Activities				
9	Enter any income from the rental of personal property included on federal Schedule 1 (Form 1040), line 8l. If the result is zero or less, enter -09				
10	Enter any expenses related to the rental of personal property included on federal Schedule 1 (Form 1040), line 24b				
11	Subtract line 10 from line 9. (If the result is less than zero, enter -0-) 11				
Inves	stment Income				
12	Add the amounts on lines 1, 2, 3, 4, 7, 8,				
	and 11. Enter the total.  This is your investment income				
13	Is the amount on line 12 more than \$4,389?				
	Yes Stop here, you cannot take the credit. No Enter the amount from line 12 on form FTB 3514, line 4. Go to Step 3.				

## Worksheet 2 - Investment Income Form 540 2EZ Filers Taxable interest. Enter the amount from 1 Nontaxable interest. Add and enter the amounts from federal Form 1099-INT, box 3 and box 8, and the amount from federal 3 **Dividends.** Enter the amount from **Capital gain net income.** Enter the amount **Investment income.** Add line 1, line 2, line 3 5 and line 4. Enter the amount here . . . . . . . . . 5 Is the amount on line 5 more than \$4,389? Stop here, you cannot take the credit. Enter the amount from line 5 on form FTB 3514, line 4. Go to Step 3.

## **Step 3 Qualifying Child**

## **Qualifying Child Definition**

A qualifying child for the EITC is a child who meets the following conditions:

- Is your son, daughter, stepchild, foster child, brother, sister, stepbrother, stepsister, half brother, half sister, or a descendant of any of them (for example, your grandchild, niece, or nephew).
- Is under age 19 at the end of 2022 and younger than you (or your spouse/RDP, if filing jointly), or under age 24 at the end of 2022, a student, and younger than you (or your spouse/RDP, if filing jointly). or any age and permanently and totally disabled.
- Is not filing a joint return for 2022 or is filing a joint return for 2022 only to claim a refund of withheld income tax or estimated tax paid. Get federal Pub. 596, Earned Income Credit, for examples.
- Lived with you in California for more than half of 2022. If the child did not live with you for the required time, see exceptions in the instructions for line 11.

Note: If the child was married/in an RDP or meets the conditions to be a qualifying child of another person (other than your spouse/RDP if filing a joint return), special rules apply. Get federal Pub. 596 for more information.

## **Qualifying Child Questionnaire**

a. Do you have at least one child who meets the conditions to be your qualifying child for the purpose of claiming the EITC?

Yes Continue. No Go to Step 4.

**b.** Are you filing a joint return for 2022?

Complete form FTB 3514, Part III, line 5 through line 12. Yes Go to Step 5.

No Continue.

c. Are you a married/in an RDP taxpayer whose filing status is married/RDP filing separately or head of household?

Yes

Skip questions d and e; go to question f. No

d. Did you and your spouse/RDP have the same principal residence for the last 6 months of 2022?

Yes Continue.

Skip question e; go to question f. No

e. Are you legally separated according to California law under a written separation agreement or a decree of separate maintenance and you lived apart from your spouse/RDP at the end of 2022?

Yes Continue.

No Stop here, you cannot take the credit. f. Could you be a qualifying child of another person for 2022? (Answer "No" if the other person is not required to file, and is not filing, a 2022 tax return or is filing a 2022 return only to claim a refund of withheld income tax or estimated tax paid. Get federal Pub. 596 for examples.)

Stop here, you cannot take the credit. Yes

Complete form FTB 3514, Part III, line 5 through line 12. No Go to Step 5.

**Note:** If your qualifying child is younger than six years old as of the last day of the taxable year, you must list that child's information under Child 1, Child 2, or Child 3 column. Do not include the information of any child younger than six years old in an attachment to the form FTB 3514. See Step 8 and Step 9 in the instructions to see if you qualify for the YCTC.

## Line 7 - SSN or ITIN

The child must have a valid SSN or ITIN, as defined below, unless the child was born and died in 2022. If your child was born alive and died in 2022 and did not have an SSN or an ITIN, write "Died" on this line and attach a copy of the child's birth certificate, death certificate, or hospital medical records or include it according to your software's instructions.

**Valid SSN** – A valid SSN is a number issued by the Social Security Administration without regard to whether it was issued for employment or issued solely for the purpose of receiving federally funded benefits.

Valid ITIN - A valid ITIN is a federal tax processing number issued by the Internal Revenue Service that is not expired or revoked. For taxable years beginning on or after January 1, 2020, a valid federal ITIN can be used to claim the EITC, YCTC, and FYTC. If an ITIN is used, eligible individuals should provide the documents listed below upon request by the FTB:

- Identifying documents acceptable for purposes of obtaining a California driver's license or identification card as authorized by the California Vehicle Code and related regulations for purposes of establishing documents acceptable to prove identity.
- Identifying documents used to report earned income for the taxable year.

Additionally, upon receiving a valid SSN, the individual should notify the FTB in the time and manner prescribed by the FTB. For more information, go to ftb.ca.upv and search for eitc.

An Adoption Taxpayer Identification Number (ATIN) cannot be used to claim EITC. If you or your child has an ATIN and later gets a valid SSN or a valid federal ITIN, you may be able to file an amended return. Use Form 540, 540 2EZ, or 540NR to amend your original or previously filed tax return with Schedule X, California Explanation of Amended Return Changes, attached to the amended return.

If you did not have an SSN or federal ITIN by the due date of your 2022 return (including extensions), you cannot claim the EITC, YCTC, or FYTC on either your original or an amended 2022 return, even if you later get an SSN or federal ITIN. Also, if a child did not have an SSN or federal ITIN by the due date of your return (including extensions), you cannot count that child as a qualifying child in figuring the EITC (or YCTC) on either your original or an amended 2022 return, even if that child later gets an SSN or federal ITIN.

## Line 9a – Student

A student is a child who during any part of 5 calendar months of 2022 was enrolled as a full-time student at a school, or took a full-time, on-farm training course given by a school or a state, county, or local government agency. A school includes a technical, trade, or mechanical school. It does not include an on-the-job training course, correspondence school, or school offering courses only through the Internet.

## Line 9b – Permanently and totally disabled

A person is permanently and totally disabled if, at any time in 2022, the person could not engage in any substantial gainful activity because of a physical or mental condition and a doctor has determined that this condition (a) has lasted or can be expected to last continuously for at least a year, or (b) can be expected to lead to death.

### Line 10 - Child's relationship to you

For additional information, see qualifying child definition.

## Line 11 - Number of days child lived with you

Enter the number of days the child lived with you in California during 2022. To qualify, the child must have the same principal place of residence in California as you for more than half of 2022, defined as 183 days or more (if a leap year, it is 184 days). If the child was born or died in 2022 and your home was the child's home for more than half the time he or she was alive during 2022, enter "365". Do not enter more than 365 days, unless it's a leap year, then enter 366 days. If the child did not live with you for the required time, temporary absences may count as time lived at home. For more information, get federal Pub. 596.

## Line 12 - Child's physical address

Enter the physical address where the child resided during 2022. This should be the address of the principal place of residence in California where the child lived with you for more than half of 2022. If the child lived with you in California for more than half of 2022, but moved within California during this period, this should be the address of the principal place of residence that was shared the longest.

## Step 4 Filer Without a Qualifying Child

a. Is the amount on federal Form 1040 or 1040-SR, line 11 (federal AGI), less than \$30,001?

Yes Continue.

**No** Stop here, you cannot take the credit.

b. Were you (or your spouse/RDP if filing a joint return) at least age 18 at the end of 2022? (Answer "Yes" if you, or your spouse/RDP if filing a joint return, were born on or before January 1, 2005.) If your spouse/RDP died in 2022 (or if you are preparing a return for someone who died in 2022), get federal Pub. 596 for more information before you answer.

Yes Continue.

No Stop here, you cannot take the credit.

c. Was your main home, and your spouse's/RDP's if filing a joint return, in California for more than half of 2022?

Yes Continue.

No Stop here, you cannot take the credit.

d. Are you filing a joint return for 2022? For more information, get federal Pub. 596.

Yes Skip questions e and f; go to Step 5.

No Continue.

e. Could you be a qualifying child of another person for 2022? (Answer "No" if the other person is not required to file, and is not filing a 2022 tax return or is filing a 2022 return only to claim a refund of withheld income tax or estimated tax paid. Get federal Pub. 596 for examples.)

Yes Stop here, you cannot take the credit.

No Continue.

 Can you be claimed as a dependent on someone else's 2022 tax return?

Yes Stop here, you cannot take the credit.

No Go to Step 5.

## Step 5 California Earned Income

Complete line 13 through line 19 to figure your California earned income.

## Line 13 – Wages, salaries, tips, and other employee compensation, subject to California withholding

Enter the total amount of your California wages from your federal Form(s) W-2, Wage and Tax Statement. This amount appears on Form W-2, box 16. Include all of your Medicaid waiver payments or IHSS payments even if the payments are nontaxable for federal purposes.

If you have not reached the minimum retirement age and you received disability payment reported on federal Form 1099-R, Distributions From Pensions, Annuities, Retirement or Profit-Sharing Plans, IRAs, Insurance Contracts, etc., and a distribution code 3 is shown in box 7 of federal

Form 1099-R, include the amount of the disability payment on form FTB 3514, line 13.

**Note:** If you have clergy wages, subtract the self employment tax, if any, that was reported on federal Schedule SE (Form 1040), Self-Employment Tax, and enter the result on form FTB 3514, line 13.

Employees and independent contractors – If the taxpayer's classification for California and federal purposes is different, enter the earned income as wages on line 13 or as business income on line 18 based on the federal classification of income. For example, a taxpayer may be classified as an independent contractor for federal purposes, but as an employee for California purposes. Based on this example, this taxpayer would enter their income as business income on form FTB 3514, line 18. Use your federal classification for EITC purposes only and for all other purposes such as completing other tax forms, schedules, etc., use your California classification.

## Line 14 – IHSS payments

You may elect to include or exclude your Medicaid waiver payments or IHSS payments if the payments are nontaxable for federal purposes. If you elect to exclude such payments from your earned income for California EITC purposes, enter the amount you received as Medicaid waiver payments or IHSS payments that are nontaxable for federal purposes on line 14. If you elect to include such payments, leave line 14 blank. If you are filing a joint return, both you and/or your spouse/RDP can elect to include or exclude your own nontaxable Medicaid waiver payments or IHSS payments for California EITC purposes. Each must elect to include or exclude all such payments, not just a portion of them. You may elect to include or exclude such payments from earned income for California EITC purposes, whether or not you elect to include or exclude them for federal purposes.

# Line 15 – Prison inmate wages and/or pension or annuity from a nonqualified deferred compensation plan or a nongovernmental IRC Section 457 plan

Enter the amount included on line 13, that you received for work performed while an inmate in a penal institution.

Enter the amount included on line 13, that you received as a pension or annuity from a nonqualified deferred compensation plan or a nongovernmental IRC Section 457 plan. This amount may be shown on tederal Form W-2, box 11. If you received such an amount and box 11 is blank, contact your employer for the amount received as a pension or annuity.

## Line 17 – Nontaxable combat pay

Enter the amount from federal Form W-2, box 12, code Q, if you elect to include your nontaxable military combat pay in earned income for EITC purposes. If you are filing a joint return, both you and/or your spouse/RDP can elect to include your own nontaxable military combat pay for EITC purposes. Each must include all of their nontaxable military combat pay, not just a portion of it. You may elect to include nontaxable military combat pay in earned income for California purposes, whether or not you elect to include it for federal purposes.

## Line 18 – Business income or (loss)

If you are self-employed and have net earnings from self-employment, go to Worksheet 3 to figure your business income or loss. Attach a copy of your complete federal return, including any federal Schedule C (Form 1040), Profit or Loss From Business, Schedule F (Form 1040), Profit or Loss From Farming, Schedule SE (Form 1040), and any Schedule K-1 (Form 1065), Partner's Share of Income, Deductions, Credits, etc.

Employees and independent contractors – If the taxpayer's classification for California and federal purposes is different, enter the earned income as wages on line 13 or as business income on line 18 based on the federal classification of income. For example, a taxpayer may be classified as an independent contractor for federal purposes, but as an employee for California purposes. Based on this example, this taxpayer would enter their income as business income on form FTB 3514, line 18. Use your federal classification for EITC purposes only and for all other purposes such as completing other tax forms, schedules, etc., use your California classification.

	Worksheet 3 – Business Income or (Loss)	Lines 18 a-e Business information Enter your business information in the spaces provided. If you have
1	<b>Business income or (loss).</b> Enter the amount from federal Schedule 1 (Form 1040), line 3 <b>1</b>	multiple businesses, use the information from the schedule with the largest net profit (loss).
2	Farm income or (loss). Enter the amount from federal Schedule 1 (Form 1040), line 6 2	Line b – Business address Enter your business address. Enter a street address instead of a box number. Include the suite or room number, if any.
3 4 5	Self-employment earnings from partnerships reported on federal Schedule(s) K-1.  Enter the net profit (or loss) from federal Schedule K-1 (Form 1065), box 14, code A3  Deductible part of self-employment tax.  Enter the amount from federal Schedule 1 (Form 1040), line 15	Line c – Business license number. A business license number is a reference number from a county, city, or state that allows you to engage in a specific business activity within the designated area. If you do not have a business license number, leave line c blank.  Line d – SEIN  Enter your state employer identification number (SEIN) issued by the California Employment Development Department. If you do not have a SEIN, leave line d blank.  Line e – Business code Use the six-digit code from federal Schedule C (Form 1040) or Schedule F (Form 1040), box B.  After completing Step 5, line 18e, go to Step 6.
		100, go 100,
Step (	6 How to Figure the California EITC	
	te the California Earned Income Tax Credit Worksheet below only i ,, after completing Step 6, skip Step 7 and go to Step 8. If you file	f you have earned income greater than zero on line 19. If you file Form 540 or Form 540NR, after completing Step 6, go to Step 7.
Califo	ornia Earned Income Tax Credit Worksheet	
Part I	All Filers	
1 Ente	er your California earned income from form FTB 3514, line 19. If t	he amount is zero or less, stop here 1
colu	k up the amount on line 1 in the EITC Table to find the credit. Be sumn for the number of qualifying children you have. Enter the credit amount on line 2 is zero, stop here. You cannot take the credit.	ure you use the correct lit here 2
	er the amount from federal Form 1040 or 1040-SR, line 11 (federa	al AGI) 3
	the amounts on lines 1 and 3 the same?	
Yes No	Skip line 5; and enter the amount from line 2 on line 6. Go to line 5.	
Part II	Filers Who Answered "No" on Line 4	
<b>5</b> If yo	ou have:	
• N	o qualifying children, is the amount on line 3 less than \$4,248?	
	qualifying child, is the amount on line 3 less than \$6,379?	
• 2	or more qualifying children, is the amount on line 3 less than \$8,	954?
Yes		A. Da anno anno anno altra anno at
No	Look up the amount on line 3 in the ELTC Table to find the credit	t. Be sure you use the correct see credit here 5
	Compare the amounts on line 5 and line 2, enter the <b>smaller</b> an	
Part III	Your Earned Income Tax Credit	
6 This	s is your California earned income tax credit.	

(continued on next page)

# Step 7 How to Figure the Nonresident or Part-Year Resident EITC

If you file Form 540 or 540 2EZ, skip Step 7 and go to Step 8.

## Line 21 - CA Exemption Credit Percentage

If you file Form 540NR, enter your California Exemption Credit Percentage from Form 540NR, line 38 on form FTB 3514, line 21. However, if your total taxable income was less than zero and you entered \$0 on Form 540NR, line 19, complete Worksheet 4 below to compute the correct California Exemption Credit Percentage to enter on form FTB 3514. line 21.

### Worksheet 4 - California Exemption Credit Percentage

Complete this worksheet only if you are a nonresident or part-year resident with negative total taxable income and you entered zero on Form 540NR, line 19.

## Part I Total Taxable Income **1** Enter the amount from Form 540NR, line 17. If a negative amount, enter as negative . . . . . **1** 2 Enter the amount from Form 540NR, line 18 . 2 **3** Total Taxable Income. Subtract line 2 from line 1. Enter the negative result here ...... 3 Part II California Taxable Income 4 Enter the amount from Schedule CA (540NR). Part IV, line 1. If a negative amount, enter as negative ...... 4 5 Enter the amount from Schedule CA (540NR), 6 California Taxable Income. Subtract line 5 from line 4. If a negative amount, enter as negative ...... 6 \_ Part III California Exemption Credit Percentage 7 Subtract line 6 from line 3. If a negative amount, enter as negative ...... 8 Enter the amount from line 3 as a positive amount..... 9 Divide line 7 by line 8. Enter amount as 10 California Exemption Credit Percentage. Subtract line 9 from 1.000. If more than 1, enter 1.000. If less than zero, enter 0. Enter the result as a decimal here and on form FTB 3514, line 21, line 29, or line 40. . . . . . . . . . . . .

## Line 22 - Nonresident or Part-Year Resident EITC

Multiply line 20 by line 21 and enter the result on form FTB 3514, line 22. This amount should also be entered on Form 540NR, line 85.

# Step 8 Qualifications for Young Child Tax Credit (YCTC)

To qualify for the YCTC, you must meet all of the following:

- You have been allowed the California EITC on this form if your
  California earned income is greater than zero or you would otherwise
  have been allowed the California EITC but you have earned income
  of zero dollars or less (see additional requirements after these bullet
  points).
- You have at least one qualifying child for the California EITC.
- Your qualifying child is younger than six years old as of the last day of the taxable year.

Additional requirements must be met if you would otherwise have been allowed the California EITC but you have earned income of zero dollars or less:

- a. You do not have total federal net losses in excess of \$32,490 in the taxable year (this amount will be indexed annually).
- **b.** You do not have total wages, salaries, tips, and other employee compensation in excess of \$32,490 in the taxable year (this amount will be indexed annually).

**Caution:** If you **do not** meet all of the requirements for YCTC, you cannot take this credit.

If you meet all of the requirements for YCTC, complete Part VII, Young Child Tax Credit. If you are a nonresident or part-year resident, also complete Part VIII, Nonresident or Part-Year Resident Young Child Tax Credit.

For taxable years beginning on or after January 1, 2020, California expanded YCTC eligibility for a qualifying child who is younger than 6 years old as of the last day of the taxable year, who has a valid federal ITIN. The child must be a qualifying child of an eligible individual, or the eligible individual's spouse/RDP (if married), who have a valid federal ITIN.

**Note:** If your qualifying child is younger than six years old as of the last day of the taxable year, you must list that child's information under Part III, Qualifying Child Information, Child 1, Child 2, or Child 3 column. **Do not** include the information of any child younger than six years old in an attachment to the form FTB 3514.

## Line 23 - California Earned Income

California earned income for purposes of the YCTC is the same as for the California EITC. Enter the amount from FTB 3514, line 19.

# Line 23a – Total wages, salaries, tips, and other employee compensation

Enter the total amount of wages, salaries, tips, and other employee compensation by adding up the following amounts, if applicable:

- Form FTB 3514, line 13
- Form FTB 3514, line 17
- Nontaxable combat pay that is not elected to be treated as earned income for purposes of EITC and which was not reported on form FTB 3514, line 17
- Wages not subject to California withholding (e.g. out of state wages)

If the amount entered on line 23a exceeds \$32,490, **stop here**, you do not qualify for the credit.

## Line 23b - Total federal net loss

For purposes of this line, federal net loss means the amounts by which total losses generated during the year exceeds total income, without regard to utilization limitations. A few examples of income and losses are:

## Income:

- Wages, salaries, and tips
- Interest, dividends, and pensions
- · Capital gains
- Business income
- Rental income
- Unemployment compensation reported on federal Form 1099-G
- Paid Family Leave Insurance
- U.S. social security benefits
- · Tier 1 and tier 2 railroad retirement payments
- · All other income as applicable

Losses (without regard to utilization limitations):

- Business loss
- Capital loss
- Rental loss
- Farm loss
- All other losses as applicable
- Do not include carryover losses from prior years

The lists included within this line instructions are not intended to be all-inclusive when calculating the amount of net loss.

Do not enter the amount of total federal net loss on this line. If your amount of total federal net loss exceeds \$32,490, check the box on line 23b and **stop here**, you **do not** qualify for the credit.

## Line 25 - Excess Earned Income over threshold

Subtract the \$25,000 threshold amount from your California earned income entered on line 23 and enter the excess amount on line 25.

## Line 26 and Line 27

For every \$100 over the threshold amount, your credit is reduced by \$21.66.

## Line 28 - Young Child Tax Credit

This is the amount of your allowable YCTC to claim on your tax return. This amount should also be entered on Form 540, line 76; or Form 540 2EZ, line 23b. If you file Form 540 or 540 2EZ, skip Step 9 and go to Step 10. If you file Form 540NR, go to Step 9.

# Step 9 Nonresident or Part-Year Resident Young Child Tax Credit (YCTC)

If you file Form 540 or 540 2EZ, skip Step 9 and go to Step 10.

## Line 29 - CA exemption credit percentage

If you file Form 540NR, enter your California Exemption Credit Percentage from Form 540NR, line 38 on form FTB 3514, line 29. However, if you completed Worksheet 4, enter the California Exemption Credit Percentage from Worksheet 4, line 10 on form FTB 3514, line 29.

## Line 30 – Nonresident or part-year resident YCTC

Multiply line 28 by line 29 and enter the result on form FTB 3514, line 30. This amount should also be entered on Form 540NR, line 86.

# Step 10 Qualifications for Foster Youth Tax Credit (FYTC)

To qualify for the FYTC, you must meet all of the following:

- You have been allowed a California EITC on this form.
- You are at least 18 years old and younger than 26 years old as of the last day of the taxable year.
- You were in foster care while 13 years of age or older and placed through the California foster care system.

**Caution:** If you **do not** meet all of the requirements for FYTC, you cannot take this credit.

If you meet all of the requirements for FYTC, complete Part IX, Foster Youth Tax Credit. If you are a nonresident or part-year resident, also complete Part X, Nonresident or Part-Year Resident Foster Youth Tax Credit.

## Line 31 – Who is claiming the FYTC

Form FTB 3514 asks who is claiming the credit. You must check the box that applies to you (either Primary Taxpayer or Spouse/RDP) to claim the credit. You may only claim the credit for yourself. If you and your spouse/RDP both qualify for the credit, you each must check the box that applies to you.

To claim the FYTC, you must complete line 31 and line 33 of form FTB 3514 and sign your tax return.

## **Line 32 – Qualifying foster youth information**

If the first name and/or last name provided on the tax return is different from the first name and/or last name while in foster care, provide the name while in foster care in the applicable spaces provided.

### Line 33 – Consent and authorization

Check the box to indicate your consent and authorization for the California Department of Social Services (CDSS) to share limited information about you with the California Franchise Tax Board for purposes of verifying your eligibility for the FYTC. You may only provide consent for yourself. Consent is optional.

If you are not checking the applicable box to provide consent, attach to this return a letter issued by a county or state agency confirming each individual who claims the FYTC status as a foster youth at or after age 13, or other proof of status as a condition of receiving the FYTC. Below are samples of other proof/supporting documentation that may be provided:

- CDSS Foster Care Verification Form
- · County-issued letter

If consent and/or the proof you submit does not result in satisfactory proof of your eligibility, we may contact you to provide additional proof, which may delay a decision on your eligibility.

To request information needed to verify your status as a foster youth at or after age 13, contact:

California Department of Social Services
Telephone: 916.651.8848
Email: piar@dss.ca.gov

Mail: 744 P Street, Sacramento, CA 95814

Out-of-State Inquiries: cdss.osi@dss.ca.gov

A decision on your eligibility for the FYTC may be delayed or denied if your eligibility is not confirmed by CDSS or you do not provide satisfactory proof of your eligibility to the FTB. For that reason, we recommend that you check the applicable box to provide your consent and/or attach proof of your status as a foster youth at or after age 13 to your tax return.

You must sign your tax return and attach form FTB 3514 to your return.

## Line 34 - California Earned Income

California earned income for purposes of the FYTC is the same as for the California EITC. Enter the amount from form FTB 3514, line 19.

## Line 36 – Excess Earned Income over threshold

Subtract the \$25,000 threshold amount from your California earned income entered on line 34 and enter the excess amount on line 36.

## Line 37 and Line 38

For every \$100 over the threshold amount, the credit is reduced by \$21.66 if either the taxpayer or spouse/RDP is claiming the FYTC, and by \$43.32 if both taxpayer and spouse/RDP are claiming the FYTC.

### Line 39 – Foster Youth Tax Credit

This is the amount of your allowable FYTC to claim on your tax return. This amount should also be entered on Form 540, line 77; or Form 540 2EZ, line 23c. If you file Form 540 or 540 2EZ, stop here, do not go to Step 11.

# Step 11 Nonresident or Part-Year Resident Foster Youth Tax Credit (FYTC)

## Line 40 – CA exemption credit percentage

If you file Form 540NR, enter your California Exemption Credit Percentage from Form 540NR, line 38 on form FTB 3514, line 40. However, if you completed Worksheet 4, enter the California Exemption Credit Percentage from Worksheet 4, line 10 on form FTB 3514, line 40.

## Line 41 – Nonresident or part-year resident FYTC

Multiply line 39 by line 40 and enter the result on form FTB 3514, line 41. This amount should also be entered on Form 540NR, line 87.

## Franchise Tax Board Privacy Notice on Collection

Our privacy notice can be found in annual tax booklets or online. Go to **ftb.ca.gov/privacy** to learn about our privacy policy statement, or go to **ftb.ca.gov/forms** and search for **1131** to locate FTB 1131 EN-SP, Franchise Tax Board Privacy Notice on Collection — Aviso de Privacidad del Franchise Tax Board sobre la Recaudación. To request this notice by mail, call 800.338.0505 and enter form code **948** when instructed.

## **2022 Earned Income Tax Credit Table**

Caution: This is not a tax table.

- 1. To find your credit, read down the "At least But not over" columns and find the line that includes the amount you were told to look up from your California Earned Income Tax Credit Worksheet.
- 2. Then, go to the column that includes the number of qualifying children you have. Enter the credit from that column on your California Earned Income Tax Credit Worksheet.

If the amoun looking u the workshe	p from	And vou	r number of	qualifying ch	ildren is
At	But Not	0	1	2	3
least	Over		Your cre	dit is	
1	50	2	7	9	10
51	100	5	22	26	29
101	150	8	36	43	48
151	200	11	51	60	67
201	250	15	65	77	86
251	300	18	80	94	105
301	350	21	94	111	125
351	400	24	109	128	144
401	450	28	123	145	163
451	500	31	137	162	182
501	550	34	152	179	201
551	600	37	166	196	220
601	650	41	181	213	239
651	700	44	195	230	258
701	750	47	210	247	278
751	800	50	224	264	297
801	850	54	239	281	316
851	900	57	253	298	335
901	950	60	267	315	354
951	1000	63	282	332	373
1001	1050	67	296	349	392
1051	1100	70	311	366	411
1101	1150	73	325	383	431
1151	1200	76	340	400	450
1201	1250	80		417	469
1251	1300	83	369	434	488
1301	1350	86	383	451	507
1351	1400	89	398	468	526
1401	1450	93	412	485	545
1451	1500	96	426	502	564
1501	1550	99	441	519 526	584
1551	1600	102	455	536	603
1601	1650 1700	106	470	553 570	622
1651 1701	1750	109 112	484 499	570 587	641 660
1701	1800	115	513	604	679
1801	1850	119	528	621	698
	1900		542		717
1851 1901	1950	122 125		638	
			556 571	655 672	737 756
1951	2000	128	571	672	756

lo	oking u	nt you are ip from eet is	And you	r number of	qualifying ch	ildren is
	At least	But Not Over	0	1 Your cre	2 dit is	3
	2001	2050	132	585	689	775
	2051	2100	135	600	706	794
	2101	2150	138	614	723	813
	2151	2200	141	629	740	832
	2201	2250	145	643	757	851
	2251	2300	148	658	774	870
	2301	2350	151	672	791	890
	2351	2400	154	687	808	909
	2401	2450	158	701	825	928
	2451	2500	161	715	842	947
	2501	2550	164	730	859	966
	2551	2600	167	744	876	985
	2601	2650	171	759	893	1,004
	2651	2700	174	773	910	1,023
	2701	2750	177	788	927	1,043
	2751	2800	180	802	944	1,062
	2801	2850	184	817	961	1,081
	2851	2900	187	831	978	1,100
	2901	2950	190	845	995	1,119
	2951	3000	193	860	1,012	1,138
	3001	3050	197	874	1,029	1,157
	3051	3100	200	889	1,046	1,176
	3101	3150	203	903	1,063	1,196
	3151	3200	206	918	1,080	1,215
	3201	3250	210	932	1,097	1,234
	3251	3300	213	947	1,114	1,253
	3301	3350	216	961	1,131	1,272
	3351	3400	219	976	1,148	1,291
	3401	3450	223	990	1,165	1,310
	3451	3500	226	1,004	1,182	1,329
İ	3501	3550	229	1,019	1,199	1,349
	3551	3600	232	1,033	1,216	1,368
	3601	3650	236	1,048	1,233	1,387
	3651	3700	239	1,062	1,250	1,406
	3701	3750	242	1,077	1,267	1,425
	3751	3800	246	1,091	1,284	1,444
	3801	3850	249	1,106	1,301	1,463
	3851	3900	252	1,120	1,318	1,482
	3901	3950	255	1,134	1,335	1,502
	3951	4000	259	1,149	1,352	1,521

Caution: This is not a tax table.

- 1. To find your credit, read down the "At least But not over" columns and find the line that includes the amount you were told to look up from your California Earned Income Tax Credit Worksheet.
- 2. Then, go to the column that includes the number of qualifying children you have. Enter the credit from that column on your California Earned Income Tax Credit Worksheet.

	If the amount you are looking up from					
the workshe	et is	And your i	number of qu	alifying child	ren is	
At least	But Not Over	0	1 Your credit	2 is	3	
4001	4050	262	1,163	1,369	1,540	
4051	4100	265	1,178	1,386	1,559	
4101	4150	268	1,192	1,403	1,578	
4151	4200	272	1,207	1,420	1,597	
4201	4250	275	1,221	1,437	1,616	
4251	4300	274	1,236	1,454	1,635	
4301	4350	271	1,250	1,471	1,655	
4351	4400	268	1,265	1,488	1,674	
4401	4450	265	1,279	1,505	1,693	
4451	4500	261	1,293	1,522	1,712	
4501	4550	258	1,308	1,539	1,731	
4551	4600	255	1,322	1,556	1,750	
4601	4650	252	1,337	1,573	1,769	
4651	4700	248	1,351	1,590	1,788	
4701	4750	245	1,366	1,607	1,808	
4751	4800	242	1,380	1,624	1,827	
4801	4850	239	1,395	1,641	1,846	
4851	4900	235	1,409	1,658	1,865	
4901	4950	232	1,423	1,675	1,884	
4951	5000	230	1,438	1,692	1,903	
5001	5050	230	1,452	1,709	1,922	
5051	5100	229	1,467	1,726	1,941	
5101	5150	229	1,481	1,743	1,961	
5151	5200	228	1,496	1,760	1,980	
5201	5250	228	1,510	1,777	1,999	
5251	5300	227	1,525	1,794	2,018	
5301	5350	227	1,539	1,811	2,037	
5351	5400	226	1,554	1,828	2,056	
5401	5450	226	1,568	1,845	2,075	
5451	5500	226	1,582	1,862	2,094	
5501	5550	225	1,597	1,879	2,114	
5551	5600	225	1,611	1,896	2,133	
5601	5650	224	1,626	1,913	2,152	
5651	5700	224	1,640	1,930	2,171	
5701	5750	223	1,655	1,947	2,190	
5751	5800	223	1,669	1,964	2,209	
5801	5850	222	1,684	1,981	2,228	
5851	5900	222	1,698	1,998	2,247	
5901	5950	221	1,712	2,015	2,267	
5951	6000	221	1,727	2,032	2,286	

10	ooking u	nt you are ip from eet is	And your	number of qu	alifying child	ren is
	At least	But Not Over	0	1 Your credit	2 is	3
	6001	6050	220	1,741	2,049	2,305
	6051	6100	220	1,756	2,066	2,324
	6101	6150	220	1,770	2,083	2,343
	6151	6200	219	1,785	2,100	2,362
	6201	6250	219	1,799	2,117	2,381
	6251	6300	218	1,814	2,134	2,400
	6301	6350	218	1,828	2,151	2,420
	6351	6400	217	1,843	2,168	2,439
	6401	6450	217	1,830	2,185	2,458
	6451	6500	216	1,816	2,202	2,477
	6501	6550	216	1,801	2,219	2,496
	6551	6600	215	1,787	2,236	2,515
	6601	6650	215	1,772	2,253	2,534
	6651	6700	215	1,758	2,270	2,553
	6701	6750	214	1,743	2,287	2,573
	6751	6800	214	1,729	2,304	2,592
	6801	6850	213	1,714	2,321	2,611
	6851	6900	213	1,700	2,338	2,630
	6901	6950	212	1,686	2,355	2,649
	6951	7000	212	1,671	2,372	2,668
	7001	7050	211	1,657	2,389	2,687
	7051	7100	211	1,642	2,406	2,706
	7101	7150	210	1,628	2,423	2,726
	7151	7200	210	1,613	2,440	2,745
	7201	7250	209	1,599	2,457	2,764
	7251	7300	209	1,584	2,474	2,783
	7301	7350	209	1,570	2,491	2,802
	7351	7400	208	1,556	2,508	2,821
	7401	7450	208	1,541	2,525	2,840
	7451	7500	207	1,527	2,542	2,859
	7501	7550	207	1,512	2,559	2,879
	7551	7600	206	1,498	2,576	2,898
	7601	7650	206	1,483	2,593	2,917
	7651	7700	205	1,469	2,610	2,936
	7701	7750	205	1,454	2,627	2,955
	7751	7800	204	1,440	2,644	2,974
	7801	7850	204	1,425	2,661	2,993
	7851	7900	204	1,411	2,678	3,012
	7901	7950	203	1,397	2,695	3,032
	7951	8000	203	1,382	2,712	3,051

Caution: This is not a tax table.

- 1. To find your credit, read down the "At least But not over" columns and find the line that includes the amount you were told to look up from your California Earned Income Tax Credit Worksheet.
- 2. Then, go to the column that includes the number of qualifying children you have. Enter the credit from that column on your California Earned Income Tax Credit Worksheet.

If the amount	from				
the workshee	et is		number of qua		
At least	But Not Over	0	1 Your credit	is	3
8001	8050	202	1,368	2,729	3,070
8051	8100	202	1,353	2,746	3,089
8101	8150	201	1,339	2,763	3,108
8151	8200	201	1,324	2,780	3,127
8201	8250	200	1,310	2,797	3,146
8251	8300	200	1,295	2,814	3,165
8301	8350	199	1,281	2,831	3,185
8351	8400	199	1,267	2,848	3,204
8401	8450	198	1,252	2,865	3,223
8451	8500	198	1,238	2,882	3,242
8501	8550	198	1,223	2,899	3,261
8551	8600	197	1,209	2,916	3,280
8601	8650	197	1,194	2,933	3,299
8651	8700	196	1,180	2,950	3,318
8701	8750	196	1,165	2,967	3,338
8751	8800	195	1,151	2,984	3,357
8801	8850	195	1,136	3,001	3,376
8851	8900	194	1,122	3,018	3,395
8901	8950	194	1,108	3,035	3,414
8951	9000	193	1,093	3,037	3,417
9001	9050	193	1,079	3,020	3,398
9051	9100	192	1,064	3,003	3,378
9101	9150	192	1,050	2,986	3,359
9151	9200	192	1,035	2,969	3,340
9201	9250	191	1,021	2,952	3,321
9251	9300	191	1,006	2,935	3,302
9301	9350	190	992	2,918	3,283
9351	9400	190	978	2,901	3,264
9401	9450	189	963	2,884	3,245
9451	9500	189	949	2,867	3,225
9501	9550	188	934	2,850	3,206
9551	9600	188	920	2,833	3,187
9601	9650	187	905	2,816	3,168
9651	9700	187	891	2,799	3,149
9701	9750	187	876	2,782	3,130
9751	9800	186	862	2,765	3,111
9801	9850	186	847	2,748	3,092
9851	9900	185	833	2,731	3,072
9901	9950	185	819	2,714	3,053
9951	10000	184	804	2,697	3,034

If the amount looking up the workshee	from	And your n	umber of qua	alifying child	ren is
At least	But Not Over	0	1 Your credit	2 is	3
10001	10050	184	790	2,680	3,015
10051	10100	183	775	2,663	2,996
10101	10150	183	761	2,646	2,977
10151	10200	182	746	2,629	2,958
10201	10250	182	732	2,612	2,939
10251	10300	181	717	2,595	2,919
10301	10350	181	703	2,578	2,900
10351	10400	181	689	2,561	2,881
10401	10450	180	674	2,544	2,862
10451	10500	180	660	2,527	2,843
10501	10550	179	645	2,510	2,824
10551	10600	179	631	2,493	2,805
10601	10650	178	616	2,476	2,786
10651	10700	178	602	2,459	2,766
10701	10750	177	587	2,442	2,747
10751	10800	177	578	2,425	2,728
10801	10850	176	577	2,408	2,709
10851	10900	176	575	2,391	2,690
10901	10950	176	574	2,374	2,671
10951	11000	175	572	2,357	2,652
11001	11050	175	571	2,340	2,633
11051	11100	174	569	2,323	2,613
11101	11150	174	568	2,306	2,594
11151	11200	173	566	2,289	2,575
11201	11250	173	565	2,272	2,556
11251	11300	172	563	2,255	2,537
11301	11350	172	562	2,238	2,518
11351	11400	171	560	2,221	2,499
11401	11450	171	558	2,204	2,480
11451	11500	170	557	2,187	2,460
11501	11550	170	555	2,170	2,441
11551	11600	170	554	2,153	2,422
11601	11650	169	552	2,136	2,403
11651	11700	169	551	2,119	2,384
11701	11750	168	549	2,102	2,365
11751	11800	168	548	2,085	2,346
11801	11850	167	546	2,068	2,327
11851	11900	167	545	2,051	2,307
11901	11950	166	543	2,034	2,288
11951	12000	166	542	2,017	2,269

Caution: This is not a tax table.

- 1. To find your credit, read down the "At least But not over" columns and find the line that includes the amount you were told to look up from your California Earned Income Tax Credit Worksheet.
- 2. Then, go to the column that includes the number of qualifying children you have. Enter the credit from that column on your California Earned Income Tax Credit Worksheet.

	If the amount you are looking up from					
the workshe	et is	And your n	umber of qu	alifying child	ren is	
At least	But Not Over	0	1 Your credit	is	3	
12001	12050	165	540	2,000	2,250	
12051	12100	165	539	1,983	2,231	
12101	12150	164	537	1,966	2,212	
12151	12200	164	536	1,949	2,193	
12201	12250	164	534	1,932	2,174	
12251	12300	163	533	1,915	2,154	
12301	12350	163	531	1,898	2,135	
12351	12400	162	530	1,881	2,116	
12401	12450	162	528	1,864	2,097	
12451	12500	161	527	1,847	2,078	
12501	12550	161	525	1,830	2,059	
12551	12600	160	524	1,813	2,040	
12601	12650	160	522	1,796	2,021	
12651	12700	159	521	1,779	2,001	
12701	12750	159	519	1,762	1,982	
12751	12800	159	518	1,745	1,963	
12801	12850	158	516	1,728	1,944	
12851	12900	158	515	1,711	1,925	
12901	12950	157	513	1,694	1,906	
12951	13000	157	512	1,677	1,887	
13001	13050	156	510	1,660	1,868	
13051	13100	156	509	1,643	1,848	
13101	13150	155	507	1,626	1,829	
13151	13200	155	506	1,609	1,810	
13201	13250	154	504	1,592	1,791	
13251	13300	154	503	1,575	1,772	
13301	13350	153	501	1,558	1,753	
13351	13400	153	500	1,541	1,734	
13401	13450	153	498	1,524	1,715	
13451	13500	152	497	1,507	1,695	
13501	13550	152	495	1,490	1,676	
13551	13600	151	494	1,473	1,657	
13601	13650	151	492	1,456	1,638	
13651	13700	150	491	1,439	1,619	
13701	13750	150	489	1,422	1,600	
13751	13800	149	488	1,405	1,581	
13801	13850	149	486	1,388	1,562	
13851	13900	148	485	1,371	1,542	
13901	13950	148	483	1,354	1,523	
13951	14000	148	482	1,337	1,504	

If the amount looking up the workshee	from	And your nu	mber of qu	alifying child	ren is
At least	But Not Over	0	1 Your credit	2 is	3
14001	14050	147	480	1,320	1,485
14051	14100	147	479	1,303	1,466
14101	14150	146	477	1,286	1,447
14151	14200	146	476	1,269	1,428
14201	14250	145	474	1,252	1,409
14251	14300	145	473	1,235	1,389
14301	14350	144	471	1,218	1,370
14351	14400	144	470	1,201	1,351
14401	14450	143	468	1,184	1,332
14451	14500	143	467	1,167	1,313
14501	14550	142	465	1,150	1,294
14551	14600	142	464	1,133	1,275
14601	14650	142	462	1,116	1,256
14651	14700	141	461	1,099	1,236
14701	14750	141	459	1,082	1,217
14751	14800	140	458	1,065	1,198
14801	14850	140	456	1,048	1,179
14851	14900	139	455	1,031	1,160
14901	14950	139	453	1,014	1,141
14951	15000	138	452	997	1,122
15001	15050	138	450	980	1,103
15051	15100	137	449	963	1,083
15101	15150	137	447	946	1,064
15151	15200	136	446	929	1,045
15201	15250	136	444	912	1,026
15251	15300	136	443	895	1,007
15301	15350	135	441	878	988
15351	15400	135	440	861	969
15401	15450	134	438	844	950
15451	15500	134	437	827	930
15501	15550	133	435	810	911
15551	15600	133	434	793	892
15601	15650	132	432	776	873
15651	15700	132	431	759	854
15701	15750	131	429	742	835
15751	15800	131	428	725	816
15801	15850	131	426	708	797
15851	15900	130	425	691	777
15901	15950	130	423	674	758
15951	16000	129	422	657	739

Caution: This is not a tax table.

- 1. To find your credit, read down the "At least But not over" columns and find the line that includes the amount you were told to look up from your California Earned Income Tax Credit Worksheet.
- 2. Then, go to the column that includes the number of qualifying children you have. Enter the credit from that column on your California Earned Income Tax Credit Worksheet.

If the amount looking up the workshee	from	And you	r number of	qualifying ch	ildren is
At least	But Not Over	0	1 Vour cre	dit is	3
16001	16050	129	420	640	720
16051	16100	128	419	623	701
16101	16150	128	417	606	682
16151	16200	127	416	589	663
16201	16250	127	414	578	644
16251	16300	126	413	576	624
16301	16350	126	411	574	605
16351	16400	125	410	572	586
16401	16450	125	408	569	577
16451	16500	125	407	567	575
16501	16550	124	405	565	573
16551	16600	124	404	563	571
16601	16650	123	402	561	569
16651	16700	123	401	559	567
16701	16750	122	399	557	564
16751	16800	122	398	555	562
16801	16850	121	396	553	560
16851	16900	121	395	551	558
16901	16950	120	393	548	556
16951	17000	120	391	546	554
17001	17050	120	390	544	552
17051	17100	119	388	542	550
17101	17150	119	387	540	547
17151	17200	118	385	538	545
17201	17250	118	384	536	543
17251	17300	117	382	534	541
17301	17350	117	381	532	539
17351	17400	116	379	530	537
17401	17450	116	378	528	535
17451	17500	115	376	525	532
17501	17550	115	375	523	530
17551	17600	114	373	521	528
17601	17650	114	372	519	526
17651	17700	114	370	517	524
17701	17750	113	369	515	522
17751	17800	113	367	513	520
17801	17850	112	366	511	518
17851	17900	112	364	509	515
17901	17950	111	363	507	513
17951	18000	111	361	504	511

If the amount looking up the workshee	from	And your n	umber of qua	lifying childr	en is
At least	But Not Over	0	1 Your credit i	2	3
18001	18050	110	360	502	509
18051	18100	110	358	502	509
18101	18150	109	357	498	505
18151	18200	109	355	496	503
18201	18250	108	354	494	501
18251	18300	108	352	492	498
18301	18350	108	351	490	496
18351	18400	107	349	488	494
18401	18450	107	348	486	492
18451	18500	106	346	483	490
18501	18550	106	345	481	488
18551	18600	105	343	479	486
18601	18650	105	342	477	484
18651	18700	104	340	475	481
18701	18750	104	339	473	479
18751	18800	103	337	471	477
18801	18850	103	336	469	475
18851	18900	103	334	467	473
18901	18950	102	333	465	471
18951	19000	102	331	462	469
19001	19050	101	330	460	466
19051	19100	101	328	458	464
19101	19150	100	327	456	462
19151	19200	100	325	454	460
19201	19250	99	324	452	458
19251	19300	99	322	450	456
19301	19350	98	321	448	454
19351	19400	98	319	446	452
19401	19450	97	318	444	449
19451	19500	97	316	441	447
19501	19550	97	315	439	445
19551	19600	96	313	437	443
19601	19650	96	312	435	441
19651	19700	95	310	433	439
19701	19750	95	309	431	437
19751	19800	94	307	429	435
19801	19850	94	306	427	432
19851	19900	93	304	425	430
19901	19950	93	303	423	428
19951	20000	92	301	420	426

Caution: This is not a tax table.

- 1. To find your credit, read down the "At least But not over" columns and find the line that includes the amount you were told to look up from your California Earned Income Tax Credit Worksheet.
- 2. Then, go to the column that includes the number of qualifying children you have. Enter the credit from that column on your California Earned Income Tax Credit Worksheet.

If the amount looking up the workshee	from	And your n	umber of qua	lifying childr	en is
At least	But Not Over	0	1 Your credit i	2 s	3
20001	20050	92	300	418	424
20051	20100	92	298	416	422
20101	20150	91	297	414	420
20151	20200	91	295	412	417
20201	20250	90	294	410	415
20251	20300	90	292	408	413
20301	20350	89	291	406	411
20351	20400	89	289	404	409
20401	20450	88	288	402	407
20451	20500	88	286	399	405
20501	20550	87	285	397	403
20551	20600	87	283	395	400
20601	20650	86	282	393	398
20651	20700	86	280	391	396
20701	20750	86	279	389	394
20751	20800	85	277	387	392
20801	20850	85	276	385	390
20851	20900	84	274	383	388
20901	20950	84	273	381	386
20951	21000	83	271	378	383
21001	21050	83	270	376	381
21051	21100	82	268	374	379
21101	21150	82	267	372	377
21151	21200	81	265	370	375
21201	21250	81	264	368	373
21251	21300	80	262	366	371
21301	21350	80	261	364	369
21351	21400	80	259	362	366
21401	21450	79	258	360	364
21451	21500	79	256	357	362
21501	21550	78	255	355	360
21551	21600	78	253	353	358
21601	21650	77	252	351	356
21651	21700	77	250	349	354
21701	21750	76	249	347	351
21751	21800	76	247	345	349
21801	21850	75	246	343	347
21851	21900	75	244	341	345
21901	21950	75	243	339	343
21951	22000	74	241	336	341

If the amount looking up the workshee	from	And your i	number of qua	lifying childr	en is
At least	But Not Over	0	1 Your credit	2 is	3
22001	22050	74	240	334	339
22051	22100	73	238	332	337
22101	22150	73	237	330	334
22151	22200	72	235	328	332
22201	22250	72	234	326	330
22251	22300	71	232	324	328
22301	22350	71	231	322	326
22351	22400	70	229	320	324
22401	22450	70	228	318	322
22451	22500	69	226	315	320
22501	22550	69	224	313	317
22551	22600	69	223	311	315
22601	22650	68	221	309	313
22651	22700	68	220	307	311
22701	22750	67	218	305	309
22751	22800	67	217	303	307
22801	22850	66	215	301	305
22851	22900	66	214	299	303
22901	22950	65	212	297	300
22951	23000	65	211	294	298
23001	23050	64	209	292	296
23051	23100	64	208	290	294
23101	23150	64	206	288	292
23151	23200	63	205	286	290
23201	23250	63	203	284	288
23251	23300	62	202	282	285
23301	23350	62	200	280	283
23351	23400	61	199	278	281
23401	23450	61	197	276	279
23451	23500	60	196	273	277
23501	23550	60	194	271	275
23551	23600	59	193	269	273
23601	23650	59	191	267	271
23651	23700	58	190	265	268
23701	23750	58	188	263	266
23751	23800	58	187	261	264
23801	23850	57	185	259	262
23851	23900	57	184	257	260
23901	23950	56	182	255	258
23951	24000	56	181	252	256

Caution: This is not a tax table.

- 1. To find your credit, read down the "At least But not over" columns and find the line that includes the amount you were told to look up from your California Earned Income Tax Credit Worksheet.
- 2. Then, go to the column that includes the number of qualifying children you have. Enter the credit from that column on your California Earned Income Tax Credit Worksheet.

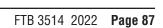
If the amoun					
the workshe		And you	r number of (	qualifying ch	ildren is
At least	But Not Over	0	1 Your cred	2 dit is	3
24001	24050	55	179	250	254
24051	24100	55	178	248	251
24101	24150	54	176	246	249
24151	24200	54	175	244	247
24201	24250	53	173	242	245
24251	24300	53	172	240	243
24301	24350	52	170	238	241
24351	24400	52	169	236	239
24401	24450	52	167	234	237
24451	24500	51	166	231	234
24501	24550	51	164	229	232
24551	24600	50	163	227	230
24601	24650	50	161	225	228
24651	24700	49	160	223	226
24701	24750	49	158	221	224
24751	24800	48	157	219	222
24801	24850	48	155	217	219
24851	24900	47	154	215	217
24901	24950	47	152	213	215
24951	25000	47	151	210	213
25001	25050	46	149	208	211
25051	25100	46	148	206	209
25101	25150	45	146	204	207
25151	25200	45	145	202	205
25201	25250	44	143	200	202
25251	25300	44	142	198	200
25301	25350	43	140	196	198
25351	25400	43	139	194	196
25401	25450	42	137	192	194
25451	25500	42	136	189	192
25501	25550	41	134	187	190
25551	25600	41	133	185	188
25601	25650	41	131	183	185
25651	25700	40	130	181	183
25701	25750	40	128	179	181
25751	25800	39	127	177	179
25801	25850	39	125	175	177
25851	25900	38	124	173	175
25901	25950	38	122	171	173
25951	26000	37	121	168	171

If the amount looking up the workshee	from	And your	number of q	ualifying chi	ldren is
At least	But Not Over	0	1 Your cred	2 it is	3
26001	26050	37	119	166	168
26051	26100	36	118	164	166
26101	26150	36	116	162	164
26151	26200	36	115	160	162
26201	26250	35	113	158	160
26251	26300	35	112	156	158
26301	26350	34	110	154	156
26351	26400	34	109	152	153
26401	26450	33	107	150	151
26451	26500	33	106	147	149
26501	26550	32	104	145	147
26551	26600	32	103	143	145
26601	26650	31	101	141	143
26651	26700	31	100	139	141
26701	26750	30	98	137	139
26751	26800	30	97	135	136
26801	26850	30	95	133	134
26851	26900	29	94	131	132
26901	26950	29	92	129	130
26951	27000	28	91	126	128
27001	27050	28	89	124	126
27051	27100	27	88	122	124
27101	27150	27	86	120	122
27151	27200	26	85	118	119
27201	27250	26	83	116	117
27251	27300	25	82	114	115
27301	27350	25	80	112	113
27351	27400	24	79	110	111
27401	27450	24	77	108	109
27451	27500	24	76	106	107
27501	27550	23	74	103	104
27551	27600	23	73	101	102
27601	27650	22	71	99	100
27651	27700	22	70	97	98
27701	27750	21	68	95	96
27751	27800	21	67	93	94
27801	27850	20	65	91	92
27851	27900	20	64	89	90
27901	27950	19	62	87	87
27951	28000	19	61	85	85

Caution: This is not a tax table.

- 1. To find your credit, read down the "At least But not over" columns and find the line that includes the amount you were told to look up from your California Earned Income Tax Credit Worksheet.
- 2. Then, go to the column that includes the number of qualifying children you have. Enter the credit from that column on your California Earned Income Tax Credit Worksheet.

If the amoun					
looking up the workshe		And your nu	mber of qual	lifying childre	n is
At least	But Not Over	0	1 Your credit is	2 S	3
28001	28050	19	59	82	83
28051	28100	18	57	80	81
28101	28150	18	56	78	79
28151	28200	17	54	76	77
28201	28250	17	53	74	75
28251	28300	16	51	72	73
28301	28350	16	50	70	70
28351	28400	15	48	68	68
28401	28450	15	47	66	66
28451	28500	14	45	64	64
28501	28550	14	44	61	62
28551	28600	13	42	59	60
28601	28650	13	41	57	58
28651	28700	13	39	55	56
28701	28750	12	38	53	53
28751	28800	12	36	51	51
28801	28850	11	35	49	49
28851	28900	11	33	47	47
28901	28950	10	32	45	45
28951	29000	10	30	43	43
29001	29050	9	29	40	41
29051	29100	9	27	38	38
29101	29150	8	26	36	36
29151	29200	8	24	34	34
29201	29250	8	23	32	32
29251	29300	7	21	30	30
29301	29350	7	20	28	28
29351	29400	6	18	26	26
29401	29450	6	17	24	24
29451	29500	5	15	22	21
29501	29550	5	14	19	19
29551	29600	4	12	17	17
29601	29650	4	11	15	15
29651	29700	3	9	13	13
29701	29750	3	8	11	11
29751	29800	2	6	9	9
29801	29850	2	5	7	7
29851	29900	2	3	5	4
29901	29950	1	2	3	2
29951	30000	1	11	11	1



## **2022 California Tax Rate Schedules**



To e-file and eliminate the math, go to ftb.ca.gov. To figure your tax online, go to ftb.ca.gov/tax-rates.

Use only if your taxable income on Form 540NR, line 19 is more than \$100,000. If \$100,000 or less, use the Tax Table.

	If the amount on Form 540NR, line 19 is over – But not over –	Enter on Form 540NR, line 31	of the amount over –
Schedule X – Use if your filing status is	\$ 0 \$ 10,099	\$ 0.00 + 1.00%	\$ 0
	10,099 23,942	100.99 + 2.00%	10,099
	23,942 37,788	377.85 + 4.00%	23,942
	37,788 52,455	931.69 - 6.00%	37,788
Single or Married/RDP Filing Separately	52,455 66,295	1,811.71 + 8.00%	52,455
	66,295 338,639	2,918.91 + 9.30%	66,295
	338,639 406,364	28,246.90 + 10.30%	338,639
	406,364 677,275	35,222.58 + 11.30%	406,364
	677,275 AND OVER	65,835.52 + 12.30%	677,275
Schedule Y – Use if your filing status is Married/RDP Filing Jointly or Qualifying Surviving Spouse/RDP	\$ 0 \$ 20,198	\$ 0.00 + 1.00%	\$ 0
	20,198 47,884	201.98 + 2.00%	20,198
	47,884 75,576	755.70 + 4.00%	47,884
	75,576 104,910	1,863.38 + 6.00%	75,576
	104,910 132,590	3,623.42 + 8.00%	104,910
	132,590 677,278	5,837.82 + 9.30%	132,590
	677,278 812,723	56,493.80 + 10.30%	677,278
	812,728 1,354,550	70,445.15 + 11.30%	812,728
	1,354,550 AND OVER	131,671.04 + 12.30%	1,354,550
Schedule Z – Use if your filing status is Head of Household	\$ 0 \$ 20,212	\$ 0.00 + 1.00%	\$ 0
	20,212 47,887	202.12 + 2.00%	20,212
	47,887 61,730	755.62 + 4.00%	47,887
	61,730 76,397	1,309.34 + 6.00%	61,730
	76,397 90,240	2,189.36 + 8.00%	76,397
	90,240 460,547	3,296.80 + 9.30%	90,240
	460,547 552,658	37,735.35 + 10.30%	460,547
	552,658 921,095	47,222.78 + 11.30%	552,658
	921,095 AND OVER	88,856.16 + 12.30%	921,095

## How to Figure Tax Using the 2022 California Tax Rate Schedules

Example: Chris and Pat Smith are filing a joint tax return using Form 540NR. Their taxable income on Form 540NR, line 19 is \$125,000.

**Step 1:** Using Schedule Y, they find the taxable income range that includes their taxable income of \$125,000.

		Example	Your Income
Step 2:	They subtract the amount at the beginning of their range from	\$ 125,000	\$
	their taxable income.	<del>-</del> 104,910	<u>-</u>
		\$ 20,090	\$
Step 3:	They multiply the result from Step 2 by the percentage for	\$ 20,090	\$
	their range.	x .08	X
		\$ 1,607.20	\$
Step 4:	They round the amount from Step 3 to two decimals (if	\$3,623.42	\$
	necessary) and add it to the tax amount for their income	+ 1,607.20	+
	range. After rounding the result, they will enter \$5,231 on	\$5,230.62	\$
	Form 540NR line 31		

## **2022 California Tax Table**

## To Find Your Tax:

- Read down the column labeled "If Your Taxable Income Is ..." to find the range that includes your taxable income from Form 540, line 19.
- Read across the columns labeled "The Tax For Filing Status" until you find the tax that applies for your taxable income and filing status.

Filing stat	us: 1 or 3	(Single; Ma	arried/RDP F	iling Se	parately)	2 or 5 (Ma	rried/RDP I	iling Jointly	; Qualify	ing Surviv	ring Spouse	(RDP) 4 (	Head of Hou	isehold)
If Your 1 Income			ne Tax For ing Status		If Your T Income			ne Tax For ing Status		If Your T	I		ne Tax For ing Status	
At Least	But Not Over	1 Or 3 Is	2 Or 5 Is	4 Is	At Least	But Not Over	1 Or 3 Is	2 Or 5 Is	4 Is	At Least	But Not Over	1 Or 3 Is	2 Or 5 Is	4 Is
\$1		\$0	\$0	\$0	6,451		65	65	65	12,951	13,050	159	130	130
51 151		1 2	1 2	1 2	6,551 6,651	,	66 67	66 67	66 67	13,051 13,151	13,150 13,250	161 163	131 132	131 132
251	350	3	3	3	6,751	6,850	68	68	68	13,251	13,350	165	133	133
351 451		<u>4</u> 5	<u>4</u> 5	4 5	6,851 6,951		69 70	69 70	69 70	13,351 13,451	13,450 13,550	167 169	134 135	134 135
551	650	6	6	6	7,051		71	71	71	13,551		171	136	136
651		7	7	7	7,151		72	72	72	13,651	13,750	173	137	137
751 851		8 9	8 9	8 9	7,251 7,351		73 74	73 74	73 74	13,751 13,851	13,850 13,950	175 177	138 139	138 139
951	1,050	10	10	10	7,451	7,550	75	75	75	13,951	14,050	179	140	140
1,051 1,151		11 12	11 12	11 12	7,551 7,651		76 77	76 77	76 77	14,051 14,151	14,150 14,250	181 183	141 142	141 142
1,251	1,350	13	13	13	7,751	7,850	78	78	78	14,251	14,350		143	143
1,351		14	14	14	7,851		79	79	79	14,351	14,450	187	144	144
1,451 1,551		15 16	15 16	15 16	7,951 8,051		80 81	80 81	80 81	14,451 14,551	14,550 14,650	189 191	145 146	145 146
1,651	1,750	17	17	17	8,151	8,250	82	82	82	14,651	14,750	193	147	147
1,751 1,851		18 19	18 19	18 19	8,251 8,351		83 84	83 84	83 84	14,751 14,851	14,850 14,950	195 197	148 149	148 149
1,951		20	20	20	8,451		85	85	85	14,951	15,050	199	150	150
2,051		21	21	21	8,551		86	86	86	15,051	15,150	201	151	151
2,151 2,251		22 23	22 23	22 23	8,651 8,751		87	87 88	87 88	15,151 15,251	15,250 15,350	203 205	152 153	152 153
2,351	2,450	24	24	24	8,851		89	89	89	15,351	15,450	207	154	154
2,451		25	25	25	8,951		90	90	90	15,451	15,550	209	155	155
2,551 2,651		26 27	26 27	26 27	9,051 9,151		91 92	91 92	91 92	15,551 15,651	15,650 15,750	211 213	156 157	156 157
2,751	2,850	28	28	28	9,251	9,350	93	93	93	15,751	15,850	215	158	158
2,851 2,951		29 30	29 30	29 30	9,351 9,451		94	94 95	94 95	15,851 15,951	15,950 16,050	217 219	159 160	159 160
3,051		31	31	31	9,551		96	96	96	16,051	16,150	221	161	161
3,151		32	32	32	9,651		97	97	97	16,151	16,250	223	162	162
3,251 3,351		33 34	33	33 34	9,751 9,851		98 99	98 99	98 99	16,251 16,351	16,350 16,450	225 227	163 164	163 164
3,451	3,550	35	35	35	9,951	10,050	100	100	100	16,451	16,550	229	165	165
3,551 3,651		36 37	36 37	36 37	10,051 10,151		101 103	101 102	101 102	16,551 16,651	16,650 16,750	231 233	166 167	166 167
3,751		38	38	38	10,151		105	102	102	16,751	16,750	235	168	168
3,851	3,950	39	39	39	10,351	10,450	107	104	104	16,851	16,950	237	169	169
3,951 4,051		40 41	40 41	40 41	10,451 10,551		109 111	105 106	105 106	16,951 17,051	17,050 17,150	239 241	170 171	170 171
4,151	4,250	42	42	42	10,651	10,750	113	107	107	17,151	17,250	243	172	172
4,251	4,350	43	43	43 44	10,751	10,850	115	108	108	17,251	17,350 17,450	245	173	173
4,351 4,451		44 45	44 45	45	10,851 10,951		117 119	109 110	109 110	17,351 17,451	17,450	247 249	174 175	174 175
4,551	4,650	46	46	46	11,051	11,150	121	111	111	17,551	17,650	251	176	176
4,651 4,751	4,750 4,850	47 48	47 48	47 48	11,151 11,251		123 125	112 113	112 113	17,651 17,751	17,750 17,850	253 255	177 178	177 178
4,851		49	49	49	11,351		127	114	114	17,851	17,050	257	179	179
4,951	5,050	50	50	50	11,451	11,550	129	115	115	17,951	18,050	259	180	180
5,051 5,151		51 52	51 52	51 52	11,551 11,651		131 133	116 117	116 117	18,051 18,151	18,150 18,250	261 263	181 182	181 182
5,251	5,350	53	53	53	11,751	11,850	135	118	118	18,251	18,350	265	183	183
5,351	5,450	54	54	54 55	11,851	11,950	137	119	119	18,351	18,450	267	184	184
5,451 5,551		55 56	55 56	55 56	11,951 12,051		139 141	120 121	120 121	18,451 18,551	18,550 18,650	269 271	185 186	185 186
5,651	5,750	57	57	57	12,151	12,250	143	122	122	18,651	18,750	273	187	187
5,751 5,851		58 59	58 59	58 59	12,251 12,351		145 147	123 124	123 124	18,751 18,851	18,850 18,950	275 277	188 189	188 189
5,951		60	60	60	12,351		147	125	125	18,951	19,050	279	190	190
6,051	6,150	61	61	61	12,551	12,650	151	126	126	19,051	19,150	281	191	191
6,151 6,251		62 63	62 63	62 63	12,651 12,751		153 155	127 128	127 128	19,151 19,251	19,250 19,350	283 285	192 193	192 193
6,351		64	64	64	12,851		157	129	129	19,351	19,450	287	194	194
<del></del>												Contin	nued on nex	vt nage

Filing state	Filing status: 1 or 3 (Single; Married/RDP Filing Separately) 2 or 5							iling Jointly	y; Qualify	ing Surviv	ing Spouse	ouse/RDP) 4 (Head of Household)		
If Your T			ne Tax For ing Status		If Your T Income			ne Tax For ing Status		If Your Ta Income			ne Tax For ing Status	
At Least	But Not Over	1 Or 3 Is	2 Or 5 Is	4 Is	At Least	But Not Over	1 Or 3 Is	2 Or 5 Is	4 Is	At Least	But Not Over	1 Or 3 Is	2 Or 5 Is	4 Is
19,451	19,550 19,650	289 291	195 196	195 196	26,451	,	480 484	328 330	328 330	33,451 33,551	33,550 33,650	760 764	468 470	468 470
19,551 19,651	19,750	293	196	196	26,551 26,651		488	332	332	33,651	33,750	764	470	470
19,751	19,850	295	198	198	26,751	,	492	334	334	33,751	33,850	772	474	474
19,851 19,951	19,950 20,050	297 299	199 200	199 200	26,851 26,951		496 500	336 338	336 338	33,851 33,951	33,950 34,050	776 780	476 478	<u>476</u> 478
20,051	20,150	301	201	201	27,051	27,150	504	340	340	34,051	34,150	784	480	480
20,151	20,250	303	202	202	27,151		508	342	342	34,151	34,250	788	482	482
20,251 20,351	20,350 20,450	305 307	204 206	204 206	27,251 27,351		512 516	344 346	344 346	34,251 34,351	34,350 34,450	792 796	484 486	484 486
20,451	20,550	309	208	208	27,451	27,550	520	348	348	34,451	34,550	800	488	488
20,551 20,651	20,650 20,750	311 313	210 212	210 212	27,551 27,651	,	524 528	350 352	350 352	34,551 34,651	34,650 34,750	804 808	490 492	490 492
20,751	20,750	315	214	214	27,751		532	354	354	34,751	34,850	812	494	494
20,851	20,950	317	216	216	27,851		536	356	356	34,851	34,950	816	496	496
20,951 21,051	21,050 21,150	319 321	218 220	218 220	27,951 28,051	,	540 544	358 360	358 360	34,951 35,051	35,050 35,150	820 824	498 500	498 500
21,151	21,250	323	222	222	28,151	28,250	548	362	362	35,151	35,250	828	502	502
21,251	21,350	325	224	224	28,251		552	364	364	35,251	35,350	832	504	504
21,351 21,451	21,450 21,550	327 329	226 228	226 228	28,351 28,451		556 560	366 368	366 368	35,351 35,451	35,450 35,550	836 840	506 508	506 508
21,551	21,650	331	230	230	28,551	28,650	564	370	370	35,551	35,650	844	510	510
21,651 21,751	21,750 21,850	333 335	232 234	232 234	28,651 28,751	,	568 572	372 374	372 374	35,651 35,751	35,750 35,850	848 852	512 514	512 514
21,751	21,950	337	236	236	28,851		576	376	376	35,851	35,950	856	514	514
21,951	22,050	339	238	238	28,951		580	378	378	35,951	36,050	860	518	518
22,051 22,151	22,150 22,250	341 343	240 242	240 242	29,051 29,151		584 588	380 382	380	36,051 36,151	36,150 36,250	864 868	520 522	520 522
22,251	22,350	345	244	244	29,251		592	384	384	36,251	36,350	872	524	524
22,351	22,450	347	246	246	29,351	29,450	596	386	386	36,351	36,450	876	526	526
22,451 22,551	22,550 22,650	349 351	248 250	248 250	29,451 29,551		600 604	388 390	388 390	36,451 36,551	36,550 36,650	880 884	528 530	528 530
22,651	22,750	353	252	252	29,651	29,750	608	392	392	36,651	36,750	888	532	532
22,751	22,850	355	254	254	29,751		612	394	394	36,751	36,850	892	534	534
22,851 22,951	22,950 23,050	357 359	256 258	256 258	29,851 29,951		616	396 398	396 398	36,851 36,951	36,950 37,050	896 900	536 538	<u>536</u> 538
23,051	23,150	361	260	260	30,051	30,150	624	400	400	37,051	37,150	904	540	540
23,151 23,251	23,250 23,350	363 365	262 264	262 264	30,151 30,251		628 632	402 404	402 404	37,151 37,251	37,250 37,350	908 912	542 544	542 544
23,351	23,450	367	266	266	30,351		636	406	406	37,351	37,450	916	546	546
23,451	23,550	369	268	268	30,451		640	408	408	37,451	37,550	920	548	548
23,551 23,651	23,650 23,750	371 373	270 272	270 272	30,551 30,651		644 648	410 412	410 412	37,551 37,651	37,650 37,750	924 928	550 552	550 552
23,751	23,850	375	274	274	30,751	30,850	652	414	414	37,751	37,850	932	554	554
23,851 23,951	23,950 24,050	377 380	276 278	276 278	30,851 30,951		656 660	416 418	416 418	37,851 37,951	37,950 38,050	938 944	556 558	<u>556</u> 558
24,051	24,150	384	280	280	31,051		664	420	420	38,051	38,150	950	560	560
24,151	24,250	388	282	282	31,151		668	422	422	38,151	38,250	956	562	562
24,251 24,351	24,350 24,450	392 396	284 286	284 286	31,251 31,351		672 676	424 426	424 426	38,251 38,351	38,350 38,450	962 968	564 566	564 566
24,451	24,550	400	288	288	31,451	31,550	680	428	428	38,451	38,550	974	568	568
24,551 24,651	24,650 24,750	404 408	290 292	290 292	31,551 31,651		684 688	430 432	430 432	38,551 38,651	38,650 38,750	980 986	570 572	570 572
24,051	24,750	412	292	294	31,751		692	434	434	38,751	38,850	992	572 574	572 574
24,851	24,950	416	296	296	31,851	31,950	696	436	436	38,851	38,950	998	576	576
24,951 25,051	25,050 25,150	420 424	298 300	298 300	31,951 32,051		700 704	438 440	438 440	38,951 39,051	39,050 39,150	1,004 1,010	578 580	578 580
25,151	25,250	428	302	302	32,151	32,250	708	442	442	39,151	39,250	1,016	582	582
25,251 25,351	25,350 25,450	432 436	304 306	304 306	32,251 32,351		712 716	444 446	444 446	39,251 39,351	39,350 39,450	1,022 1,028	584 586	584 586
25,451	25,450	440	308	308	32,351		710	448	448	39,451	39,550	1,028	588	588
25,551	25,650	444	310	310	32,551	32,650	724	450	450	39,551	39,650	1,040	590	590
25,651 25,751	25,750 25,850	448 452	312 314	312 314	32,651 32,751		728 732	452 454	452 454	39,651 39,751	39,750 39,850	1,046 1,052	592 594	592 594
25,851	25,950	456	316	316	32,851	32,950	736	456	456	39,851	39,950	1,058	596	596
25,951	26,050	460 464	318	318	32,951		740 744	458 460	458 460	39,951	40,050	1,064	598 600	598
26,051 26,151	26,150 26,250	464 468	320 322	320 322	33,051 33,151		744 748	460 462	460 462	40,051 40,151	40,150 40,250	1,070 1,076	600 602	600 602
26,251	26,350	472	324	324	33,251	33,350	752	464	464	40,251	40,350	1,082	604	604
26,351	26,450	476	326	326	33,351	33,450	756	466	466	40,351	40,450	1,088	606	606
												Contir	nued on ne	xt page.

Filing status: 1 or 3 (Single; Married/RDP Filing Separately) 2 or 5 (						2 or 5 (Ma	i (Married/RDP Filing Jointly; Qualifying Surviving Spouse,				/RDP) 4 (Head of Household)			
If Your T			ne Tax For ing Status		If Your T Income			e Tax For ing Status		If Your T Income			ne Tax For ing Status	
At Least	But Not Over	1 Or 3 Is	2 Or 5 Is	4 Is	At Least	But Not Over	1 Or 3 Is	2 Or 5 Is	4 Is	At Least	But Not Over	1 Or 3 Is	2 Or 5 Is	4 Is
40,451	40,550	1,094	608 610	608 610	47,451	,	1,514 1,520	748 750	748 750	54,451	54,550 54,650	1,975 1,983	1,020 1,024	1,020 1,024
40,551 40,651	40,650 40,750	1,100 1,106	612	612	47,551 47,651		1,520	750 752	750 752	54,551 54,651	54,750	1,903	1,024	1,024
40,751	40,850	1,112	614	614	47,751	47,850	1,532	754	754	54,751	54,850	1,999	1,032	1,032
40,851 40,951	40,950 41,050	1,118 1,124	616 618	616 618	47,851 47,951	47,950 48.050	1,538 1,544	756 760	756 760	54,851 54,951	54,950 55,050	2,007 2,015	1,036 1,040	1,036 1,040
41,051	41,150	1,130	620	620	48,051	48,150	1,550	764	764	55,051	55,150	2,023	1,044	1,044
41,151	41,250	1,136	622 624	622 624	48,151 48,251	48,250 48,350	1,556 1,562	768 772	768 772	55,151 55,251	55,250 55,350	2,031 2,039	1,048 1,052	1,048 1,052
41,251 41,351	41,350 41,450	1,142 1,148	626	626	48,351		1,562	776	776	55,251 55,351		2,039	1,052	1,052
41,451	41,550	1,154	628	628	48,451	48,550	1,574	780	780	55,451	55,550	2,055	1,060	1,060
41,551 41,651	41,650 41,750	1,160 1,166	630 632	630 632	48,551 48,651	48,650 48,750	1,580 1,586	784 788	784 788	55,551 55,651	55,650 55,750	2,063 2,071	1,064 1,068	1,064 1,068
41,751	41,850	1,172	634	634	48,751	48,850	1,592	792	792	55,751	55,850	2,079	1,072	1,072
41,851	41,950	1,178	636	636	48,851	48,950	1,598	796	796	55,851	55,950	2,087	1,076	1,076
41,951 42,051	42,050 42,150	1,184 1,190	638 640	638 640	48,951 49,051	,	1,604 1,610	800 804	800 804	55,951 56,051	56,050 56,150	2,095 2,103	1,080 1,084	1,080 1,084
42,151	42,250	1,196	642	642	49,151	49,250	1,616	808	808	56,151	56,250	2,111	1,088	1,088
42,251 42,351	42,350 42,450	1,202 1,208	644 646	644 646	49,251 49,351		1,622 1,628	812 816	812 816	56,251 56,351	56,350 56,450	2,119 2,127	1,092 1,096	1,092 1,096
42,451	42,550	1,214	648	648	49,451		1,634	820	820	56,451	56,550	2,135	1,100	1,100
42,551	42,650	1,220	650	650	49,551		1,640	824	824	56,551	56,650	2,143	1,104	1,104
42,651 42,751	42,750 42,850	1,226 1,232	652 654	652 654	49,651 49,751	49,750 49,850	1,646 1,652	828 832	828 832	56,651 56,751	56,750 56,850	2,151 2,159	1,108 1,112	1,108 1,112
42,851	42,950	1,238	656	656	49,851	49,950	1,658	836	836	56,851	56,950	2,167	1,116	1,116
42,951 43,051	43,050 43,150	1,244 1,250	658 660	658 660	49,951 50,051	50,050 50,150	1,664 1,670	840 844	840 844	56,951 57,051	57,050 57,150	2,175 2,183	1,120 1,124	1,120 1,124
43,151	43,250	1,256	662	662	50,051		1,676	848	848	57,151	57,250	2,103	1,124	1,124
43,251	43,350	1,262	664	664	50,251	50,350	1,682	852	852	57,251	57,350	2,199	1,132	1,132
43,351 43,451	43,450 43,550	1,268 1,274	666 668	666 668	50,351 50,451	50,450 50,550	1,688 1,694	856 860	856 860	57,351 57,451	57,450 57,550	2,207 2,215	1,136 1,140	1,136 1,140
43,551	43,650	1,280	670	670	50,551	50,650	1,700	864	864	57,551	57,650	2,223	1,144	1,144
43,651 43,751	43,750 43,850	1,286 1,292	672 674	672 674	50,651 50,751	50,750 50,850	1,706 1,712	868 872	868 872	57,651 57,751	57,750 57,850	2,231 2,239	1,148 1,152	1,148 1,152
43,851	43,950	1,298	676	676	50,851		1,718	876	876	57,851	57,950	2,247	1,156	1,156
43,951	44,050	1,304	678	678	50,951		1,724	880	880	57,951	58,050	2,255	1,160	1,160
44,051 44,151	44,150 44,250	1,310 1,316	680 682	680 682	51,051 51,151		1,730 1,736	884 888	884 888	58,051 58,151	58,150 58,250	2,263 2,271	1,164 1,168	1,164 1,168
44,251	44,350	1,322	684	684	51,251	51,350	1,742	892	892	58,251	58,350	2,279	1,172	1,172
44,351 44,451	44,450 44,550	1,328 1,334	686	686 688	51,351 51.451	51,450 51,550	1,748 1,754	896 900	896 900	58,351 58,451	58,450 58,550	2,287 2,295	1,176 1,180	1,176 1,180
44,551	44,650	1,340	690	690	51,551	51,650	1,760	904	904	58,551	58,650	2,303	1,184	1,184
44,651 44,751	44,750 44,850	1,346 1,352	692 694	692 694	51,651 51,751		1,766 1,772	908 912	908 912	58,651 58,751	58,750 58,850	2,311 2,319	1,188 1,192	1,188 1,192
44,851	44,950	1,358	696	696	51,851	51,950	1,778	916	916	58,851	58,950	2,327	1,196	1,196
44,951	45,050	1,364	698	698	51,951	52,050	1,784	920	920	58,951	59,050	2,335	1,200	1,200
45,051 45,151	45,150 45,250	1,370 1,376	700 702	700 702	52,051 52,151		1,790 1,796	924 928	924 928	59,051 59,151	59,150 59,250	2,343 2,351	1,204 1,208	1,204 1,208
45,251	45,350	1,382	704	704	52,251	52,350	1,802	932	932	59,251	59,350	2,359	1,212	1,212
45,351 45,451	45,450 45,550	1,388 1,394	706 708	706 708	52,351 52,451	52,450 52,550	1,808 1,815	936 940	936 940	59,351 59,451	59,450 59,550	2,367 2,375	1,216 1,220	1,216 1,220
45,551	45,650	1,400	710	710	52,551	52,650	1,823	944	944	59,551	59,650	2,383	1,224	1,224
45,651	45,750	1,406	712	712	52,651 52,751	52,750	1,831	948	948	59,651	59,750	2,391	1,228	1,228
45,751 45,851	45,850 45,950	1,412 1,418	714 716	714 716	52,751 52,851		1,839 1,847	952 956	952 956	59,751 59,851	59,850 59,950	2,399 2,407	1,232 1,236	1,232 1,236
45,951	46,050	1,424	718	718	52,951	53,050	1,855	960	960	59,951	60,050	2,415	1,240	1,240
46,051 46,151	46,150 46,250	1,430 1,436	720 722	720 722	53,051 53,151		1,863 1,871	964 968	964 968	60,051 60,151	60,150 60,250	2,423 2,431	1,244 1,248	1,244 1,248
46,251	46,350	1,442	724	724	53,251	53,350	1,879	972	972	60,251	60,350	2,439	1,252	1,252
46,351 46,451	46,450 46,550	1,448 1,454	726 728	726 728	53,351 53,451	53,450 53,550	1,887 1,895	976 980	976 980	60,351 60,451	60,450 60,550	2,447 2,455	1,256 1,260	1,256 1,260
46,551	46,650	1,460	730	730	53,551	53,650	1,903	984	984	60,551	60,650	2,463	1,264	1,264
46,651	46,750	1,466	732	732	53,651	53,750	1,911	988	988	60,651	60,750	2,471	1,268	1,268
46,751 46,851	46,850 46,950	1,472 1,478	734 736	734 736	53,751 53,851	53,850 53,950	1,919 1,927	992 996	992 996	60,751 60,851	60,850 60,950	2,479 2,487	1,272 1,276	1,272 1,276
46,951	47,050	1,484	738	738	53,951	54,050	1,935	1,000	1,000	60,951	61,050	2,495	1,280	1,280
47,051 47,151	47,150 47,250	1,490 1,496	740 742	740 742	54,051 54,151		1,943 1,951	1,004 1,008	1,004 1,008	61,051 61,151	61,150 61,250	2,503 2,511	1,284 1,288	1,284 1,288
47,251	47,350	1,502	744	744	54,251	54,350	1,959	1,012	1,012	61,251	61,350	2,519	1,292	1,292
47,351	47,450	1,508	746	746	54,351	54,450	1,967	1,016	1,016	61,351	61,450	2,527	1,296	1,296
												Contir	nued on ne	xt page.

Filing status: 1 or 3 (Single; Married/RDP Filing Separately) 2 or 5 (Married/RDP Filing Jointly; Qualifying Surviving Spouse/RDP) 4 (Head of Ho											usehold)			
If Your Ta		The Tax For Filing Status			If Your Taxable Income Is		The Tax For Filing Status			If Your Taxable Income Is		The Tax For Filing Status		
At Least	But Not Over	1 Or 3 Is	2 Or 5 Is	4 Is	At Least	But Not Over	1 Or 3 Is	2 Or 5 Is	4 Is	At Least	But Not Over	1 Or 3 Is	2 Or 5 Is	4 Is
61,451	61,550	2,535	1,300	1,300	68,451	68,550	3,124	1,580	1,716	75,451	75,550	3,775	1,860	2,136
61,551 61,651	61,650 61,750	2,543 2,551	1,304 1,308	1,304 1,308	68,551 68,651	68,650 68,750	3,133 3,143	1,584 1,588	1,722 1,728	75,551 75,651	75,650 75,750	3,784 3,794	1,865 1,871	2,142 2,148
61,751	61,850	2,559	1,312	1,314	68,751	68,850	3,152	1,592	1,734	75,751	75,850	3,803	1,877	2,154
61,851	61,950	2,567	1,316	1,320	68,851	68,950	3,161	1,596	1,740	75,851	75,950	3,812	1,883	2,160
61,951 62,051	62,050 62,150	2,575 2,583	1,320 1,324	1,326 1,332	68,951 69,051	69,050 69,150	3,170 3,180	1,600 1,604	1,746 1,752	75,951 76,051	76,050 76,150	3,821 3,831	1,889 1,895	2,166 2,172
62,151	62,250	2,591	1,328	1,338	69,151		3,189	1,608	1,758	76,151	76,250	3,840	1,901	2,178
62,251	62,350	2,599	1,332	1,344	69,251	69,350	3,198	1,612	1,764	76,251	76,350	3,849	1,907	2,184
62,351 62,451	62,450 62,550	2,607 2,615	1,336 1,340	1,350 1,356	69,351 69,451	69,450 69,550	3,208 3,217	1,616 1,620	1,770 1,776	76,351 76,451	76,450 76,550	3,859 3,868	1,913 1,919	2,190 2,198
62,551	62,650	2,623	1,344	1,362	69,551		3,226	1,624	1,7782	76,551	76,650	3,877	1,925	2,196
62,651	62,750	2,631	1,348	1,368	69,651	69,750	3,236	1,628	1,788	76,651	76,750	3,887	1,931	2,214
62,751	62,850	2,639	1,352	1,374	69,751	69,850	3,245	1,632	1,794	76,751	76,850	3,896	1,937	2,222
62,851 62,951	62,950 63,050	2,647 2,655	1,356 1,360	1,380 1,386	69,851 69,951	69,950 70,050	3,254 3,263	1,636 1,640	1,800	76,851 76,951	76,950 77,050	3,905 3,914	1,943 1,949	2,230 2,238
63,051	63,150	2,663	1,364	1,392	70,051	70,150	3,273	1,644	1,812	77,051	77,150	3,924	1,955	2,246
63,151	63,250	2,671	1,368	1,398	70,151	70,250	3,282	1,648	1,818	77,151	77,250	3,933	1,961	2,254
63,251	63,350	2,679	1,372	1,404	70,251	70,350	3,291	1,652	1,824	77,251	77,350		1,967	2,262
63,351 63,451	63,450 63,550	2,687 2,695	1,376 1,380	1,410 1,416	70,351 70,451	70,450 70,550	3,301 3,310	1,656 1,660	1,830 1,836	77,351 77,451	77,450 77,550	3,952 3,961	1,973 1,979	2,270 2,278
63,551	63,650	2,703	1,384	1,422	70,551		3,319	1,664	1,842	77,551	77,650	3,970	1,985	2,286
63,651	63,750	2,711	1,388	1,428	70,651	,	3,329	1,668	1,848	77,651	77,750	3,980	1,991	2,294
63,751 63,851	63,850 63,950	2,719 2,727	1,392 1,396	1,434 1,440	70,751 70,851	70,850 70,950	3,338 3,347	1,672 1,676	1,854 1,860	77,751 77,851	77,850 77,950	3,989 3,998	1,997 2,003	2,302 2,310
63,951	64,050	2,735	1,400	1,446	70,851	71,050	3,356	1,680	1,866	77,951	78,050	4,007	2,003	2,318
64,051	64,150	2,743	1,404	1,452	71,051	71,150	3,366	1,684	1,872	78,051	78,150	4,017	2,015	2,326
64,151	64,250	2,751	1,408	1,458	71,151	71,250	3,375	1,688	1,878	78,151	78,250	4,026	2,021	2,334
64,251 64,351	64,350 64,450	2,759 2,767	1,412 1,416	1,464 1,470	71,251 71,351	71,350 71,450	3,384 3,394	1,692 1,696	1,884 1,890	78,251 78,351	78,350 78,450	4,035 4,045	2,027 2,033	2,342 2,350
64,451	64,550	2,775	1,420	1,476	71,451		3,403	1,700	1,896	78,451	78,550	4,054	2,039	2,358
64,551	64,650	2,783	1,424	1,482	71,551		3,412	1,704	1,902	78,551	78,650	4,063	2,045	2,366
64,651	64,750	2,791 2,799	1,428 1,432	1,488	71,651	71,750 71,850	3,422	1,708 1,712	1,908 1,914	78,651	78,750 78,850	4,073 4,082	2,051 2,057	2,374 2,382
64,751 64,851	64,850 64,950	2,799	1,432	1,494 1,500	71,751 71,851		3,431 3,440	1,716	1,920	78,751 78,851	78,950	4,082	2,067	2,392
64,951	65,050	2,815	1,440	1,506	71,951	72,050	3,449	1,720	1,926	78,951	79,050	4,100	2,069	2,398
65,051	65,150	2,823	1,444	1,512	72,051	72,150	3,459	1,724	1,932	79,051	79,150	4,110	2,075	2,406
65,151 65,251	65,250 65,350	2,831 2,839	1,448 1,452	1,518 1,524	72,151 72,251	72,250 72,350	3,468 3,477	1,728 1,732	1,938 1,944	79,151 79,251	79,250 79,350	4,119 4,128	2,081 2,087	2,414 2,422
65,351	65,450	2,847	1,456	1,530	72,351	72,450	3,487	1,736	1,950	79,351	79,450	4,138	2,093	2,430
65,451	65,550	2,855	1,460	1,536	72,451	72,550	3,496	1,740	1,956	79,451	79,550	4,147	2,099	2,438
65,551 65,651	65,650 65,750	2,863 2,871	1,464 1,468	1,542 1,548	72,551 72,651	72,650 72,750	3,505 3,515	1,744 1,748	1,962 1,968	79,551 79,651	79,650 79,750	4,156 4,166	2,105 2,111	2,446 2,454
65,751	65,850	2,879	1,400	1,554	72,751		3,524	1,752	1,974	79,751	79,850	4,175	2,117	2,462
65,851	65,950	2,887	1,476	1,560	72,851	72,950	3,533	1,756	1,980	79,851	79,950	4,184	2,123	2,470
65,951	66,050	2,895	1,480	1,566	72,951	73,050	3,542	1,760	1,986	79,951	80,050	4,193	2,129	2,478
66,051 66,151	66,150 66,250	2,903 2,911	1,484 1,488	1,572 1,578	73,051 73,151		3,552 3,561	1,764 1,768	1,992 1,998	80,051 80,151	80,150 80,250	4,203 4,212	2,135 2,141	2,486 2,494
66,251	66,350	2,919	1,492	1,584	73,251	73,350	3,570	1,772	2,004	80,251	80,350	4,221	2,147	2,502
66,351	66,450	2,929	1,496	1,590	73,351	73,450	3,580	1,776	2,010	80,351	80,450	4,231	2,153	2,510
66,451 66,551	66,550 66,650	2,938 2,947	1,500 1,504	1,596 1,602	73,451 73,551	73,550 73,650	3,589 3,598	1,780 1,784	2,016 2,022	80,451 80,551	80,550 80,650	4,240 4,249	2,159 2,165	2,518 2,526
66,651	66,750	2,957	1,508	1,608	73,651	73,750	3,608	1,788	2,028	80,651	80,750	4,259	2,171	2,534
66,751	66,850	2,966	1,512	1,614	73,751	73,850	3,617	1,792	2,034	80,751	80,850	4,268	2,177	2,542
66,851 66,951	66,950 67,050	2,975 2,984	1,516 1,520	1,620 1,626	73,851 73,951	73,950 74,050	3,626 3,635	1,796 1,800	2,040 2,046	80,851 80,951	80,950 81,050	4,277 4,286	2,183 2,189	2,550 2,558
67,051	67,150	2,994	1,524	1,632	74,051	74,150	3,645	1,804	2,052	81,051	81,150	4,296	2,195	2,566
67,151	67,250	3,003	1,528	1,638	74,151	74,250	3,654	1,808	2,058	81,151	81,250	4,305	2,201	2,574
67,251 67,351	67,350 67,450	3,012 3,022	1,532 1,536	1,644 1,650	74,251 74,351	74,350 74,450	3,663 3,673	1,812 1,816	2,064 2,070	81,251 81,351	81,350 81,450	4,314 4,324	2,207 2,213	2,582 2,590
67,451	67,550	3,022	1,540	1,656	74,351	74,450	3,682	1,820	2,076	81,451	81,550	4,324	2,213	2,590
67,551	67,650	3,040	1,544	1,662	74,551	74,650	3,691	1,824	2,082	81,551	81,650	4,342	2,225	2,606
67,651	67,750	3,050	1,548	1,668	74,651	74,750	3,701	1,828	2,088	81,651	81,750	4,352	2,231	2,614
67,751 67,851	67,850 67,950	3,059 3,068	1,552 1,556	1,674 1,680	74,751 74,851	74,850 74,950	3,710 3,719	1,832 1,836	2,094 2,100	81,751 81,851	81,850 81,950	4,361 4,370	2,237 2,243	2,622 2,630
67,951	68,050	3,077	1,560	1,686	74,951	75,050	3,728	1,840	2,106	81,951	82,050	4,379	2,249	2,638
68,051	68,150	3,087	1,564	1,692	75,051	75,150	3,738	1,844	2,112	82,051	82,150	4,389	2,255	2,646
68,151 68,251	68,250 68,350	3,096 3,105	1,568 1,572	1,698 1,704	75,151 75,251	75,250 75,350	3,747 3,756	1,848 1,852	2,118 2,124	82,151 82,251	82,250 82,350	4,398 4,407	2,261 2,267	2,654 2,662
68,351	68,450	3,105	1,572	1,710	75,251 75,351		3,766	1,856	2,124	82,351	82,450	4,407	2,207	2,662
	,		· · ·	, =	, , , , , , ,	,	,		,	,	,		ued on ne	

Filing status: 1 or 3 (Single; Married/RDP Filing Separately) 2 or 5 (Married/RDP Filing Jointly; Qualifying Surviving Spouse/RDP) 4 (Head of Househol											usehold)			
If Your T		The Tax For Filing Status			If Your Taxable Income Is		The Tax For Filing Status			If Your Taxable Income Is		The Tax For Filing Status		
At Least	But Not Over	1 Or 3 Is	2 Or 5 Is	4 Is	At Least	But Not Over	1 Or 3 Is	2 Or 5 Is	4 Is	At Least	But Not Over	1 Or 3 Is	2 Or 5 Is	4 Is
82,451	82,550 82,650	4,426 4,435	2,279 2,285	2,678	88,951 89,051	89,050 89,150	5,030 5,040	2,669 2,675	3,198 3,206	95,451 95,551	95,550 95,650	5,635 5,644	3,059 3,065	3,786 3,795
82,551 82,651	82,750	4,445	2,205	2,686 2,694	89,151	89,250	5,040	2,673	3,214	95,651	95,750	5,654	3,003	3,805
82,751	82,850	4,454	2,297	2,702	89,251	89,350	5,058	2,687	3,222	95,751	95,850	5,663	3,077	3,814
82,851 82,951	82,950	4,463	2,303 2,309	2,710 2,718	89,351	89,450 89,550	5,068 5,077	2,693 2,699	3,230 3,238	95,851 95,951	95,950 96,050	5,672 5,681	3,083 3,089	3,823 3,832
83,051	83,050 83,150	4,472 4,482	2,309	2,716	89,451 89,551		5,077	2,705	3,246	96,051	96,150	5,691	3,009	3,842
83,151	83,250	4,491	2,321	2,734	89,651	89,750	5,096	2,711	3,254	96,151	96,250	5,700	3,101	3,851
83,251 83,351	83,350 83,450	4,500 4,510	2,327 2,333	2,742 2,750	89,751 89,851	89,850 89,950	5,105 5,114	2,717 2,723	3,262 3,270	96,251 96,351	96,350 96,450	5,709 5,719	3,107 3,113	3,860 3,870
83,451	83,550	4,510	2,339	2,758	89,951	90,050	5,123	2,729	3,278	96,451	96,550	5,728	3,119	3,879
83,551	83,650	4,528	2,345	2,766	90,051		5,133	2,735	3,286	96,551	96,650	5,737	3,125	3,888
83,651 83,751	83,750 83,850	4,538 4,547	2,351 2,357	2,774 2,782	90,151 90,251		5,142 5,151	2,741 2,747	3,294 3,302	96,651 96,751	96,750 96,850	5,747 5,756	3,131 3,137	3,898 3,907
83,851	83,950	4,556	2,363	2,790	90,251	90,450	5,161	2,747	3,312	96,851	96,950	5,765	3,143	3,916
83,951	84,050	4,565	2,369	2,798	90,451	90,550	5,170	2,759	3,321	96,951	97,050	5,774	3,149	3,925
84,051 84,151	84,150 84,250	4,575 4,584	2,375 2,381	2,806 2,814	90,551 90,651		5,179 5,189	2,765 2,771	3,330 3,340	97,051 97,151	97,150 97,250	5,784 5,793	3,155 3,161	3,935 3,944
84,251	84,350	4,593	2,387	2,822	90,751	,	5,103	2,777	3,349	97,251	97,350	5,802	3,167	3,953
84,351	84,450	4,603	2,393	2,830	90,851	90,950	5,207	2,783	3,358	97,351	97,450	5,812	3,173	3,963
84,451 84,551	84,550 84,650	4,612 4,621	2,399 2,405	2,838 2,846	90,951 91,051	91,050 91,150	5,216 5,226	2,789 2,795	3,367	97,451 97,551	97,550 97,650	5,821 5,830	3,179 3,185	3,972 3,981
84,651	84,750	4,631	2,405	2,854	91,051	91,150	5,235	2,793	3,386	97,651	97,750	5,840	3,103	3,991
84,751	84,850	4,640	2,417	2,862	91,251	91,350	5,244	2,807	3,395	97,751	97,850	5,849	3,197	4,000
84,851 84,951	84,950 85.050	4,649 4,658	2,423 2,429	2,870 2,878	91,351 91,451		5,254 5,263	2,813 2,819	3,405 3,414	97,851 97,951	97,950 98,050	5,858 5,867	3,203 3,209	4,009 4,018
85,051	85,150	4,668	2,429	2,886	91,551		5,272	2,825	3,423	98,051	98,150	5,877	3,215	4,018
85,151	85,250	4,677	2,441	2,894	91,651	91,750	5,282	2,831	3,433	98,151	98,250	5,886	3,221	4,037
85,251 85,351	85,350 85,450	4,686 4,696	2,447 2,453	2,902 2,910	91,751 91,851	91,850 91,950	5,291 5,300	2,837 2,843	3,442 3,451	98,251 98,351	98,350 98,450	5,895 5,905	3,227 3,233	4,046 4,056
85,451	85,550	4,705	2,459	2,918	91,951	92,050	5,309	2,849	3,460	98,451	98,550	5,914	3,239	4,065
85,551	85,650	4,714	2,465	2,926	92,051		5,319	2,855	3,470	98,551	98,650	5,923	3,245	4,074
85,651 85,751	85,750 85,850	4,724 4,733	2,471 2,477	2,934 2,942	92,151 92,251	92,250 92,350	5,328 5,337	2,861 2,867	3,479 3,488	98,651 98,751	98,750 98,850	5,933 5,942	3,251 3,257	4,084 4,093
85,851	85,950	4,742	2,477	2,950	92,351	92,450	5,347	2,873	3,498	98,851	98,950	5,951	3,263	4,102
85,951	86,050	4,751	2,489	2,958	92,451		5,356	2,879	3,507	98,951	99,050	5,960	3,269	4,111
86,051 86,151	86,150 86,250	4,761 4,770	2,495 2,501	2,966 2,974	92,551 92,651		5,365 5,375	2,885 2,891	3,516 3,526	99,051 99,151	99,150 99,250	5,970 5,979	3,275 3,281	4,121 4,130
86,251	86,350	4,779	2,507	2,982	92,751		5,384	2,897	3,535	99,251	99,350	5,988	3,287	4,139
86,351	86,450	4,789	2,513	2,990	92,851	92,950	5,393	2,903	3,544	99,351	99,450	5,998	3,293	4,149
86,451 86,551	86,550 86,650	4,798 4,807	2,519 2,525	2,998 3,006	92,951 93,051	93,050 93,150	5,402 5,412	2,909 2,915	3,553 3,563	99,451 99,551	99,550 99,650	6,007 6,016	3,299 3,305	4,158 4,167
86,651	86,750	4,817	2,531	3,014	93,151		5,421	2,921	3,572	99,651	99,750	6,026	3,311	4,177
86,751	86,850	4,826	2,537	3,022	93,251		5,430	2,927	3,581	99,751	99,850	6,035	3,317	4,186
86,851 86,951	86,950 87,050	4,835 4,844	2,543 2,549	3,030	93,351 93,451	93,450 93,550	5,440 5,449	2,933 2,939	3,591 3,600	99,851 99,951	99,950 100,000	6,044 6,051	3,323 3,327	4,195 4,202
87,051	87,150	4,854	2,555	3,046	93,551	93,650	5,458	2,945	3,609	ĺ	,	0,00.	0,02.	.,
87,151	87,250		2,561	3,054	93,651		5,468	2,951	3,619	OVER\$	100,000 YC	OU MUST O	COMPUTE	YOUR
87,251 87,351	87,350 87,450	4,872 4,882	2,567 2,573	3,062 3,070	93,751 93,851		5,477 5,486	2,957 2,963	3,628 3,637	TAX USI	NG THE T	AX RATE S	CHEDULE	S.
87,451	87,550	4,891	2,579	3,078	93,951	94,050	5,495	2,969	3,646					
87,551	87,650		2,585	3,086	94,051		5,505	2,975	3,656					
87,651 87,751	87,750 87,850	4,910 4,919	2,591 2,597	3,094 3,102	94,151 94,251		5,514 5,523	2,981 2,987	3,665 3,674					
87,851	87,950	4,928	2,603	3,110	94,351	94,450	5,533	2,993	3,684					
87,951	88,050		2,609	3,118	94,451		5,542 5,551	2,999	3,693					
88,051 88,151	88,150 88,250	4,947 4,956	2,615 2,621	3,126 3,134	94,551 94,651		5,551 5,561	3,005 3,011	3,702 3,712					
88,251	88,350	4,965	2,627	3,142	94,751	94,850	5,570	3,017	3,721					
88,351	88,450	4,975	2,633	3,150	94,851		5,579	3,023	3,730					
88,451 88,551	88,550 88,650	4,984 4,993	2,639 2,645	3,158 3,166	94,951 95,051		5,588 5,598	3,029 3,035	3,739 3,749					
88,651	88,750	5,003	2,651	3,174	95,151	95,250	5,607	3,041	3,758					
88,751	88,850		2,657	3,182	95,251 95,251		5,616	3,047	3,767					
88,851	88,950	5,021	2,663	3,190	95,351	95,450	5,626	3,053	3,777					

## **How To Get California Tax Information**

## Where To Get Income Tax Forms and Publications

By Internet – You can download, view, and print California income tax forms and publications at ftb.ca.gov/forms or you may have these forms and publications mailed to you. Our most frequently used forms may be filed electronically, printed out for submission, and saved for record keeping.

**By phone** – To order California tax forms and publications:

- Refer to the list on the next page and find the code number for the form you want to order.
- Call 800.338.0505.
- Follow the recorded instructions.
- Enter the three-digit form code when you are instructed.

Allow two weeks to receive your order. If you live outside California, allow three weeks to receive your order.

**In person** – Many post offices and libraries provide free California tax booklets during the filing season.

Employees at libraries and post offices cannot provide tax information or assistance.

Bv mail - Write to:

TAX FORMS REQUEST UNIT MS D120 FRANCHISE TAX BOARD PO BOX 307 RANCHO CORDOVA CA 95741-0307

## Letters

If you write to us, be sure your letter includes your social security number, or individual taxpayer identification number, and your daytime and evening telephone numbers. Send your letter to:

FRANCHISE TAX BOARD PO BOX 942840 SACRAMENTO CA 94240-0040

We will respond to your letter within 10 weeks. In some cases, we may call you to respond to your inquiry, or ask for additional information. **Do not** attach correspondence to your tax return unless the correspondence relates to an item on the tax return.

## **Your Rights As A Taxpayer**

The FTB's goals include making certain that your rights are protected so that you have the highest confidence in the integrity, efficiency, and fairness of your state tax system. For more information, get FTB 4058. California Taxpayers' Bill of Rights Information for Taxpayers. See "Where To Get Income Tax Forms and Publications."

## Franchise Tax Board Privacy Notice on Collection

The privacy and security of your personal information is of the utmost importance to us. We want you to have the highest confidence in the integrity, efficiency, and fairness of our state tax system.

Your Rights and Responsibilities – You have a right to know what types of information we gather, how we use it, and to whom we may provide it. Information collected is subject to the California Information Practices Act, Civil Code section 1798-1798.78, except as provided in R&TC Section 19570.

If you meet certain requirements, you must file a valid tax return and related documents. You must provide your social security number or other identifying number on your tax return and related documents for identification. (R&TC Sections 18501, 18621, and 18624)

**Reasons for Information Requests** – We may request additional information to verify and collect the correct amount of tax. (R&TC Section 19504) You must provide all requested information, unless indicated as "optional."

**Consequences of Noncompliance** – We charge penalties and interest if you:

- Meet income requirements but do not file a valid tax return.
- Do not provide the information we request.
- · Provide false information.

We may also disallow your claimed exemptions, exclusions, credits, deductions, or adjustments. If you provide false information, you may be subject to civil penalties and criminal prosecution. Noncompliance can increase your tax liability or delay or reduce any tax refund.

**Disclosure of Information** – We will not disclose your personal information, unless authorized by law. We may disclose your tax information to:

- · The Internal Revenue Service.
- Other states' income tax officials.
- · California government agencies and officials.
- Third parties to determine or collect your tax liabilities.
- Your authorized representative(s).

If you owe taxes, we may disclose your balance due as part of our collection process to: employers, financial institutions, county recorders, process agents, or other asset holders.

Responsibility for the Records – The director of the Processing Services Bureau maintains Franchise Tax Board's records. You may review your records and bring any inaccuracies to our attention. You can obtain information about your records by:

### Phone

800.852.5711 (within the United States) 916.845.6500 (outside of the United States)

#### Mail

DISCLOSUFE OFFICER MS A181 FRANCHISE TAX BOARD PO BOX 1468 SACRAMENTO CA 95812-1468

To learn more about our Privacy Policy Statement, go to ftb.ca.gov/privacy.

## Automated Phone Service

## **Automated Phone Service**

Use our automated phone service to get recorded answers to many of your questions about California taxes and to order current year personal income tax forms and publications. You can also:

- Get current year tax refund information.
- Get balance due and payment information.

Have paper and pencil ready to take notes.

Telephone: 800.338.0505 from within the United States

916.845.6500 from outside

the United States

## **Answers To Tax Questions**

Call our automated phone service, follow the recorded instructions and enter the 3-digit code.

#### **Code Filing Assistance**

- Do I need to file a tax return?
- Which form should I use?
- 112 How do I file electronically and get a fast refund?
- 201 How can I get an extension to file?
- What is the nonrefundable renter's credit and how do I qualify?
- 204 I never received a federal Form W-2. What
- I have no withholding taken out. What do I do?
- 206 Do I have to attach a copy of my federal tax
- 209 I lived in California for part of the year. Do I have to file a tax return?
- I did not live in California. Do I have to file a 210 tax return?
- Who qualifies me to use the head of household filing status?
- 222 How much can I deduct for vehicle license fees?

#### **Penalties**

What is the estimated tax penalty rate? 403

## **Notices And Bills**

- How do I file a protest against a Notice of Proposed Assessment?
- How can I get information about my Form 1099-G?

## Tax For Children

Can my child take a personal exemption credit when I claim her or him as a dependent on my tax return?

#### Miscellaneous

- What address do I send my payment to?
- 619 How do I report a change of address?

## **Order Forms and Publications**

If your current address is on file, you can order California tax forms and publications. Call our automated phone service, follow the recorded instructions and enter the 3-digit code.

### **Code California Tax Forms and Publications**

- California Resident Income Tax Booklet: Form 540, California Resident Income Tax
- Form 540 2EZ Tax Booklet
- Schedule CA (540), California Adjustments - Residents, FTB 3885A, Depreciation and Amortization Adjustments, and Schedule D, California Capital Gain or Loss Adjustment

## Code California Tax Forms and Publications

- Form 540-ES, Estimated Tax for Individuals 908 Schedule X, California Explanation of Amended Return Changes
- 909 Schedule D-1, Sales of Business Property
- Schedule G-1, Tax on Lump-Sum Distributions
- Schedule P (540), Alternative Minimum Tax and Credit Limitations - Residents
- 913 Schedule S, Other State Tax Credit
- California Nonresident or Part-Year Resident Tax Booklet: Form 540NR, California Nonresident or Part-Year Resident Income Tax Return
- Schedule CA (540NR), California Adjustments - Nonresidents or Part-Year Residents
- Schedule P (540NR), Alternative Minimum Tax and Credit Limitations – Nonresidents or Part-Year Residents
- FTB 1131 EN-SP, Franchise Tax Board Privacy Notice on Collection - Aviso de Privacidad del Franchise Tax Board sobre la Recaudación
- 932 FTB 3506, Child and Dependent Care **Expenses Credit**
- 938 FTB 3514, California Earned Income Tax Credit
- 937 FTB 3516, Request for Copy of Personal Income or Fiduciary Tax Return
- FTB 3519. Payment for Automatic Extension for Individuals
- FTB 3525, Substitute for Form W-2, Wage and Tax Statement, or Form 1099-R, Distributions From Pensions, Annuities, Retirement or Profit-Sharing Plans, IRAs, Insurance Contracts, etc.
- FTB 3526, Investment Interest Expense Deduction
- 939 FTB 3532, Head of Household Filing Status Schedule
- 940 FTB 3540, Credit Carryover and Recapture
- Summary
  FTB 3567, Installment Agreement Request
  FTB 3800, Tax Computation for Certain Children with Unearned Income
- 929 FTB 3801, Passive Activity Loss Limitations
- 925 FTB 3805E, Installment Sale Income
- 928 FTB 3805P, Additional Taxes on Qualified Plans (Including IRAs) and Other Tax-Favored Accounts
- FTB 3805V, Net Operating Loss (NOL) Computation and NOL and Disaster Loss Limitations — Individuals, Estates, and Trusts
- FTB 4058, California Taxpayers' Bill of Rights – Information for Taxpayers
- 927 FTB 5805, Underpayment of Estimated Tax by Individuals and Fiduciaries
- 919 FTB Pub. 1001, Supplemental Guidelines to California Adjustments
- 920 FTB Pub. 1005, Pension and Annuity Guidelines
- FTB Pub. 1006, California Tax Forms and 945 Related Federal Forms
- FTB Pub. 1008. Federal Tax Adjustments and Your Notification Responsibilities to California
- FTB Pub. 1031, Guidelines for Determining Resident Status

## (Keep This Booklet For Future Use)

- **Code California Tax Forms and Publications**
- 942 FTB Pub. 1032, Tax Information for Military Personnel
- 934 FTB Pub. 1540, Tax Information for Head of Household Filing Status

## **Current Year Refund Information**

If you file by mail, wait at least 8 weeks after you file your tax return before you call to find out about your refund. You need your social security number, the numbers in your street address, box number, route number, or PMB number, and your ZIP code to use this service.

## **Balance Due and Payment** Information

Wait at least 45 days from the date you mailed your payment before you call to verify receipt. You need your social security number, the numbers in your street address, box number, route number, or PMB number, and your ZIP code to use this service.

## **General Phone Service**

Telephone assistance is available year-round from 8 a.m. until 5 p.m. Monday through Friday, except holidays. Hours are subject to change.

Telephone: 800.852.5711 from within

the United States

916.845.6500 from outside

the United States

800.829.1040 for federal tax questions, call the IRS

California Relay

Service: 711 or 800.735.2929 for persons

with hearing or speaking limitations

#### Asistencia En Español

Asistencia telefónica está disponible durante todo el año desde las 8 a.m. hasta las 5 p.m. de lunes a viernes, excepto días feriados. Las horas están sujetas a cambios.

Teléfono: 800.852.5711 dentro de los

Estados Unidos

916.845.6500 fuera de los

Estados Unidos

800.829.1040 para preguntas sobre impuestos federales llame

al IRS

Servicio de Retransmisión

de California: 711 o 800.735.2929 para personas

con limitaciones auditivas o del

habla

# THIS PAGE INTENTIONALLY LEFT BLANK

