FOR A LIGHTNING-FAST DELAWARE REFUND, SUBMIT YOUR RETURN ELECTRONICALLY.

Advantages of electronic submission:

- Refunds in as little as 5 days, if additional documentation is not required
- Direct deposit into checking or savings account, if to a U.S. bank account.
- Convenient, fast, easy and electronic receipt verification.

For more information regarding electronic and online filing options, visit revenue.delaware.gov.

NOTE: The average refund time for paper returns and returns requiring supporting documentation is 8 weeks.

Complete your federal tax return before preparing your state return!

This booklet contains your 2019 State of Delaware individual income tax forms and instructions. Please note the following:

- A new contribution checkoff has been added to the tax return. For details regarding this special fund and other organizations to which you may make a contribution, please see the last page of this booklet.
- If you itemize your deductions for Delaware purposes, you are now required to complete and attach the Delaware Schedule A.
- The Delaware Division of Revenue accepts online payments for personal income tax (estimated, final, extensions and balances due), gross receipts, withholding and licensing. Revenue accepts American Express, Discover, MasterCard and VISA for credit payments up to \$10,000. We also accept direct debit payments (without dollar limitation) from a checking or savings account. Funds cannot come from an account outside the United States.

Refund Inquiry: You can check the status of your refund by visiting revenue.delaware.gov. Select "Check the Status of Your Refund." You will need your SSN and the requested 'Net Refund' amount to complete your inquiry. You may also call (866) 276-2353 (toll free) for information on your refund status.

Reminder: You will receive a 1099G from the State if last year you a) itemized deductions on your federal return and b) received a Delaware refund, requested a carryover, contributed to one of the Special Funds OR had your refund intercepted.

		Index			
Topic Box	/Page	Topic Box/P	age	Topic Box	/Page
Additional Standard Deduction 39.	. 10	Filing Status	9	Persons 60 or Over or Disabled29	7
Address Change	. 12	Itemized Deductions	8	Steps for Preparing Your Return	2
Amended Returns	. 3	Line-by-Line Instructions	5	U.S. Obligations22	6
Armed Forces, Members of	. 3	Name, Address and SSN	9	What Documents to Attach	. 2
Deceased or Disabled Persons	2	Penalties and Interest	4	What Form to File	2
Erroneous Delaware Withholding	2	Pension Exclusion	6	When to File	. 3
Estimated Tax, Requirement of Filing	4	Personal Credits	10	Who is a Resident	2
Extension of Time to File	3	Persons 60 or Over Checklist	3	Who Must File	2

Form 200-02 NR NON-RESIDENT INDIVIDUAL INCOME TAX RETURN

GENERAL INSTRUCTIONS

Who Must File?

- 1. **Non-Residents** File a tax return if you have any gross income during the tax year from sources in Delaware.
- 2. Part-Year Residents must file a Delaware tax return if:
 - While a resident of Delaware, you had income from any sources, or
 - As a non-resident of Delaware, you had income from a Delaware source.

Part-Year Residents may elect to file either a resident or nonresident return. You may wish to prepare both a resident and nonresident return. File <u>only</u> the return which is more advantageous for you.

Part-year residents electing to file a resident return – This option may be advantageous if, during the period of non-residency, you had no income from sources in other states and/or your only income was from Delaware. Please refer to the instructions for Form 200-01 to review this option..

Part-year residents electing to file a non-resident return – This option may be advantageous if, during the period of non-residency, you had any income from other states or sources outside of Delaware.

NOTE: Volunteer Firefighter, Child Care and Earned Income Tax Credits cannot be taken on the non-resident return (Form 200-02).

NOTE: Individuals who have been residents of Delaware for the entire year <u>may not</u> use the non-resident Form 200-02 NR. You <u>must</u> file on Form 200-01.

- 3. Erroneous Delaware Withholding If you did not live or work in the State at any time during the taxable year, non-resident employees may file a non-resident return to receive a refund of erroneously withheld Delaware income taxes. You must attach to your Delaware return certification from your employer that:
 - a. You did not work in Delaware during any part of the taxable year;
 - b. Your employer erroneously withheld Delaware income taxes, and;
 - c. Your employer has not and will not file a Claim for Refund of such erroneous withholdings.

What Form to File

	200-	-01 R	200-02 NR	
Full-year residents	 ✓ 			
Part-year residents	1	or	✓	
Non-residents			✓	

Who is a Resident

A resident is an individual who either:

- Is domiciled in this State for any part of the taxable year; or
- Maintains a place of abode in this State and spends more than 183 days of the taxable year in this State.

A domicile is the place an individual intends to be his permanent home; a place to which he intends to return whenever he may be absent. An individual can have only one domicile. A domicile, once established, continues until the individual moves to a new location and exhibits a bona fide intention of making it his or her permanent home.

Full-Time Students with a legal residence in another state remain legal residents of that state unless they exhibit intentions to make Delaware their permanent residence.

NOTE: Foreign Travelers* – If you were out of the United States for at least 495 days in the last 18 consecutive months and (at the same time) you did not maintain a permanent place of abode in this State at which you, your spouse, your children or your parents were present for more than 45 days, you are not considered a resident of this State.

*The above NOTE does not apply to members of the Armed Forces, employees of the United States, its agencies, or instrumentalities.

Minors - Disabled - Deceased Taxpayers

If an individual is unable to file a return because he is a minor or is disabled, the return shall be filed by his authorized agent, guardian, fiduciary or the person charged with the care of the person or property of such individual. See the federal Form 1040 instructions for those authorized to sign. If an individual is deceased, his final return shall be filed by his executor, administrator or other person responsible for the property of the decedent. Please see Deceased on Page 9 for further instructions on deceased taxpayers.

Steps for Preparing Your Return Step 1

Have your federal income tax return and any other state return(s) (partyear residents) completed. They will be used in preparing your Delaware return.

Step 2

Fill in the top boxes on the front of the form (name, address, filing status). Refer to the instructions starting on Page 9 of this booklet for more details.

Step 3

After completing the top part of the front, turn the form over and begin filling out the back of the form; then complete the front. Use the Line-by-Line instructions provided, beginning on Page 5. **Step 4**

When you are finished, attach the appropriate documents to your Delaware return. See "What Documents to Attach" on Page 3. **Step 5**

Sign, date, enter your phone number, and send Form 200-02, along with all required attachments to the applicable address listed below. If the return is prepared by a paid preparer, the paid preparer must also sign the return.

If Enclosing Payment w/Balance Due (from Line 58):	State of Delaware, Division of Revenue P.O. Box 508, Wilmington, DE 19899-508	
If Refund Due on Line 59:	State of Delaware, Division of Revenue P.O. Box 8710 Wilmington, DE 19899-8710	
Zero due Returns or Balance due returns when no payment is being submitted	3	

NOTES:

- The return is not complete unless it is signed and dated.
- If filing a joint return, both spouses must sign the return.
- In order to aid in timely processing of your return, please include a telephone number where you can be reached during normal working hours.
- Each preparer is responsible for including in the return all relevant items about which he has information.
- Separate filers MUST submit their returns in separate envelopes. When doing this, please DO NOT include duplicate copies of a spouse's return.

What Documents to Attach

Attach the following documents to your Delaware return:

- DE Schedules I and III, if completed.
 W-2 Form(s) issued by your employer and
 - W-2 Form(s) issued by your employer and all 1099R Forms to receive credit for Delaware tax withheld.
 - 3. A copy of your Federal 1040 Page 1 and 2 and all 1040 schedules (1, 2, 3, etc.).

- 4. A copy of all federal schedules you are <u>required to file</u> with your federal return (for example, Schedule C, D, E, etc.).
- 5. Delaware Schedule A (PIT-NSA), if itemizing deductions.
- A signed copy of other state's income tax return(s), if you claim credit for taxes paid to another state. Do NOT use the amount from your W-2 form(s).
- 7. A copy of Form 1100S, Schedule A-1, if you take a credit for taxes paid by an S corporation.
- 8. A copy of Form DE2210, pages 1 and 2, if you completed Part 3 of the DE2210 or if the calculated estimated tax penalty is greater than zero.
- 9. A copy of Form 700, Delaware Income Tax Credit Schedule and Form 1801AC and/or Form 2001AC, if applicable. See Page 11 for a description of the Form 700 credits.
- 10. A copy of Delaware Schedule W Apportionment Worksheet, if applicable. You must include pages 1 and 2.
- 11. A copy of Form 5403, Real Estate Tax Return, if you declared and paid estimated taxes on the sale of real estate owned in Delaware.

NOTE: Failure to attach the above required documentation may delay the processing of your return.

When to File

Individual income tax returns are due on or before April 30, 2020, for all taxpayers filing on a calendar year basis. All others must file by the thirtieth day of the fourth month following the close of their taxable year.

Extension of Time to File a Return

CAUTION:

THERE IS NO EXTENSION OF TIME FOR PAYMENT OF TAX

An extension of time to file your tax return is granted when the Application for Automatic Extension (Form 200ES) is filed prior to the due date of your return. Interest accrues on any unpaid tax at a rate of $\frac{1}{2}$ % per month, or fraction of a month, from the return's original due date until paid.

If an extension is not filed and there is a balance due when the return is filed, a penalty will be charged for filing the return late. If you cannot determine whether the return will show a balance due, file Form 200 ES for an extension.

To extend your due date for submitting your completed income tax return (from April 30, 2020 to October 15, 2020), submit the following to the Division of Revenue no later than April 30, 2020:

- 1. The completed copy of Form 200ES, AND
- 1. Your payment of any balance of tax liability estimated to be due for the year 2019.

The application for an automatic extension, Form 200ES, may be filed on-line at our website at www.revenue.delaware.gov. If you owe tax with your extension for 2019 and file on-line, you may use a direct debit from your checking or savings account or pay by credit card. If you are paying by direct debit you may specify a later payment date, up to the due date. Payments by direct debit must not come from an account outside the U.S. and may be made in any amount without dollar limitation. Payments up to \$10,000 can be made by credit card. If you choose not to file online, a blank copy of Form 200ES is available from the Division of Revenue or from our website above.

Blanket requests for extensions will not be granted. You must submit a separate application for each return.

Amended Returns

If any changes made to your federal return affect your state income tax liability, you are required to report the change to the Delaware Division of Revenue within ninety (90) days after the final determination of such a change and indicate your agreement with the determination or the grounds of your disagreement. Use Form 200-02-X to change an income tax return you have already filed, and attach a copy of any federal adjustments.

Members of Armed Forces

While you are stationed in Delaware:

- Your military pay is subject to Delaware state income tax only if Delaware is your state of legal residence.
- Other income earned in Delaware, (that is, income other than military salary), is subject to income tax in Delaware AND inyour state of legal residence, if it is other than Delaware.

NOTE TO NON-RESIDENT U.S. MILITARY PERSONNEL STATIONED IN DELAWARE:

If you have other income from Delaware sources and file a Delaware Form 200-02NR, you can exclude on Line 16, Column 1 of the Delaware Non-Resident Income Tax Return the amount of your military compensation in accordance with the Service Members Civil Relief Act.

All non-resident military members <u>MUST</u> include all income (even military) in Column 1, Line 1 to Line 14, and subtract their military income in Column 1, Line 16. Column 2 is reserved for Delaware Source Income only. Please see the example below and on Page 6 for further instructions.

- You do NOT need to file a Delaware return if:
 - a. You are receiving only military active duty income, AND
 - b. You are a legal resident of another state.

Members of the Armed Forces							
Are you a	Dela	Delaware Filing Required					
Legal Resident of Delaware?	Military Active Duty Income	Other Income Earned in DE	Other Income Earned in Other States				
YES	YES*	YES*	YES*				
NO	NO	YES*	NO				
*Whether you are stationed in Delaware or not.							

Your state of legal residence is the same as it was when you entered the Armed Forces unless you voluntarily changed it while in the Armed Forces. For example, if you were a legal resident of Delaware when you entered the Armed Forces, you remain a legal resident of Delaware for Delaware state income tax purposes unless you voluntarily abandoned your Delaware residency and established a new legal domicile in another state.

If you change your legal residence, you are a part-year resident of both states in the year you change. A change in legal residence is documented by filing DD Form 2058 and DD Form 2058-1 with your military personnel office.

Persons 60 or Over Checklist If you were 60 years of age or older on 12/31, please review the following items before filing your return:			
You may be eligible for the pension exclusion.	Line 23, Page 6		
Social security and Railroad retirement benefits are excluded from Delaware taxable income.	Line 26, Page 7		
You may be eligible for an exclusion if your earned income was less than \$2,500.	Line 29, Page 7		
You are entitled to an additional personal credit of \$110.	Line 43b, Page 10		
If you were 65 years of age or older on 12/31, you are eligible for an additional standard deduction of \$2,500, if you did not itemize.	Line 39, Page 10		

The following examples illustrate this:

- Airman John Green, who is a legal resident of Delaware (domiciled in Delaware), was ordered to duty in, and moved his family to, New Jersey. The family has no income other than Green's military pay. Airman Green will file a federal and Delaware Resident tax return only. A New Jersey state tax return is not required.
- 2. Sergeant Paul Smith, whose domicile is Ohio, to which he is liable for income taxes, has been on active duty in Delaware for 12 months. Sergeant Smith is single and has non-military income from Delaware. Sergeant Smith will file as a non-resident of Delaware (using Form 200-02 NR), reporting all his income in Column A. He will also deduct his military compensation from his Delaware Non-Resident Return as a federal adjustment to gross income (Column A, Line 16). Sergeant Smith will report his non-military income from Delaware in Column 2. He should contact Ohio for his filing requirements for Ohio.

Military Spouses

All income of a non-military spouse is taxed in the state of their legal residence.

- 1. Airman Dan Brown and his spouse are legal residents of Delaware (domiciled in Delaware). Airman Brown was ordered to duty in, and moved with his spouse to, New Jersey. Besides Airman Brown's military pay, his spouse has New Jersey source wages. Airman Brown and his spouse will file both a federal and Delaware Resident tax return reporting both military and nonmilitary income. A New Jersey state tax return is not required.
- 2 Sergeant Michael Jones, whose domicile is not Delaware, has been on active duty in Delaware for 12 months. Sergeant Jones is married and his spouse has non-military income from Delaware. If Sergeant Jones' spouse maintains a legal residence in a state other than Delaware, a Delaware state tax return will not be required. Sergeant Jones and his spouse should contact their state of legal residence for their filing requirements.

A military spouse claiming an exemption from Delaware's income tax withholding requirements must complete an Annual Withholding Tax Exemption Certification Form, Form W-4DE, with their employer. This form is also available on our website at <u>www.revenue.delaware.gov</u>. A military spouse claiming an exemption must meet the conditions set forth under the Service Members Civil Relief Act, as amended by the Military Spouses Residency Relief Act.

Requirement to File Estimated Taxes

Every person who is either a resident of Delaware or has income from Delaware sources may be required to file quarterly Declarations of Estimated Tax with the Delaware Division of Revenue, *if the Delaware tax liability less payments and credits can reasonably be expected to exceed \$800.* (See worksheet below).

You may be required to make estimated payments, *if you receive a lump sum distribution or a large bonus at the end of the year.*

Also, you may be required to make estimated payments if while you are a Delaware resident:

- Your employer does not withhold Delaware tax; or
- You work in another state whose tax withholding rate is lower than that of Delaware.

If you did not file estimated taxes for 2019 and need estimated tax coupons, you may find them on our website at <u>de.gov/estimated</u>, call the forms voice mailbox at (302) 577-8588 to order them, or call toll free 1-800-292-7826 (Delaware only).

Estimated tax payments may be made online at revenue.delaware.gov by direct debit from your checking or savings account or by credit card. If you are paying by direct debit you may specify a later payment date, up to the due date. Payments up to \$10,000 can be made by credit card. If you want to pay by check, you must use the paper Form 200-ES available on our website at www.revenue.delaware.gov. To estimate your 2020 tax liability prior to receiving the booklet, complete a 2019 return using estimated income and deduction amounts for 2020.

When to Make Your Estimated Tax Payment

For estimated tax purposes, the year is divided into four payment periods. Each period has a specific payment due date:

For the period:	The payment due date is:		
1/1/20 through 3/31/20	April 30, 2020		
4/1/20 through 5/31/20	June 15, 2020		
6/1/20 through 8/31/20	September 15, 2020		
9/1/20 through 12/31/20	January 15, 2021		

For more information concerning estimated taxes or payment voucher and worksheet, visit <u>de.gov/estimated</u>, or call (302) 577-8200.

Estimated Tax Penalty

You may owe this penalty if the amount you owe (Line 53) is more than 10% of the tax shown on your return (Line 47, Balance).

Exceptions to the Penalty

You will not owe the penalty if your 2018 tax return was for a period of 12 full months AND EITHER of the following applies:

- 1. You had no tax liability for 2018, or
- The total of Line 46 (Total Non-Refundable Credits) and Line 52 (Total Refundable Credits) on your 2019 return equals at least 100% of the tax liability shown on your 2018 return and estimated tax payments for 2019 were made on time. Use 110% of your 2018 tax liability if your 2018 Delaware adjusted gross income exceeded

\$150,000, or if you are filing status 3 and your 2018 Delaware adjusted gross income exceeded \$75,000.

 For Special Rules regarding Farmers and Fishermen and for waivers of the penalty please see the separate Instructions for Form 200-ES and/or Form DE2210.

Penalties and Interest

1. Interest – Underpayment or late payment

The Delaware Code provides that interest on any underpayment or late payment of income taxes due shall accrue at the rate of $\frac{1}{2}$ % per month, from the date prescribed for payments to the date paid.

2. <u>Penalty</u> – Late-filing of balance due return

The law imposes substantial penalties for failure to file a timely return. Late-filed returns resulting in a balance due are subject to a penalty of 5% per month of the balance due.

3. <u>Penalty</u> – Negligence/fraud/substantial understatement

The law also provides severe penalties for filing a false or fraudulent return, or for making a false certification. The mere fact that the figures you report on your Delaware return are taken from your federal return will not relieve you from the imposition of penalties for negligence or for filing a false or fraudulent return.

1

2

3

Who Must File Estimated Taxes for 2020

To determine if you must pay estimated income tax payments complete the following:

- 1. Enter the amount of your total estimated tax liability for 2020 (See the tax table or tax rate schedule.)
- 2. Enter the amount of estimated Delaware withholding tax and other credits for 2020.
- 3. Enter the balance due (Line 1 minus Line 2).

4. You DO NOT have to file estimated taxes if:

- Line 3 is less than \$800, or
- Line 2 is at least 90% of Line 1, or
- Line 2 is at least equal to 100% of your total tax liability for 2019. If your 2019 Delaware AGI exceeded \$150,000, or if you are filing status 3 and your 2019 Delaware AGI exceeded \$75,000, Line 2 must be at least 110% of your 2019 tax liability.

4. Penalty - Failure to pay

The law provides a penalty of 1% per month (not to exceed 25%) of the net tax liabilities for failure to pay the tax liability due on a timely filed or late filed return. This penalty is in addition to the interest charged for late payment.

5. Penalty - Failure to File/Pay Estimated Taxes

The law provides a penalty of 11/2% per month of the computed tax payment for failure to file/pay estimated taxes due. This penalty is in addition to those penalties and interest listed above. The penalty is also assessed if the estimated payment is filed late.

Complete the back of the form, beginning with Line 1. Once the back is completed, return to the front and follow the instructions for "Front of Form" on page 9.

Rounding Off Dollars

Dollar amounts on your return must be rounded off to the nearest whole dollar. This means that amounts from 50 to 99 cents are increased to the next dollar. For example, \$1.50 becomes \$2.00 and \$1.49 becomes \$1.00.

BACK OF FORM 200-02

Column 1 – Federal

This column should reflect the entries you have made on the appropriate lines of your federal return as if you were a full-year resident of Delaware. List all items of income, adjustment, and modification regardless of the state from which the items were derived. If Filing Status 3, use only your income.

Column 1, Line 1 through Line 17, must match each line of Federal Form 1040 and 1040 schedules for all filing statuses except Filing Status 3. Exception: Non-resident U.S. military personnel who exclude military compensation in Column 1, Line 16.

Column 2 – Delaware Source Income and/or Loss

List all amounts of income, gain, loss, or adjustment from Delaware sources. Part-year residents must also include all income from any source during the time of Delaware residency. Part-year residents must first allocate their income by date. Ex: a taxpayer lived in Delaware from 8/1/19 through 12/31/19. If he sold stock on 4/1/19, when he did not live in Delaware, then the gain/loss would not be reported in Column 2. If he sold stock on 9/1/19, while he lived in Delaware, then he must report that gain/loss in Column 2. If income was earned evenly throughout the year, then allocate the income based on the percentage of time of residency in Delaware. Example: Interest income for the year was \$120. If the taxpayer lived in Delaware from 8/1/19 to 12/31/19 then 5/12 (\$120 x 5/12 = \$50) of the income would be allocated to Column 2.

Determining Delaware Income Line-By-Line Instructions

Wages, Salaries, Tips, etc. 1

Enter in Column 2 wages, salaries, tips or other compensation you received as an employee reported as Delaware income on your W-2. Part-year residents should include the total of (a) the amount earned while working in Delaware and (b) the amount earned while a Delaware resident. If, in connection with your Delaware employment, you are required to render services outside Delaware, such income may be excluded, but you must complete Schedule W and attach it to your return. Copies of this form are available from the Division of Revenue and on our website. Do not submit computer worksheets or handwritten calendars in lieu of Schedule W.

NOTE: Working from home does not qualify for an exclusion on Schedule W. See the Schedule W instructions for further detail. Severance Pay Note: Non-residents receiving severance pay should see Schedule W - Apportionment worksheet for instructions.



2 - 3 Interest and Dividend Income

Generally, interest, dividend income and interest from other States' obligations are taxable by Delaware only for that period in which you were a resident of Delaware. Interest connected with a trade or business located in Delaware should be included in Column 2 regardless of state of residency.



State Refunds, Credits or Offsets Of State And Local Income Taxes.

Enter the amount of your Delaware taxable refund in Column 2.

Alimony Received 5

Alimony received is taxable to Delaware only for the period in which you were Delaware resident. Enter this amount in Column 2.

Business Income or (Loss) 6

Enter in Column 2 the income or loss incurred from businesses located within Delaware and the business income or loss for the period you were a resident of Delaware. Business income or loss. regardless of source, earned while a resident of Delaware must also be included in Column 2. Indicate business losses in brackets.

NOTE: Line 6 - Business Income (or Loss)

If you have business income or loss from sources within Delaware and at least one other state, you must either (1) attribute all positive income to Delaware; or (2) determine Delaware source income or loss on Form 800, available from the Division of Revenue or our website.

7a & 7b | Capital Gains or (Losses)/Other Gains or (Losses)

Gains or losses from the sale of real property (such as land or buildings) located in Delaware must be reported in Column 2. Gains or losses from property other than real property (such as stocks or bonds) sold while a resident of Delaware must also be included in Column 2.

IRA Distributions 8

Enter in Column 2, Taxable IRA distributions received while a resident of Delaware.

Taxable Pension and Annuities 9

Enter in Column 2, taxable pensions and annuities received while a resident of Delaware.

Rents, Royalties, Partnerships, S Corps, Estates, Trust, etc. 10

Enter in Column 2, the income or loss from property located in Delaware and/or from doing business in Delaware. Part-year residents must also include amounts of income or loss incurred while a resident of Delaware.

11 Farm Income or (loss)

Enter in Column 2 the income or loss incurred from a farm located within Delaware. Part-year residents must also include amounts of income or loss incurred while a Delaware resident.



Part-year residents report in Column 2 their portion of unemployment compensation received while a resident of Delaware. If you are a full-year non-resident, unemployment compensation is only taxed by your state of residence, even if the unemployment compensation was received from the State of Delaware.

Taxable Social Security Benefits 13

Enter in Column 2, taxable Social Security benefits received while a resident of Delaware.

14 Other Income

Enter in Column 2 any other income for which there is no line provided on the return. Other income includes prizes, awards, gambling winnings, etc. earned while a resident of Delaware or from sources within Delaware.

16 Adjustments to Income

In Column 1, enter the total amount of the adjustment for your Federal Form 1040.

In Column 2, enter the amount of federal adjustments allowable as Delaware source adjustments, which $\underline{\text{MUST}}$ be related to Delaware source income.

Non-Resident U.S. Military Personnel Stationed in Delaware In accordance with the Service Members Civil Relief Act, the amount of military compensation earned by non-resident service members, regardless of filing status, should be included on Line 16 of their Delaware Non-Resident Income Tax Return as a subtraction from federal adjusted gross income. (Column 1 only.) DO NOT include your military compensation on Line 16,

EXCEPTION


Column 2.

Alimony Payments – Delaware Source Share of Federal Adjustments

The portion of Federal adjustment for payment of alimony is limited by the proration of Total Delaware Source Income to Total Federal Income. To determine the proration decimal of your Delaware source income to your Federal income, divide the amount from Line 15, Column 2 by the amount from Line 15, Column 1. Carry out the computation to four decimal places, rounding off to the fourth position. Then, enter the amount of Total Federal Adjustments for alimony and multiply by the proration decimal.



The proration decimal may not exceed 1.0000 or be less than zero.



The result is the amount of allowable Delaware source adjustment for alimony. Add this amount to the total of any other Delaware sourced adjustments (other than alimony) taken on your federal return and enter the total on Line 16, Column 2.

17 Subtract Line 16 from Line 15

NOTE: The ratio used in reporting income on Lines 1 through 14 is used in determining the ratio of modifications for Lines 18 through 26. For example, a full-year nonresident would enter interest income on Line 2, Column 1 as shown on the federal return, but no interest income would be included as Delaware source income (Column 2). If a portion of this interest income is from US Obligations, that portion would be entered on Line 22, Column 1 only. Since no interest income was reported on Line 2, Column 2 as Delaware source income, no portion of the deduction would be considered from Delaware sources and, therefore, cannot be included on Line 22, Column 2.

18 Interest on State and Local Obligations other than Delaware

Interest you received from any obligations of States other than Delaware or their political subdivisions, while you were a resident

of Delaware is taxable and must be added on Line 18. Examples of **interest that is taxable**:

- Interest received on Pennsylvania Turnpike Bonds.
- Mutual fund dividends not included in Line 15 that are attributable to interest on state or local obligations (minus those attributable to the State of Delaware and its authorities and political subdivisions – provided the mutual fund reports that amount to you in writing).

19 Fiduciary Adjustments, Oil Percentage Depletion

Fiduciary Adjustments

Net additions from fiduciary adjustments arising out of income received from an estate or trust as shown on Federal Form K-1, *Beneficiary's Share of Federal Income and Deductions*, should be included on Line 19.

Oil Percentage Depletion

The law provides for the disallowance of any percentage depletion deduction allowable under federal law, to the extent it is in excess of cost depletion. Add the excess to the amount of fiduciary adjustments and enter the total on Line 19.

22 U.S. Obligations

All interest received on obligations of the United States and included on your federal tax return is **exempt** from Delaware tax and should be entered on Line 22. Failure to identify the payer on Federal Schedule B will result in the disallowance of the deduction. All interest received on obligations for which the United States is NOT the primary obligor or which are NOT guaranteed by the full faith and credit of the United States is not exempt from tax and may not be entered on Line 22. (Examples are shown in the Line 22 table below.)

23 Pension Exclusion

Amounts received as pensions from employers (including pension of a deceased taxpayer) may qualify for an exclusion from Delaware taxable income, subject to the limitations described below.

Eligible Retirement Income Delaware tax law authorizes an exclusion of up to \$12,500 from pension and eligible retirement income for each individual age 60 or older.

LINE 22 EXAMPLES. INTEREST RE	CEIVED ON U.S. OBLIGATIONS
Examples of INTEREST THAT IS EXEMPT	Examples of INTEREST THAT IS NOT EXEMPT
U.S. Treasury Bill, Bonds (Series E, F, G, H), Certificates, Notes	Federal National Mortgage Association (Fannie Maes)
Export Import Bank	Federal Home Loan Mortgage Corp.
Federal Deposit Insurance Corp.	
Federal Farm Credit Bank	Government National Mortgage Association (Ginnie Maes)
Federal Intermediate Credit Banks	International Bank of Reconstruction
Federal Land Banks	and Development
Tennessee Valley Authority	
Mutual Fund Dividends (Dollar amount or percentage directly attributed to a U.S. obligation, provided the Mutual Fund reports that amount to you.)	Student Loan Marketing Association (Sallie Maes)

An early distribution from an IRA or pension fund due to emergency reasons or due to separation from employment does not qualify for the pension exclusion. If the Distribution Code(s) listed in Box 7 of your 1099 R(s) is a 1 (one), then that amount DOES NOT qualify for the pension exclusion. Also, if you were assessed an early withdrawal penalty on Line 59 of the Federal 1040, then that amount DOES NOT qualify for the pension exclusion.

NOTE: Each taxpayer may receive ONLY ONE exclusion, even if he or she is receiving more than one pension or other retirement distribution. A husband and wife who each receive pensions are entitled to one exclusion each.

IF YOU WERE UNDER 60 on December 31, 2019, your exclusion equals \$2,000 or the amount of your pension, whichever is less.

IF YOU WERE 60 OR OVER on December 31, 2019, your exclusion is determined as follows:

- 1. Amount of pension\$
- 2. Amount of "eligible retirement income"
- (See definition below) \$
- less on Line 23, Column 1 \$

Eligible retirement income includes dividends, capital gains, interest, net rental income from real property and qualified retirement plans (IRC Sec. 4974), such as IRA, 401(k), Keogh plans, and government deferred compensation plans (IRC Sec. 457).

Disability pension income paid by your employer is reported as wages on the federal return until you reach the minimum retirement age. Minimum retirement age is generally the age at which you can first receive a pension or annuity if you are not disabled. Therefore, disability pension income does not qualify for the pension exclusion.

Pension Exclusion Example: The primary taxpayer received \$10,000 in pension income. The secondary taxpayer received no pension income. The taxpayers had joint bank accounts and mutual fund accounts. They earned \$5,000 in interest from the bank, \$1,000 in dividends and \$3,000 in capital gains. Income from the joint accounts would be split equally between the two taxpayers. Both taxpayers are over 60 years old. The primary taxpayer's exclusion is \$12,500 (10,000 + 2,500 + 500 + 1,500 = \$14,500). The maximum exclusion for the primary taxpayer is \$12,500. The secondary taxpayer cannot include in the pension exclusion calculation the amount by which the primary taxpayer exceeded the \$12,500 maximum exclusion. The pension exclusion for the secondary taxpayer is \$4,500 (2,500 + 500 + 1,500). If filing a joint return, the combined exclusion for the primary taxpayer is \$17,000.

LINE 29 WORKSHEET, PERSONS 60 OR OVER OR DISABLED						
Single, married or filing separate returns.	Y	N	Married or filing joint returns.	Y	N	
Were you at least 60 years old or totally and permanently disabled on 12/31/2019?			Were both spouses at least 60 years old or totally and permanently disabled on 12/31/2019?			
Was your earned income (i.e., wages, tips, farm or business income) total less than \$2,500?			Is combined earned income (i.e., wages, tips, farm or business income) less than \$5,000?			
Is Line 28 \$10,000 or less?			Is Line 28 \$20,000 or less?			
If you answered YES to all, enter \$2,000 on Line 29	1		If you answered YES to all, Enter \$4,000 on Line 29			

NOTE: If you are filing a joint return and only one spouse qualifies for this exclusion, you should consider filing separate returns (Filing Status 3).

If you are allowed a pension exclusion for Delaware purposes, please enter the full amount in the Federal column. Enter in the Delaware column the ratio of pension and eligible retirement income reported in Column 2, divided by the pension and eligible retirement income reported in Column 1. Multiply this ratio by the pension exclusion amount to determine the allowable exclusion. Enter this amount on Line 23, Column 2.

EXAMPLE: ELIGIBLE RETIREMENT INCOME					
	Federal	DE Sourced Income			
Interest	1,000	0			
Dividends	1,500	0			
Capital Gain	100,000	100,000			
Pension	50,000	0			
Pension & Eligible Retirement Income	152,500	100,000			

DE Pension Exclusion = (100,000/\$152,500) x 12,500 .6557 x 12,500 = \$8,196

Column 1 Pension Exclusion = \$12,500. Column 2 Pension Exclusion = \$8,196.

Please remember to enclose the 1099R forms and other supporting schedules to support your pension exclusion.

24 Delaware State Tax Refund

Delaware state tax refunds should be excluded in Columns 1 and 2; to the extent they are included on Line 4, Columns 1 and 2.

25 Fiduciary Adjustment

Net subtractions from fiduciary adjustments derived from income received from an estate or trust, as shown on your Federal Form K-1, *Beneficiary's Share of Income and Deductions*, should be included on Line 25.

Work Opportunity Credit

The law allows a deduction for the portion of wages paid but disallowed as a deduction for federal tax purposes by reason of claiming the work opportunity tax credit on the federal return.

That portion of the deduction for wages, which is disallowed for federal purposes, should be entered on Line 25. In order to claim this modification, you must attach Federal Form 5884.

Delaware Net Operating Loss Carryovers

Taxpayers who were prevented in previous years from carrying back federal net operating losses to their Delaware returns (because of Delaware's \$30,000 limit on net operating loss carrybacks) are permitted to carry these additional losses forward on their Delaware return in years following the loss year.



Social Security and Railroad Retirement benefits are not taxable in Delaware and therefore should not be included in Delaware taxable income. Enter on Line 26 the total amount from Line 13 plus any Railroad Retirement payments included on Line 9.

Higher Education

Distributions received from qualified retirement plans (IRC Sec. 4974, including IRAs), cash or deferred arrangements (such as 401(k) plans) and government deferred compensation plans (IRC Sec. 457) may be excluded from Delaware adjusted gross income to the extent they are used within the same tax year to pay for books, tuition or fees at an institution of higher education attended by the taxpayer or by his or her dependents who have NOT attained the age of 26 by December 31, 2019, and so long as such amounts have been included in federal adjusted gross income.

29 Persons 60 or Over or Disabled

The law provides for exclusions from gross income to persons who meet certain qualifications. Please refer to the Line 29 worksheet to determine if you qualify.

30A Column 2

Subtract Line 29, Column 2 from Line 28, Column 2. Enter the total on Line 30A, Column 2 and on Line 42, Box A on the front of your return. This is your Modified Delaware Source Income.

30B Column 1

Subtract Line 29, Column 1 from Line 28, Column 1. Enter the total on Line 30B, Column 1. Enter this total on Line 37 and Line 42, Box B on the front of your return. This is your Delaware Adjusted Gross Income.

Itemized Deductions

If you elect to itemize deductions, complete Section D, Lines 31-36, to determine the amount of itemized deductions which you may claim on your Delaware return; otherwise, you may skip this section. All federal limitations apply to Delaware itemized deductions.

NOTE: If you claimed a standard deduction on your federal return, you may still elect to itemize your deductions on the Delaware return. In this case, complete and attached Delaware Schedule Α.

NOTE:

Do not enter motor vehicle title, realty transfer tax, or transfer fees as other taxes. They do not qualify.



Itemized Deductions from Delaware Schedule A

Enter on Line 31 the total amount of itemized deductions as shown on Line 17, Delaware Schedule A.

If you are unable to specifically allocate deductions between spouses, prorate the deductions based on a ratio of your separate incomes to total joint income. For example, if one spouse earns 60% of the household income and the other earns 40%, designate 60% of the deductions to the spouse earning 60% of the household income and 40% of the deductions to the spouse earning 40% of the household income. Enter the deduction on line 31 of your respective Delaware Non-Resident return.

Foreign Tax Paid 32

If you elected the Foreign Tax Credit on your federal return, your federal itemized deductions, allowed as Delaware itemized deductions, will be increased by the amount of foreign taxes actually paid. Foreign taxes accrued, but not paid, are not allowed as an addition on Line 32. On Line 32, enter the amount of foreign taxes paid included on Line 8 of Federal Form 1116.



Charitable Mileage Deduction

If you used your automobile to perform a voluntary service for a charitable organization, you may increase your itemized deductions as follows:

Miles driven 1/1/19 - 12/31/19: x .26 = \$ _____



Enter the amount of the charitable contribution claimed in your Delaware itemized deductions for permanent gifts of land, or interest in land, to public agencies and qualified private non-profit charitable organizations and any investment in Neighborhood Assistance for which you claimed a tax credit from Form 700 on Line 45 of your Delaware Return. Form 1801AC and/or Form 2001AC and the Division of Revenue approval letter must be attached to your return.

36 **Total Itemized Deductions**

Subtract Line 35 from Line 34. Enter the results here and on Line 38 of your Delaware return. Make sure you have checked the box "b" on Line 38 to indicate that you are electing to itemize your deductions. A Delaware Schedule A is required to be attached to your return.

Always compare the results of Line 38 to the standard deduction; you may benefit from using the standard deduction and from allowable additional standard deductions.

Section E

Direct Deposit of Refund

Complete Section E if you want us to directly deposit the amount shown on Line 59 into your bank account. Refunds may not be direct deposited to a bank account outside the U.S.

Why Use Direct Deposit?

- You get your refund fast even faster if you file through the Internet.
- Payment is more secure there is no check to get lost.
- More convenient. No trip to the bank to deposit your check.

Check with your financial institution to make sure your deposit will be accepted and to get the correct routing and account numbers.

Delaware College Investment Plan (529 Plan)

Individuals can deposit their State income tax refund directly into a 529 Plan account. To obtain information on Delaware's Plan or how to contribute go to www.savingforcollege.com and select the State of Delaware in the US map area. For routing and account number information, please contact the financial institution that administers your 529 Plan.

Line a – Routing Number

The routing number must be nine digits. The first two digits must be 01 through 12 or 21 through 32. Otherwise, the direct deposit will be rejected and a check sent instead. On the sample check on the next page, the routing number is 031100000. Your check may state that it is payable through a bank different from the financial institution at which you have your checking account. If so, do not use the routing number on that check. Instead, contact your financial institution for the correct routing number to enter on this line.

Line b – Type

Please check the type of account: checking or savings.

Line c – Account Number

The account number can be up to 17 characters (both numbers and letters). Include hyphens but omit spaces and special symbols. Enter the number from left to right and leave any unused boxes blank. On the sample check below, the account number is 12340621. Be sure not to include the check number.

Line d – Bank

In order to comply with new federal banking rules, you must declare whether your refund will go to a bank account outside the United States. If the answer is yes, do not enter your account information. We will instead mail your refund by check.

NOTE: Some financial institutions will not deposit joint refunds into an individual account. The Delaware Division of Revenue is not responsible if a financial institution refuses a direct deposit.

SAMPLE CHECK:

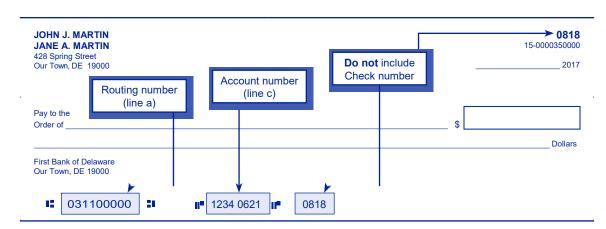
2 Casey and Lacy Thomas are married non-residents. They file a joint federal return. Casey worked in Delaware and filed Form 200-02NR as a Filing Status 3. Lacy has no Delaware Source Income and does not file a Delaware return. Casey died on April 10, 2019. Casey's data will be entered in "Your Social Security No., Your Last Name, and First Name and Middle Initial." Write DECD after Casey's "First Name and Middle Initial." Lacy's data should be entered under "Spouse's Social Security No. and Spouse's Last and First Names."

Filing Status

Please indicate your filing status by marking the appropriate box.

FILING STATUS 1 – SINGLE TAXPAYER

If you were single on December 31, 2019, consider yourself single for the whole year and use Filing Status 1.



NOTE: If your refund is adjusted by \$100.00 or more, a paper check will be issued and mailed to the address on your return. Deceased Taxpayers

If the primary taxpayer or spouse is deceased, write DECD after their last name on page 1 of the Delaware return and insert the date of death in the appropriate column on Page 2. See below.

FRONT OF FORM 200-02

Name, Address and Social Security Number

Print your name(s), address, and social security number(s) in the space provided. If you are married, give names and social security numbers for both you and your spouse whether you file joint or separate returns. If you are a Jr., Sr., II, III, etc., please indicate in the Jr, Sr, and III box.

If either the primary taxpayer or spouse is deceased, the surviving spouse information should be entered first under "Your Social Security No. and Your Last Name". The deceased person's data should be entered under "Spouse's Social Security No. and Spouse's Last Name". Write DECD after their first name. Decedent Examples:

 John and Mary have been married for 30 years and file jointly (filing status 2) on Form 200-02NR. John passed away on June 30, 2019. Mary, as the surviving spouse, will enter her data in "Your Social Security No., Your Last Name, and First Name and Middle Initial." Data for the decedent, John Jones, will be entered in "Spouse's Social Security No., Spouse's Last Name and Spouse's First Name." DECD will also be written after "John," under "Spouse's First Name."

FILING STATUS 2 AND 3 - MARRIED

You may file joint or separate Delaware returns. NOTE: Generally, separate returns will be advantageous if both spouses have Delaware adjusted gross income in excess of \$9,400 or if only one spouse worked in Delaware.

If you elect to use Filing Status 3, both you and your spouse must compute your taxable income the same way. This means if one itemizes deductions, the other must itemize. If one takes the standard deduction, the other must take the standard deduction. You each report your own income, personal credits and deductions, and one half the income derived from securities, bank accounts, real estate, etc., which are titled or registered in joint names.

FILING STATUS 5 - HEAD OF HOUSEHOLD

If you filed as Head of Household on your federal return or qualify as certain married persons living apart, you may file as Head of Household on your Delaware return.

FULL-YEAR NON-RESIDENTS

If you were a full-year non-resident of Delaware for 2019, be sure to check the box indicating full-year non-residency. If you are filing as a part-year resident, on Form 200-02NR, DO NOT check this box.

DE 2210 Indicator

Check the "Form DE2210 Attached" box and attach a copy of DE2210 to your return, if you have calculated an underpayment of estimated taxes and an estimated penalty is due OR if you completed Part 3. Use Form DE2210 to determine if you owe a penalty for the underpayment of estimated tax and to calculate the amount of the penalty. To obtain Form DE2210, please contact our offices or visit the Division of Revenue at revenue.delaware.gov. Do NOT check this box if a completed DE2210 (pages 1 and 2) is not being sent with your return. Do NOT submit a Federal Form 2210 instead of a Delaware Form 2210. Do not submit computer worksheets in lieu of Form DE2210.

PART-YEAR RESIDENTS

If you were a part-year resident of Delaware in 2018 filing Form 200-02NR, indicate the dates of your Delaware residency.

37 Enter the amount from Page 2, Line 30B, Column 1, of your Delaware return.

38a Standard Deduction

The law allows you to take a standard deduction in lieu of itemizing your deductions. If you elect to take the Delaware STANDARD DEDUCTION, be sure to check box "a" on Line 38a and enter the appropriate amount as listed below:

Delaware Filing Status	Standard Deduction
1	\$3,250
2	\$6,500
3	\$3,250
5	\$3,250

NOTE: If you have itemized deductions greater than your allowable Delaware standard deduction, you can itemize deductions on your Delaware return even if you did not itemize deductions on your federal return.

NOTE: If one spouse takes the standard deduction, the other spouse must also take the standard deduction.

38b | Itemized Deductions

If you elect to itemize deductions:

- a. Check box "b" on Line 38b.
- b. Complete Section D, Lines 31 through 36 on the back of your Delaware return.
- c. Enter the amount from Line 36 on Line 38.
- d. Attach a copy of Delaware Schedule A.

NOTE: If you claimed a standard deduction on your federal return, you may still elect to itemize your deductions on the Delaware return. In this case, complete and attached Delaware Schedule A.

39 Additional Standard Deduction

The additional standard deduction is allowable only for those persons 65 or over and/or blind electing to use the Delaware standard deduction on Line 38.

NOTE: If you elect to itemize your deductions, you do not qualify for the additional standard deduction even though you may be 65 years of age or older and/or blind. If you itemize deductions, do not check the "65 or over" box.

If you qualify for the additional standard deduction:

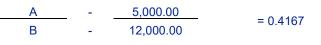
- 1. Be sure you checked the box on Line 38a to indicate you are using the standard deduction.
- 2. Check the appropriate box(es) relating to age and/or blindness on Line 39.
- 3. Multiply the number of boxes checked on Line 39 by \$2,500 and determine the total (a maximum of \$5,000 per individual).

42 Proration Decimal

Enter the amount from Line 30A in Box A on Line 42. Enter the amount from Line 30B in Box B on Line 42. Example:

сла	inpic.					
	А	=	Line 30A	=	5,000	00
	В	=	Line 30B	=	12,000	00

To determine the proration decimal, divide the amount from Line 30A by the amount from Line 30B. Carry out the computation to four decimal places, rounding off the fourth position.



The 0.41666 rounded off equals 0.4167. The proration decimal may not exceed 1.0000 or be less than zero.

If Line 41 (taxable income) is less than \$60,000, use the tax table to compute your tax. If Line 41 is \$60,000 or greater, use the tax rate schedule at the end of the tax table to compute your tax. Enter the amount of tax in the box provided on Line 42 and multiply this amount by your proration decimal. Enter the result on Line 42. This is your prorated tax liability.

43a Personal Credits

If you were not required to file a federal return, enter \$110 **for each spouse reporting income on this form** plus \$110 for each person who could have been listed as a dependent had you been required to file a federal return. If you are married and filing separate returns (Filing Status 3), allocate dependents appropriately to each return.

NOTE: You are not entitled to a Delaware Personal Credit if you are listed as a dependent on another individual's Federal return. Enter "0" in the space provided on Line 43a.

If you filed the federal return as a married couple filing jointly and have no dependents and are filing this return jointly (Filing Status 2), enter \$220. If you filed the federal return jointly and are filing this return separately (Filing Status 3), enter \$110 on each spouse's return.

Please ensure that the number of personal credits claimed on the Delaware return does not exceed the Federal number of dependents. This data will be verified with the IRS.

Multiply this amount by your proration decimal from Line 42 and enter the result on Line 43a.

43b Additional Personal Credits

Check the appropriate box(es) on Line 43b if you and/or your spouse were 60 years of age or over as of December 31, 2019. Multiply the number of checked boxes by \$110. Multiply this amount by your proration decimal on Line 42. Enter the result on Line 43b.

44 Other State Tax Credit (Part-year Residents Only)

Part-year residents who paid income tax to another state on income which was earned in the other state **while a resident of Delaware**, and which is **also included in the Delaware modified source income**, may be allowed to claim a tax credit against their Delaware tax liability. **Do not include city wage taxes or county taxes paid directly to the county.**

If you are claiming a credit for taxes paid to more than one state, you must complete DE Schedule I and attach it to your Non-Resident return. Example: You claim a credit for taxes paid to Pennsylvania AND New Jersey on your Delaware return. **On DE Schedule I, enter the names of the other states and the amount of the credit claimed in HIGHEST to LOWEST credit amount order.**

Any credit claimed for taxes paid to another state is limited to the smaller of the following:

- a. The Delaware tax liability;
- b. The amount computed by multiplying the Delaware tax by a fraction, the numerator of which is your adjusted gross income derived from sources in the other state, and the denominator of which is your Delaware Adjusted Gross Income (Line 37).

The tax liability due and paid, after the application of all credits (example: forgiveness tax credit, earned income credit, poverty level credit), to the other states (not including amounts paid to local jurisdictions). The amount computed by multiplying the tax liability due and paid to the other states by a fraction, the numerator of which is the income from the other state while a Delaware resident, and the denominator of which is the total income from the other state. The amount due and paid **is not the amount on your W-2**.

If the income reported on your other state return is not included in Delaware source income, then the other state tax credit cannot be taken in Delaware for that income.

NOTE: Taxes paid to the political subdivision of a state cannot be claimed as credit. The District of Columbia, however, is classified as a "State" for the purposes of this credit and, therefore, can be claimed as credit on Line 44.

If you claim the tax credit, you must attach to your return a signed copy of the income tax return filed with the other state(s). In addition, your Delaware return information will be shared with the other state(s) that you claimed the credit for.

45 Other Non-Refundable Credits

Enter on Line 45 the total of the following credit(s) to which you are entitled:

Form 700 Credits

Taxpayers claiming any of the following credits must complete and attach Form 700 to their return. (Form 700 is available from the Delaware Division of Revenue or www.revenue.delaware.gov.)

Economic Development Credits are available to certain businesses engaged in a qualified business activity who meet the minimum capital investment and new hiring requirements. Only those taxpayers approved by the Division of Revenue may claim these credits.

Green Industry Credits are available for reducing waste release, use of recycled materials, processing of waste materials and collection and distribution of recycled materials. Only those taxpayers whose eligibility is certified by the Delaware Department of Natural Resources and Environmental Control and the Delaware Division of Small Business, Development and Tourism may claim these credits.

Brownfield Tax Credits are available for promoting the rehabilitation of contaminated industrial and commercial sites. Only those taxpayers whose eligibility is certified by the Delaware Department of Natural Resources and Environmental Control may claim these credits.

Research and Development Tax Credit. A business or individual may take an income tax credit on Delaware qualified research and development expenses. A Division of Revenue approval letter must be attached to your Delaware return.

Land and Historic Resource Tax Credit. A business or individual may take an income tax credit for permanent gifts of land or interest in land to public agencies and qualified private non-profit charitable organizations. A Division of Revenue approval letter must be attached to your Delaware Return.

Historic Preservation Tax Credits. are available to resident curators and to those persons who work to promote community revitalization and restoration, and the rehabilitation of historic properties. Only those taxpayers whose eligibility is certified by the Delaware State Historic Preservation Office may claim these credits.

Neighborhood Assistance Tax Credit. Certain taxpayers are eligible for an income tax credit for contributing to a neighborhood organization, community development corporation, or community based development organization; or for providing neighborhood assistance, job training, or education to an impoverished area or for low and moderate-income families. Only those taxpayers whose eligibility is certified by the Delaware State Housing Authority and the Delaware Tax Appeal Board may claim these credits.

Automatic External Defibrillators Tax Credit. Any business that places an automatic external Defibrillator in service at a business location in the State is entitled to a credit equal to \$100 per unit.

46 Total Non-Refundable Credits

Add Lines 43a, 43b, 44 and 45. The total of all non-refundable credits is limited to the amount of your Delaware tax liability on Line 42.

47 Balance

Subtract Line 46 from Line 42, and enter the result on Line 47. If Line 46 is greater than Line 42, enter "0" (zero).

48 Delaware Tax Withheld

Enter the Delaware income tax withheld as shown on your W-2 and/or 1099R Forms(s). **DO NOT INCLUDE S CORPORATION PAYMENTS.**

49 Estimated Tax Payments and Payments with Extensions

Enter on Line 49, the total quarterly estimated tax payments for 2019 including any credit carryover from your 2018 return. In order to receive proper credit for fourth quarter estimated tax payments, they must be made by January 15, 2020. Also, enter the amount paid with Form 200ES (Automatic Extension) on this line. **DO NOT INCLUDE S CORPORATION PAYMENTS.**

If you file separate returns, you must claim the estimated tax payments under the Social Security Number for which the payments were made.

LINE	44 WORKSHEET - CREDIT FOR TAXES PAID TO ANOTHER STATE	
1.	Enter adjusted gross income from the other state	1.
2.	Enter Delaware adjusted gross income (Line 37 of the return)	2.
3.	Enter the income from the other state while a Delaware resident (include federal modifications)	3
4.	Enter the total income from the other state Enter the	4. •
5.	Delaware tax liability (Line 42)	5.
6.	Enter the tax liability for the other state (net of credits). (Exclude city wage tax or county taxes.)	6.
7.	Divide Line 1 of the worksheet by Line 2 Multiply	8.
8.	Line 7 by Line 5	9.
9.	Divide Line 3 by Line 4	10.
10.	Multiply Line 9 by Line 6	
11.	Enter the lesser of Lines 5, 8, and 10 here and on Line 44 of the return	11.

S Corporation Payments and Refundable Business Credits

Enter on Line 50; the Delaware estimated tax payment made on your behalf by an S Corporation. Attach a copy of the Delaware Form 1100S Schedule A-1 reflecting such payment.

Business Finder's Fee Tax Credit. This credit is available to encourage Delaware businesses to bring non-Delaware businesses into the state. Only those taxpayers whose eligibility is certified by the Delaware Division of Small Business, Development and Tourism may claim this credit.

New Economy Jobs Program Credit. A credit available to qualified employers pursuant to the New Economy Jobs Program whose purpose is to encourage the creation of high wage, knowledge-based jobs in this state. To apply for certification as a qualified employer, submit Form 2080DE (available from the Division of Revenue and at <u>revenue.delaware.gov</u>) with the Secretary of Finance with a copy to the Director of the Delaware Division of Small Business, Development and Tourism.

51

Real Estate Capital Gains Tax Payments Credit

Enter on Line 51 the total of all estimated income tax payments made at the time of sale of Delaware real estate. If you file separate returns, you must claim the real estate capital gains payment on the return of the person under whose Social Security Number the payments were made.

NOTE: Please submit copies of all Forms 5403 (REW-EST).

53 Balance Due

If Line 47 is greater than Line 52, subtract Line 52 from Line 47 and enter the balance due on Line 53.

54 Overpayment

If Line 52 is greater than Line 47, subtract Line 47 from Line 52 and enter the amount of your overpayment on Line 54.

55 Contribution to Special Funds

If you and/or your spouse wish to contribute to any or all of the funds listed on Page 13, you must complete DE Schedule III. Enter the amount of your donation on the line provided next to the designated fund(s) of your choice. Enter the total amount donated on Line 55. The minimum amount for a donation is \$1. If you are not due a refund and you wish to contribute, you may do so. Include the total amount of your donation with the balance due.



Carryover to 2020 Estimated Tax Account

If you wish to apply a portion of your overpayment to your 2020 Estimated Tax Account, enter on Line 56 the portion of your overpayment (Line 54) to be applied.

NOTE: An amount entered on Line 56 will reduce the amount to be refunded to you.

57 Penalties and Interest Due

You may choose to compute the amount of penalties and interest due or you may leave Line 57 blank and the Division of Revenue will calculate the amount for you and send you a bill. Penalties may be assessed for filing a balance due return late, failure to pay the tax liability due, fraud, negligence and failure to pay estimated taxes (see Page 5 for a description of the penalties and interest).

If you used Form DE2210 to calculate the underpayment of estimated taxes and an estimated penalty is due OR if you completed Part 3, check the "Form DE2210 Attached" box at the top of your return and submit DE2210 with your return. If you check the box and do not include Form DE2210, you will delay processing of your return. An attached DE2210 is not processed automatically unless this box is checked.

58 Net Balance Due

Enter the net balance due (Line 53 plus Lines 55 and 57) and pay in full. Make checks payable to: Delaware Division of Revenue.

59 Net Refund

Enter the amount of the net refund (Lines 54 less amounts on Line 55 and/or Line 56 and/or Line 57) to be refunded to you. If you do not have a balance due or a refund due, enter "0" (zero) on Line 59.

Address Change

If you move after you file your return, you should notify the Division of Revenue of your address change in writing. Please be sure to include your and your spouse's Social Security Number(s) in any correspondence with the Division of Revenue.

Federal Privacy Act Information

Social Security Numbers (SSNs) must be included on your income tax return. The mandatory disclosure of SSNs is authorized by Section 306, Title 30 of the <u>Delaware Code</u>. SSNs are used primarily to administer and enforce all tax laws, both civil and criminal, for which the Division of Revenue has statutory responsibility.

Signature

Review your tax return before you sign it. Complete the return to the bottom of Page 1 to ensure you receive all credits and exclusions.

Paid Preparer

Please complete all the fields in the Paid Preparer section. You must also sign the return.

SCHEDULE A (PIT-NSA) INSTRUCTIONS

For additional information regarding deductible expenses, please see the instructions for the Federal Schedule A.

Medical and Dental Expenses

You are permitted to deduct medical and dental expenses paid, after reimbursement, to the extent that they exceed 10% of your adjusted gross income. To calculate the amount that may be deducted, please follow the line by line instructions.

Line 1. Enter the total of your medical and dental expenses, after you reduce these expenses by any payments received from insurance or other sources.

Line 2. Enter the amount from Federal Form 1040, Line 7.

Line 3. Multiply Line 1 by Line 2.

Line 4. Subtract line 3 from Line 1. If line 3 is greater than Line 1, enter zero.

State and Local Taxes

You are entitled to include certain taxes paid as an itemized deduction for Delaware purposes. You may include either state and local income taxes or sales taxes, but not both. You may also deduct real estate taxes and personal property taxes paid. However, the deduction you are permitted for state and local taxes paid may not exceed \$10,000 for taxpayers filing as single, head of household, or jointly, or \$5,000 for a married individual filing a separate return. The Tax Cuts and Jobs Act limited itemized deductions for taxes paid. The limitation does not apply to taxes paid or accrued in carrying on a trade or business or activity engaged in the production of income, which should not be included on Schedule A.

Line 5a. Enter any state or local income taxes that are not claimed as a credit on Form 200-02.

DO NOT INCLUDE the taxes paid that generated the credit you receive for taxes paid to another state on Line 44 of the Form 200-02.

DO NOT INCLUDE any Delaware tax withheld included on Line 48, estimated tax paid included on Line 49, S corporation payments included on Line 50, and Capital Gains Tax Payments reflected on Form 5403 (REW-EST) that are included on Line 51.

Line 5b. Enter any state or local sales taxes paid.

You may deduct income taxes or sales taxes, but not both. Do not enter anything on Line 5b if you have claimed income taxes on Line 5a.

Line 5c. Enter any state and local real estate taxes paid.

Line 5d. Enter any state and local personal property taxes paid.

Line 5e. Add Lines 5a through 5d.

Line 5f. Enter the smaller of Line 5e or \$10,000 (\$5,000 if married filing a separate return).

Example 1: If you paid \$11,000 of real property taxes, \$2,000 of local income taxes, and \$5,000 of Delaware state income taxes then your deduction on Line 5f would be limited to \$10,000.

Example 2: If you paid \$7,000 of real property taxes, \$1,000 of local income taxes, and \$5,000 of Delaware state income taxes withheld that were included on Line 17 of the Form 200-01, your deduction on Line 5f of would be \$8,000.

Example 3: If you paid \$2,000 of real property taxes, \$1,000 of local income taxes, and \$5,000 of Pennsylvania state income taxes for which you did **not** claim a credit on Line 10 of the Form 200-01, your deduction on Line 5f would be \$8,000.

Interest You Paid

You are entitled to deduct certain interest paid, subject to the limitations imposed pursuant to Federal law.

Line 8a. Enter home mortgage interest and points reported on a Federal Form 1098.

Line 8b. Enter home mortgage interest NOT reported on a Federal Form 1098.

Line 8c. Enter points not reported on a Form 1098.

Line 8d. Add Lines 8a through 8d.

Line 9. Enter investment interest paid. Attach Federal Form 4952.

Gifts to Charity

You may deduct certain gifts to charity, subject to the same limitations imposed by Federal law.

Line 11. Enter gifts by cash or check.

Line 12. Enter gifts by other than cash or check. If the value of any gift exceeded \$250, please see the instructions for the Federal Schedule A. You must attach Federal Form 8283, if you made non-cash contributions in excess of \$500.

Line 13. Enter any carryover from a prior year.

Line 14. Add Lines 11 through Line 13.

Casualty and Theft Losses

You may deduct certain casualty and theft losses, as permitted under Federal law. Enter the amount of these losses on Line 15.

Other Itemized Deductions

You may deduct certain other itemized deductions, as permitted under Federal law. Enter the amount of these deductions on Line 16, with an explanation. See the Instructions for Federal Schedule A for more information.

Total Itemized Deductions

Line 17a. Add the amounts on Lines 4, 7, 10, 14, 15, and 16. Enter the total in Line 31 of the Form 200-02. Your itemized deductions entered in Line 31 are subject to certain adjustments.

Line 18. Check this box if you elect to itemize even though the standard deduction would be greater than your itemized deductions.

SPECIAL FUNDS

• DELAWARE'S NONGAME WILDLIFE, ENDANGERED SPECIES AND NATURAL AREAS PRESERVATION FUND: Helping Delaware face the challenges of managing and protecting native plants and animals, restoring wildlife habitat, and maintaining the natural beauty of the state. Please give a tax-deductible "Wild Giff" on Line 7A, Non-resident Schedule III.

• **BEAU BIDEN FOUNDATION:** The foundation believes that child abuse can be prevented through effectively educating adults and children, developing the next generation of child welfare professionals, and strengthening child protection laws around the country. Please help by making a donation on line 7B, Non-resident Schedule III. Please visit our website at www.beaubidenfoundation.org.

• EMERGENCY HOUSING ASSISTANCE FUND: The homeless population in Delaware continues to increase. Crisis situations such as unemployment, family conflicts, displacement, evictions, fire, or utility failures force people to seek emergency housing. You can help by making a contribution on Line 7C, Non-resident Schedule III.

• DELAWARE BREAST CANCER COALITION, INC.: Providing outreach, education and support services throughout Delaware and the surrounding communities to encourage the early detection and treatment of breast cancer. Your contribution on Line 7D, Non-resident Schedule III, will help the nearly 750 women facing breast cancer in Delaware each year.

• ORGAN AND TISSUE DONATION AWARENESS TRUST FUND: One organ and tissue donor can save or enhance the lives of 50 people. Make a contribution on Line 7E, Non-resident Schedule III to help increase the number of organ and tissue donors in Delaware. Register as an organ and tissue donor at <u>www.donatelife-de.org</u>.

• **DELAWARE DIABETES EDUCATION FUND:** Administered by the American Diabetes Association (ADA); our mission is to prevent and cure diabetes, and to improve the lives of those affected by diabetes. For more information, please call 1-800-DIABETES or visit <u>www.diabetes.org</u>. Help 85,000 Delawareans with diabetes by making a contribution on Line 7F, Non-resident Schedule III.

• **DELAWARE VETERANS HOME FUND:** Show your support by making a contribution on Line 7G, Non-resident Schedule III. Your tax contribution will assist the Delaware Commission of Veterans Affairs in maintaining a facility that provides much-needed services to our aging veteran population. Please honor our heroes with a Veterans Home contribution. Thank you for your support!

• DELAWARE NATIONAL GUARD AND RESERVE EMERGENCY ASSISTANCE FUND: Supporting members of the Delaware National Guard and members of other Reserve Components (Amy, Navy, Air Force, Marine Corps, Coast Guard). Please show your support by making a contribution on Line 7H, Non-resident Schedule III.

• DELAWARE JUVENILE DIABETES RESEARCH FOUNDATION INTERNATIONAL: The leading charitable funder and advocate for research on type 1 diabetes. JDRF is associated with major breakthroughs in type 1 diabetes research, such as the Artificial Pancreas, beta cell regeneration and the treatment of complications. Your tax-deductible donation to JDRF may be made on Line 7I, Non-resident Schedule III.

• DELAWARE CHAPTER OF THE NATIONAL MULTIPLE SCLEROSIS SOCIETY: Funding programs, services, and financial assistance needed by Delawareans with MS, plus important research into the cause of MS, the development of more effective treatments, and — eventually — the cure. Please help by making a contribution on Line 7J, Non-resident Schedule III.

• DELAWARE OVARIAN CANCER FOUNDATION FUND AT THE DELAWARE COMMUNITY FOUNDATION: Our mission is to increase awareness and education, to facilitate research for an early detection test, and to support women affected by ovarian cancer. Please show your support by making a contribution on Line 7K, Non-resident Schedule III.

• 21st CENTURY FUND FOR DELAWARE'S CHILDREN, INC.: Addressing the needs of Delaware's at-risk children under the age of 21 who are receiving services from state agencies or community organizations. Grants provide experiences to define strengths, improve self-esteem, and build hope for the future. Please help by contributing on Line 7L, Non-resident Schedule III.

• WHITE CLAY CREEK WILD AND SCENIC RIVER PRESERVATION FUND: Working to improve water quality, conserve open space, woodlands, wetlands, and geological features, protect rare native plant and animal species, and aid in the preservation of cultural, historical and archaeological sites. Please help by making a contribution on Line 7M, Non-resident Schedule III.

• **THE HOME OF THE BRAVE FOUNDATION, INC.:** Established to furnish food, shelter and counseling to veterans of the Armed Forces of the USA without regard to sex, race, color, or creed and provide positive, supportive assistance to transition out of homelessness. Please help by contributing on Line 7N, Non-resident Schedule III. For more information, visit <u>www.homeofthebravefdn.org</u>.

• SENIOR TRUST FUND: Administered by the Director of the Division of Services for Aging and Adults with Physical Disabilities, to provide assistance and programs for seniors and support the aging services of community-based organizations. Please help by contributing on Line 70, Non-resident Schedule III.

• **DELAWARE VETERANS TRUST FUND:** Provides financial assistance to eligible veterans, making a difference for veterans who need assistance with reintegration on their return home, those with disabilities awaiting benefits, or those who have met with a financial hardship. Show your support for veterans with a contribution on Line 7P, Non-resident Schedule III.

• **PROTECTING DELAWARE'S CHILDREN FUND:** Supports an annual public education campaign during Child Abuse Prevention and Awareness Month, to educate the public about the signs of child abuse and the duty to report. Your contribution on Line 7Q, Non-resident Schedule III will make certain that the public knows and understands their role in keeping children safe.

• FOOD BANK OF DELAWARE: Our Mission is to provide nutritious foods to Delawareans in need and facilitate long-term solutions to the problems of hunger and poverty through community education and advocacy. You can help by making a contribution on Line 7R, Non-resident Schedule III.

• DELAWARE HABITAT FOR HUMANITY: Habitat for Humanity organizations in Sussex County, Central Delaware, and New Castle County bring people together to build homes, communities, and hope. You can help by making a contribution on Line 7S Non-Resident Schedule III. Your contribution will be directed to the Delaware Habitat for Humanity organizations across the state.

• **B+ CHILDHOOD CANCER:** The B+ Foundation is helping kids fight cancer by providing financial and emotion support to families of children with cancer nationwide. The B+ Foundation also funds critical, cutting-edge childhood cancer research. For more information, please visit our website at <u>www.bepositive.org</u>. You can help by making a contribution on Line 7T, Non-Resident Schedule III.