STATE OF KANSAS

Division of Tax Operations

Business Analysis and Design



Kansas Specifications and Approval Requirements for Reproducing State Tax Forms

What's Inside?

Contact and Mailing Information for Developers	3
Common Issues and Errors	4
What's New, Obsolete and/or changed for 2019?	5
Form Times and Dates	11
Paper Size, Ink Colors, and Font Style/Size	11
Scanline Content and Placement	13
Reference/Tag Marks	13
SDC and Form ID Numbers	13
Vendor, Software Developer & Tax Practitioner Responsibilities	15
General Requirements	16
Specifications and Grids	26
Forms and Filing Requirements	26
Letter of Intent	45

The criteria for reproducing Kansas forms are the same as it has been in the past few years. I have gone through this publication and have decided to only capture the most critical areas and/or areas that seem to have the biggest issues with testing and the filing of returns.

The areas that have been removed are still effective, so don't change what you have been doing unless I notify you differently. If any changes are made to the areas that have been removed, they will be reinserted and you will receive notification of the update.

Contact & Mailing Information for Developers

Paper Filing

If you have paper forms needing approval or have **ANY** questions regarding this publication, form layout or other technical issues with regards to paper form they should be directed to:

Faye Streeter

Software Vendors/Developers - Paper Forms

Program Consultant

Kansas Department of Revenue

For mailing purposes use only PO Box address

Address: 900 SW Jackson St., 8th flr, Rm 851

PO Box 3506

Topeka, KS 66625-3506

Phone: 785-296-2460

Email: faye.streeter@ks.gov

Kansas Department of Revenue: www.ksrevenue.org

Electronic Filing Methods

If you have electronic "forms" needing approval or have **ANY** questions regarding the specifications, form layout or other technical issues they should be directed to:

Hope Manderino

Software Vendors/Developers - E-File / MeF

E-File Manager

Kansas Department of Revenue

Address: 900 SW Jackson St., Rm 806

PO Box 3506

Topeka, KS 66625-3506

Phone: 785-291-3539 Fax: 785-296-0153

Email: hope.manderino@ks.gov

Kansas Department of Revenue: www.ksrevenue.org

If you have **ANY** questions regarding electronic media specifications and other filing requirements and/or technical issues they should be directed to:

Electronic Services Help Desk

Electronic Media_W-2, 1099 - WebTax/WebFile

Kansas Department of Revenue

Phone: 785-368-8222

Email: kdor_eservices@ks.gov

Electronic Media: www.ksrevenue.org/eservw2.html Kansas Department of Revenue: www.ksrevenue.org

Common Issues and Errors

It is the responsibility of the Vendors, Developers and/or Practitioners and the Client/Taxpayer to see that correct information is located on the form before distribution and/or filing. If the information is not found, the returns are not to be filed, submitted in for testing, or distributed to end users. Specific information is required to be printed on the form in order to process the return through our scanning equipment and software.

Without this information the returns will not process and will be sent back to the taxpayer. Also without this information the system is unable to link page 1 with page 2 to indicate a complete return has been filed.

2018 Testing Issues

- Combination / Multiple Page Forms
 - A combination form is one that consists of both scannable and non-scannable parts
 - K-41 (page 1 scannable and pages 2-4 non-scannable) 4 pages total required for test
 - K-120 (page 1-2 scannable and pages 3-6 non-scannable) 6 pages total required for test
 - K-120S (page 1 scannable and pages 2-4 non-scannable) 4 pages total required for test
 - K-130 (page 1-2 scannable and pages 3-6 non-scannable) 6 pages total required for test
 - For testing the whole form/set required to be submitted together
 - · First year for change in how forms would be submitted and tested, was allowed to some extent slide
 - Not for 2019
 - All forms not submitted correctly will not go through any testing process
- Form ID's
 - Form ID's are and will be required on all forms
 - Scannable
 - Non-scannable
 - Working on forms that money could come in with first
 - Others will follow

2018 Filing Issues

- Returns received with SSN/EIN masked
 - NO SSN/EIN should ever be masked when filing a paper return
 - The name and SSN/EIN are used to sync to correct account

Common Errors

- Reproducing drop out ink forms to be filed as vendor form
 - This is not allowed as placement is different
 - Whether in
 - Black and white or
 - Color
 - Form ID lets the system know
 - · What form it is and
 - What view / screen to bring for internal user
 - Placement from color to black and white are not the same
- · Forms for testing purposes are coming in formatted correctly but when filed not so much
 - Missing complete date fields
 - Missing EINs
 - Numeric data in alpha fields
 - Voucher printed correctly except for scanline printed on voucher upside down
 - Wrong Form id's
- · Returns being filed with 0's in what would be considered blank fields
 - Fields that are not applicable
 - o Leave Blank
 - o DO NOT fill blank fields with 0's
- Returns/Vouchers SSN EIN/SSN Fields
 - Issue with emailing of returns and vouchers still impacting 2017 prefilled forms
 - State firewall blocked/security blocked the emailing of all forms, vouchers and documents
 - SSN and/or EIN fields
 - · Returns with dummy data
 - · Vouchers with dummy data
 - Documents with information on formatting dummy data
 - Tested 2017 return

- Sent return to my personal email
- · Received message about password or
- Received message about not able to open

K-40

- Filing only one page of Form K-40 (2 page return)
 - o Increases the number of partial returns sent back to the taxpayer
 - o Causes delay in processing of return
 - Causes delay in getting refund(s) out
 - Impacts read rates
- Returns are being received with MFJ marked but the spouse info has not been completed. This is information
 required to process the return.

Sch S

- Filing Part C by itself (3 page schedule) not allowed
 - Must be filed with Part A and Part B
 - However, Part A and Part B can be filed separately

Sch CR

- Filing Sch CR with the KDOR's color return is not allowed
- There are only 2 ways to file this schedule
 - o With vendor return using software
 - Filed electronically
- · Filed any other way will not be allowed
 - o Credits will be voided

Scaling

- · live returns that have been scaled down
- · Need to inform taxpayers of setting

What's New, Obsolete or Changed for 2019 and going forward

MAILING ADDRESS CHANGE. For mailing purposes **only** use the PO Box address and **not** the street address. The street address would be used **only** if the taxpayer come's to the office.

ADDRESSES

Income Tax K-40, Sch S, Sch CR, K-40V Credit Schs pertaining only to Ind. Inc.

KDOR – Income Tax 120 SE 10th Ave PO Box 750260 Topeka KS 66699-0260

Corporate Tax
K-120, K-120V, K-120EX
Credit Schs pertaining only to Corp. Inc.
KDOR – Corporate Tax

120 SE 10th Ave PO Box 750260 Topeka KS 66699-0260

Estimated Tax

KDOR – Estimated Tax 120 SE 10th Ave PO Box 3506 Topeka KS 66625-3506

Tax Registrations

KDOR – Tax Registrations 120 SE 10th Ave PO Box 750680 Topeka KS 66625-3506

Homestead Claim K-40H, K-40PT

KDOR – Homestead Claim 120 SE 10th Ave PO Box 750260 Topeka KS 66699-0260

Small Business Tax K-120S, K-120EX

Credit Schs pertaining only to S-Corp. Inc.

KDOR – Small Business Tax 120 SE 10th Ave PO Box 750260 Topeka KS 66699-0260

Sales and Use Tax

KDOR – Sales and Use Tax 120 SE 10th Ave PO Box 3506 Topeka KS 66625-3506

Taxpayer Assistance Center

KDOR – Taxpayers Assistance Center 120 SE 10th Ave PO Box 750680 Topeka KS 66625-3506

Fiduciary Tax K-41, K-41V

Credit Schs pertaining only to Fid. Inc.

KDOR – Fiduciary Tax 120 SE 10th Ave PO Box 750260 Topeka KS 66699-0260

Privilege Tax

K-130, K-130V, K-120EX Credit Schs pertaining only to Priv. Inc.

KDOR – Privilege Tax 120 SE 10th Ave PO Box 750260 Topeka KS 66699-0260

Withholding Tax

KDOR – Sales and Use Tax 120 SE 10th Ave PO Box 3506 Topeka KS 66625-3506

FORM LOCATION on WEB

Starting with 2018 ALL returns, vouchers and documents (including spec guide)

- Will be posted FTA site alone
- No forms or Spec Guide will be emailed
 - · LOI will be posted separately in June

RETURNS

NEW

Test/Review Forms – For approval, **all** pages will be required to come in together for approval. If not, they will be marked as unapproved. This will impact the following scannable forms: K-40, Sch S, Sch CR, K-40H (only single page form), K-40PT, K-41, K-120, K-120EX, K-120S, and K-130.

Form ID – Will be required on all forms (scannable and non-scannable) and all pages of that form. If missing the forms will not be tested. Currently we are assigning them to a form that could possibly have money coming in it.

SDC Code – Will be required on all forms submitted for review and testing (scannable and non-scannable) will be required to have their Kansas 3-digit SDC Code on each page of the form in the upper right hand corner.

K-40 (Form K-40 cannot be filed strictly for the Food Sales Tax Credit)

```
NEW
```

Page 1

 Child Care Credit - Legislative 2017 SB-30 2019 return = 18.75% 2020 return = 25%

CHANGES

Pages 1 and 2

- Tax year within form
- Form ID
- Revision date
- No data placement changes

Page 2

- PO Box Address change
 - PO Box 750260 Topeka KS 66699-0260

Schedule S

CHANGES

Pages 1, 2, and 3

- Tax year within form
- Form ID
- Revision date
- No data placement changes
- PO Box Address change
 - PO Box 750260 Topeka KS 66699-0260

Page 2 Part B

• Line B16 verbiage change

Page 3 Part C

- Lines 1 4
 - Changed 50% to 75%

Schedule CR

NEW

Page 1

- Adding new credit schedule
 - . K-44 Purchases from Qualified Vendor Credit
 - Shift lines down and renumbered (pgs 1 and 2)

CHANGES

Page 1

Removed "Kansas" from name

• K-31 Center for Entrepreneurship Credit

Pages 1 and 2

- Tax year within form
- Form ID
- Revision date

Page 2

- PO Box Address change
 - PO Box 750260 Topeka KS 66699-0260

K-40H*

CHANGES

- Tax year within form
- Form ID
- Revision date
- Line 10 income limit changes to \$35,700
- No data placement changes
- PO Box Address
 - PO Box 750260 Topeka KS 66699-0260

K-40PT*

CHANGES

Page 1

• Line 10 income limit changes to \$20,300

Pages 1 and 2

- Tax year within form
- Form ID
- Revision date
- No data placement changes

Page 2

- PO Box Address change
 - PO Box 750260
 Topeka KS 66699-0260

K-41

NEW

Pages 2 - 4

- Added a Form ID to each page
 - K-41 pg 2 142119 K-41 pg 3 142219
 - K-41 pg 3 142319
 - Added SDC field to left of Form ID

Page 4

- Brought K-18 to top of page
 - Moved table and instructions to middle and bottom of page

ALL 4 PAGES ARE REQUIRED TO BE SUBMITTED FOR APPROVAL AND TESTING

CHANGES

Pages 1, 2, 3, and 4

- Tax year within form
- Form ID
- Revision date
- · No data placement changes

Page 1

- PO Box Address change
 - PO Box 750260

Topeka KS 66699-0260

^{*} K-40H and K-40PT - For both Homestead and Safe Senior, "Household Income" means all income received by all persons of a household in a calendar year while members of such household.

K-120

NEW

Page 3

- New line 9 for new credit schedule
 - Purchases for Qualified Vendor Credit (K-44)
 - Shift lines down and renumbered

Pages 3 - 6

- Added a Form ID to each page
 - K-120 pg 3
 K-120 pg 4
 K-120AS pg 1
 K-120AS pg 2
 151519
- Added SDC field to left of Form ID

ALL 6 PAGES ARE <u>REQUIRED</u> TO BE SUBMITTED FOR APPROVAL AND TESTING

CHANGES

Pages 1, 2, 3, 4, 5, and 6

- Tax year within form
- Form ID
- Revision date
- No data placement changes

Page 2

- PO Box Address
 - PO Box 750260 Topeka KS 66699-0260

K-120EX

CHANGES

Pages 1, 2, 3, 4, 5, 6, and 7

- Tax year within form
- Form ID
- Revision date
- No data placement changes

ALL 7 PAGES ARE REQUIRED TO BE SUBMITTED FOR APPROVAL AND TESTING

K-120S

NEW

Pages 2 - 4

- Added a Form ID to each page
 - K-120S pg 2 154119
 K-120S AS pg 1 154219
 K-120S AS pg 2 154319
- Added SDC field to left of Form ID

ALL 4 PAGES ARE REQUIRED TO BE SUBMITTED FOR APPROVAL AND TESTING

CHANGES

Pages 1, 2, 3, and 4

- Tax year within form
- Form ID
- Revision date
- No data placement changes

Page 2

- PO Box Address
 - PO Box 750260
 Topeka KS 66699-0260

K-130

NEW

Pages 3 - 6

- Added a Form ID to each page
 - K-130 pg 3 172219

- K-130 pg 4 172319
 K-130AS pg 1 172419
- K-130AS pg 2 172519
 Added SDC field to left of Form ID

ALL 6 PAGES ARE REQUIRED TO BE SUBMITTED FOR APPROVAL AND TESTING

CHANGES

Pages 1, 2, 3, 4, 5, and 6

- Tax year within form
- Form ID
- Revision date
- · No data placement changes

Page 2

- PO Box Address
 - PO Box 750260 Topeka KS 66699-0260

Page 3

- New Line 1 for credit schedule
 - Center of Entrepreneurship Credit (K-31)
 - · Shift lines down and renumbered

VOUCHERS

K-40V

NEW

- Full scanline starting in 2018
 - Form ID + Tax Year + Primary 4 Character + Primary SSN + Spouse 4 Character + Spouse SSN
 - Full placement of scanline will match the K-40ES (See page 12)

CHANGES

- Tax year within form
- Form ID
- Revision date
- Tax year in scanline to 19
- PO Box Address
 - PO Box 750260 Topeka KS 66699-0260

K-41V

CHANGES

- Tax year within form
- Form ID
- Revision date
- Tax year in scanline to 19
- No data placement changes
- PO Box Address
 - PO Box 750260 Topeka KS 66699-0260

K-120V

CHANGES

- Tax year within form
- Form ID
- Revision date
- Tax year in scanline to 19
- No data placement changes
- PO Box Address
 - PO Box 750260 Topeka KS 66699-0260

K-130V

CHANGES

- Tax year within form
- Form ID
- Revision date

- Tax year in scanline to 19
- No data placement changes
- PO Box Address
 - PO Box 750260
 Topeka KS 66699-0260

K-40ES

CHANGES

- Tax year within form
- Form ID
- · Revision date
- Tax year in scanline to 20
- No data placement changes
- PO Box Address
 - PO Box 3506
 Topeka KS 66625-3506

K-41ES

CHANGES

- Tax year within form
- Form ID
- · Revision date
- Tax year in scanline to 20
- No data placement changes
- PO Box Address
 - PO Box 3506 Topeka KS 66625-3506

K-120ES

CHANGES

- Tax year within form
- Form ID
- Revision date
- Tax year in scanline to 20
- No data placement changes
- PO Box Address
 - PO Box 3506 Topeka KS 66625-3506

K-130ES

CHANGES

- Tax year within form
- Form ID
- Revision date
- Tax year in scanline to 20
- No data placement changes
- PO Box Address
 - PO Box 3506
 Topeka KS 66625-3506

FIELDS CAPTURED / INFORMATION REQUIRED ON FORMS

- a) County Abbreviations K-40, K40H, K-40PT, K-41 2012 tax returns forward, Kansas Residents only
- b) School Districts K-40, K-41 Kansas Residents only
- c) K-40, K40H, and K-40PT **2012 tax returns forward –** Dependent information **REQUIRED** on applicable returns **All filers**

DATE FIELDS

When entering a date, the format on a return or voucher IS NEVER: yyyymmdd. See page 20.

WATERMARKS

These are **REQUIRED** to print on the form and not to be removed and/or altered for your specific software. **Any removal of it and the form is filed, by paper, the claim will be denied.**

Form Times and Dates

RELEASE DATES

Scannable Forms will start being released around the end of August. **Drafts forms will not be released nor will draft forms be reviewed and/or tested.** Due to system, legislation changes, or an oversight on the Kansas Department of Revenues side, the forms can change after the initial release and will be resent out at time of update and reposted. The order they will be released is shown at top of next page (these are estimated dates).

Week of August 12, 2019 – Vouchers								
K-40V	K-41V	K-120V	K-130V	K-40ES	K-41ES	K-120ES	K-130ES	
Week of September 16, 2019 – Returns								
K-40	Sch S	Sch CR	K-40H	K-40PT				
Week of October 14, 2019 – Returns								
K-41	K-120	K-120EX	K-120S	K-130				

Nonscannable forms can be released by the Kansas Department of Revenue at any time from August through February. The first submittal of these is the same as the scannable forms. Nonscannable forms that will not change for the upcoming tax year **will not be released**, an * will be located next to the form number found on page 3 of the LOI.

RESPONSE TIME

We will review the form(s) as quickly as possible and return your Substitute Form Developer Submission Summary/ Approval Status form indicating our approval/denial within 10 business days of receiving the test sample(s). The ten business days are for anytime during the calendar year forms are being submitted in. **DO NOT** contact until **10 business days have passed**.

If you do not submit your forms (1st submittals) until the 1st of the year do not expect them back sooner than the **10 days** allowed. At that time we will be competing for use of the processing equipment as actual returns and payments are being filed.

PROCESS TIMES

Individual Income - K-40, Sch S, Normal process time is:	Sch CR	Homestead (K-40H, K-40PT) Normal process time is		
Electronically	7 days	Error free	20-24 weeks	
Paper	16 weeks	Renters	28 weeks	
Manual Validation	8-12 weeks*	Manual Validation	8-12 weeks*	
Refund Set-Off Program	10-12 weeks*	Refund Set-Off Program	10-12 weeks*	

^{*} In addition to regular process times

Paper Size, Ink Colors, and Font Size/Style

PAPER COLOR, SIZE AND WEIGHT

Paper Color White

Paper Size 8 ½ inches x 11 inches

Paper Weight 20-pound bond

Paper Orientation Portrait - Scannable Forms

Portrait and Landscape Non-Scannable Forms

Paper Printing Single-sided, Scannable forms

Single-sided or Duplexing acceptable for Non-scannable forms

Printing Options Paper Scaling must be set to "None"

INK COLORS

Test and live returns

Black non-Micr For testing purposes all forms should be in black ink (hardcoded text and variable data)

Signature Ink Black or Blue

PDF Ink Black no change

Blue with changes

new area_text, data fields, and/or new form, etc. Red

IF COLORS ARE LEFT ON FORMS, FORMS WILL NO LONGER BE CONSIDERED APPROVED NOR WILL THEY BE PROCESSED

FONT STYLE

Hardcoded Text	Vouchers	Arial	K-40V, K-41V, K-120V, K-130V, K-40ES, K-41ES, K-120ES, K-130ES
	Returns	Arial	K-40, Sch S, Sch CR, K-40H, K-40PT, K-41, K-120, K-120EX, K-120S, K-130
Data	Vouchers	Courier	K-40V, K-41V, K-120V, K-130V, K-40ES, K-41ES, K-120ES, K-130ES
	Returns	Courier	K-40, Sch S, Sch CR, K-40H, K-40PT, K-41, K-120, K-120EX, K-120S, K-130
SDC – Form ID	Returns	Courier	K-40, Sch S, Sch CR, K-40H, K-40PT, K-41, K-120, K-120EX, K-120S, K-130
Scanline	Vouchers	OCR-A*	The operating system is unable to read any other font at the same time. One font style can be programmed into the system. Once ran through Unisys it goes through its own edits and if the scanline cannot be read it is rejected and someone will manually need to see why it was rejected.

*This font is required to be included in your software to allow for processing

of all vouchers - OCR-A / OCR-A Extended

Courier Bold K-40V, K-41V, K-120V, K-130V, K-40ES, K-41ES, K-120ES, K-130ES \$ Symbol Vouchers

FONT SIZE

Hardcoded Text	Vouchers	6pt	K-40V, K-41V, K-120V, K-130V, K-40ES, K-41ES, K-120ES, K-130ES
	Returns	6pt	K-40, K-40H, K-120, K-120S, K-130
	Returns	7pt	Sch S, K-41, K-120EX, K-130
	Returns	8pt	Sch CR, K-40PT, K-120EX
Data	Vouchers Returns	12pt 12pt	K-40V, K-41V, K-120V, K-130V, K-40ES, K-41ES, K-120ES, K-130ES K-40, Sch S, Sch CR, K-40H, K-40PT, K-41, K-120, K-120EX, K-120S, K-130
SDC - Form ID	Returns	12pt	K-40, Sch S, Sch CR, K-40H, K-40PT, K-41, K-120, K-120EX, K-120S, K-130
Scanline	Vouchers	12pt	K-40V, K-41V, K-120V, K-130V, K-40ES, K-41ES, K-120ES, K-130ES
\$ Symbol	Vouchers	14pt	K-40V, K-41V, K-120V, K-130V, K-40ES, K-41ES, K-120ES, K-130ES
Fonts - Helvetica	a is not allow	ed	

Helvetica is not allowed

Hardcoded Text Arial, even sizes between 6 and 14 point, Left Justify

Data (Alpha/Alphanumeric/ Courier 12 point, Uppercase

Numeric) Alpha / Alphanumeric – Left Justify

Numeric – Right Justify

OCR-A / OCR-A Extended, 12 point; Lines per vertical inch 6 Scanline

(1/6") vertically

Wrapped Text (returns/vouchers) All wrapped text; the line spacing should be set at 8.50.

Characters per horizontal inch 10 (1/10") horizontally Margin ½ inch margin on all sides

Vertical printable area First line, row 4 Last line, row 63

Horizontal printable area First printable space, column 6 Last printable space, column 80

Graphics or special characters cannot be used as part of the data when entered. Any characters needed with data will be hardcoded on the form itself. No leading zeros unless requested.

Registration marks and form identification: Registration marks and the form identification, which are printed on each page that is scanned, cannot deviate from the ones used in the design of the form.

December 3, 2019 12

Scanline Content and Placement

Refrain from placing text anywhere within open areas.

The following information is to show what data is required in creating a scanline depending on the form and tax type:


- K-40V Form ID + Tax Year + Primary 4 Character + Primary SSN + Spouse 4 Character + Spouse SSN
- K-41V* Form ID + Tax Year + EIN + EIN + Beginning Date + Ending Date
- K-120V* Form ID + Tax Year + EIN + EIN + Beginning Date + Ending Date
- K-130V* Form ID + Tax Year + EIN + EIN + Beginning Date + Ending Date
- K-40ES Form ID + Tax Year + Primary 4 Character + Primary SSN + Spouse 4 Character + Spouse SSN
- K-41ES* Form ID + Tax Year + EIN + EIN + Beginning Date + Ending Date
- K-120ES* Form ID + Tax Year + EIN + EIN + Beginning Date + Ending Date
- K-130ES* Form ID + Tax Year + EIN + EIN + Beginning Date + Ending Date

*The dates on the voucher must the dates found in the scanline

For clearance on the left and right edges of scanline it will vary depending on form or tax type. The measurements provided are from the left and right edge of the voucher:

Form Name left side	Print position	Left edge of scanline to left edge of voucher	Right edge of scanline to right edge of voucher	Print position right side
• K-40V	37	3 9/16"	1 21/32"	68
• K-41V	33	3 5/32"	1 21/32"	68
• K-120V	33	3 5/32"	1 21/32"	68
• K-130V	33	3 5/32"	1 21/32"	68
• K-40ES	37	3 9/16"	1 21/32"	68
• K-41ES	33	3 5/32"	1 21/32"	68
• K-120ES	33	3 5/32"	1 21/32"	68

All scanlines must be printed $\frac{1}{2}$ " from the bottom edge of the voucher. From bottom edge of scanline to edge of paper must be a $\frac{1}{2}$ " no more, no less. All scanlines are required to be placed on Line 63. This measurement equals 3 line positions. On vouchers no additional text should be placed on lines 61-66.

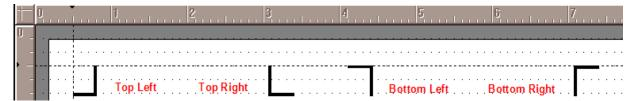


No text of any kind can be printed anywhere in the area shown above or below print Line 63 to the edge of the voucher (left, right or bottom edge).

Reference/Tag Marks

Refrain from placing text anywhere within open areas.

The height of the tagmarks is 2 print lines and 3 print positions wide. Sample of tagmarks below:



SDC Numbers and Form ID's

Refrain from placing text anywhere within open areas.

The software developer identification code (SDC) is a Kansas three-digit number that will be assigned to each developer (one per company) by the Kansas Department of Revenue. If you developed Kansas forms last tax season, the same code will continue to apply. If you are new to producing Kansas forms, one will be assigned and you will receive a fax or

an email indicating the number. All scannable forms must have your Kansas assigned vendor number. See grid for placement. A $\frac{1}{2}$ " of open space must be maintained on all four sides of the code. Companies that did not submit income tax forms for the current year, or only do sales, use or withholding taxes (as they are required by Kansas law to file electronically) are not listed below.

Developers	SDC
2nd Story Software (TaxAct)	072
Advanced Tax Solutions LLC	044
Canopy Tax Inc	042
CCH Small Firm Services (Universal Tax Systems / ATX)	020
CCH Small Firm Services (TaxWise)	017
CCH Tax and Accounting (ProSystem)	037
CorpTax LLC	202
Credit Karma Tax Inc	045
Crosslink Professionals Tax Solutions LLC (CPTS) / Petz Enterprises Inc	101
CS Professional Suite (Thomson Reuters)	043
Drake Software	051
E-File Tax Returns Inc	052
H & R Block Inc (Assisted Cloud Base)	054
H & R Block Inc (At Home Online, HRBO)	049
H & R Block Inc (Block Financial)	046
H & R Block Inc (BlockWorks)	041
H & R Block Inc (DIY Online Web Cloud Base)	057
Infinisource Inc	053
Intuit (Lacerte)	005
Intuit (ProSeries)	005
Intuit (Turbo Tax/ProSeries - OnLine & Web)	005
Jackson Hewitt Technology Services LLC	085
On-Line Taxes Inc	007
STF Services Corporation	055
STF Services Corporation (B ureau of N ational A ffairs)	089
STF Services Corporation (PwC)	080
TaxHawk Inc	006
TaxSlayer LLC	102
TaxWare Inc	004
Thomson Reuters Tax and Accounting Inc	021
Vertex	214

FORM IDENTIFICATION NUMBER (Kansas Form ID) Refrain from placing text anywhere within open areas.

A form ID is assigned to each return and on each page of that return and voucher that has required software and data placement or needs to be identified for order of forms. This form ID is required to be printed on all scannable and nonscannable forms for identification in the system and manually.

- 1. Form ID
 - a. System will reject not only return but entire packet
 - i. if missing
 - ii. belongs to a Dept's form
 - iii. belongs to another software form
 - iv. if year is incorrect within Form ID
- 2. Administrative Assistants
 - a. required to manually identify form
 - b. resends through to complete system process
 - c. delays processing

d. delays getting refund sent out

We understand that it is costly to send out fixes but it is also costly for users who could incur P & I or at the Dept's end to have extra manpower brought in to manually fix forms that could have easily gone through the system. This can also apply to not sending in the correct pages for processing or having the name and SSN missing and mailing them all back to the taxpayers, you incur added cost of manpower and postage.

The form ID can change from one year to the next. A $\frac{1}{2}$ " of open space must be maintained on all four sides of the form ID. The actual locations of the form ID's are shown on the grid(s) for that particular form type. The form identification number is a six-digit number that identifies the type of form and which tax year it is for.

All of the scannable forms and vouchers listed below are tax year specific. Not only does the form ID specify the tax year but the year will be on the form and/or voucher. The following form ID's will be used for 2019-2020.

Return – Voucher Name	Page 1 Form ID	Page 2 Form ID	Page 3 Form ID	Page 4 Form ID	Page 5 Form ID	Page 6 Form ID	Page 7 Form ID
K-40 Individual Income Tax /Food Sales Tax	122819	122919					
Schedule S – Supplemental Schedule	122619	122719	122419				
Schedule CR – Tax Credit Schedule	115019	115119					
K-40H Homestead Claim	135019						
K-40PT Property Tax Relief Claim	135119	135219					
K-41 Fiduciary Income Tax	142019	142119	142219	142319			
K-120 Corporate Income Tax	151019	151119	151219	151319	151419	151519	
K-120EX Expensing Deduction Schedule	156419	156519	156619	156719	156819	156919	157019
K-120S Partnership or S Corp Income Tax	154019	154119	154219	154319			
K-130 Privilege Tax	172019	172119	172219	172319	172419	172519	
K-40V Individual Income Tax	112219						
K-41V Fiduciary Tax Voucher	811519						
K-120V Corporate Income Tax	159219						
K-130V Privilege Tax	179219						
K-40ES Individual Estimated Income Tax	182520						
K-41ES Fiduciary Estimated Income Tax	817020						
K-120ES Corporation Estimated Tax	184520						
K-130ES Privilege Estimated Tax	186520						

^{*} Please note that the form identifier is built into the scanline on the vouchers and includes the last two digits of the year from the period ending date. These forms will be passing through a separate processing system, and the equipment used within this system does not recognize the identifiers as used on the other forms but does recognize the two-digit tax year.

Vendor, Software Developer & Tax Practitioner Responsibilities

Any individual or business can reproduce Kansas tax forms (scannable & non-scannable) but all must go through an approval process before any form can be used for filing purposes whether by an individual, software developer, practitioner or private business. If you are a developer/customer/client using the forms, software, services or products provided by another company or even your own, please verify Kansas' approval to use the tax forms by accessing our website.

- Personal Tax form approval list
- · Business Tax form approval list

Click on "Approved Software Vendor Information" to see who and what forms have been approved. If you have the same forms being reproduced within different areas of the company (due to different software, etc.), each area must complete a "Letter of Intent". When you are submitting forms for different areas within the company include this information on the cover sheet identifying that area. If you have more than one contact person, complete the "Contact Information" section in the Letter of Intent for each contact.

Forms can be submitted for approval, as they become available not held until all are complete. Any information found in this document, and on the individual grid(s), is to be used for designing paper versions of the Kansas Department of Revenues' forms, and not to be used in association with the requirements for designing electronic versions of those same forms. Any deviation from this document and/or the grid(s) for filed or test documents:

- could have your approval status changed; or
- by the software/payroll companies cause a delay in the approval of forms; or
- by your customers/clients cause a delay in processing
- a return cannot be used for a prior year or a future tax year. Income tax forms are tax year specific.

- a. Example:
 - 1. 2017 cannot be used for filing
 - 2000
 - 2010
 - 2012
 - BUT USED only for filing a 2017
- Software and Kansas Department of Revenue returns
 - a. cannot be filed or used together, examples below have come in the way shown and also in reverse
 - 1. Dept K-40 and a Software Sch S
 - 2. Dept K-40 pg 1 and a Software pg 2
 - 3. Dept K-40 and a Software K-120EX
 - 4. Dept K-120 and a Software K-120EX
 - b. Form ID's for both Dept and Software forms are unique for each
 - 1. System is programmed to know which Form ID
 - belongs to the Dept's scannable forms
 - belongs to the Software scannable forms

The Kansas Department of Revenue can decline to process any return received and return it back to the taxpayer for correcting and resubmittal.

All first submittals for forms approval are to be received by the Kansas Department of Revenue no later than **December 2, 2019**. This is needed to make the software release dates. For companies coming on board after January 1 and new to the state approval process, no first submittals of forms will be accepted after **March 12, 2020**.

General Requirements

LETTER OF INTENT - LOI

A **NEW** "Letter of Intent" is required to be completed at the start of each tax season. The Letter of Intent (3 pages) is part of Pub. KS-1648 and only the LOI will be emailed to you in June and will be posted to the Developer's site once made final along with the rest of the Pub. KS-1648. Please email your completed "LOI" no later than **August 31, 2019**.

The Letter of Intent must be received prior to and / or with the first group of tax forms submitted for testing. If forms are submitted prior to, they will not be tested until it has been received by the Kansas Department of Revenue. The enclosed "Letter of Intent" is for the 2019-2020 tax filing season. Do not use a prior year Letter of Intent as some forms maybe added or removed.

The page information after the title of the form indicates how many pages the Kansas Department of Revenue considers the actual size of each form. For some forms only the first 2 pages or the 1st page is scannable but if there are 4 or 6 pages to the form, ALL PAGES ARE REQUIRED TO BE SUBMITTED FOR APPROVAL AT THE SAME TIME. IF THEY ARE NOT WHAT HAS BEEN SUBMITTED WILL BE DENIED.

Anyone can reproduce the Kansas tax forms (scannable & non-scannable) but all must go through an approval process.

Initial Form

All forms are **required** to have the following information in order to process the returns/vouchers:

- 1. Taxpayer
 - a. Name*
 - b. SSN*
 - c. Complete Address*
 - d. Working phone number*
 - e. Signature of taxpayer
- 2. Spouse if (married filing joint is marked)
 - a. Name*
 - b. SSN*
 - c. Married filing joint
 - d. Married filing separate
 - e. Signature of spouse
- 3. Business
 - a. Name (if filing one of the business income returns)*
 - b. EIN*
 - c. Complete Address*
 - d. Working phone number*
 - e. Signature of either owner or officer

- f. Title
- 4. Contact Person
 - a. Vouchers*
- 5. SSN, EIN/PTIN must contain 9 digits
- 6. Signature of Preparer
 - a. If completed by one
 - b. Preparer phone number (working)
 - c. Preparer SSN or EIN/PTIN

DO NOT SUBMIT BLANK FORMS for any form / voucher listed below:

- K-40 Individual Income Tax and/or Food Sales Tax Refund Return/Amended
- Schedule S Supplemental Schedule
- Schedule CR Tax Credit Schedule
- K-40V Individual Income Payment Voucher
- K-40ES Individual Estimated Income Tax Voucher
- K-40H Homestead Claim/Amended
- K-40PT Property Tax Relief Claim for Low Income Seniors/Amended
- K-41 Fiduciary Income Tax Return/Amended
- K-41V Fiduciary Income Tax Voucher
- K-41ES Fiduciary Estimated Income Tax Voucher
- K-120 Corporate Income Tax Return/Amended
- K-120EX Expensing Deduction Schedule
- K-120V Corporate Income Payment Voucher
- K-120ES Corporate Estimated Income Tax Voucher
- K-120S Partnership and/or S Corporation Income Tax Return/Amended
- K-130 Privilege Tax Return/Amended
- K-130V Privilege Payment Voucher
- K-130ES Privilege Estimated Tax Voucher

All scannable substitute computer-generated or downloaded forms:

- must not have alpha in numeric fields or numeric in alpha fields returns or vouchers
- must not have pre-filled zeros, nines, or X's when submitting for testing or filing purposes forms will not be tested and approval denied
- must not have all zeros, nines, or X's when submitting for testing or filing purposes
- must carry name, 4-char (K-40), and SSN /EIN over to 2nd page if shown on pdf received. See grid for placement
- must contain tagmarks. See grid for placement, size and page 13 for tagmark styles
- **must contain** the assigned software developer code (SDC). This is a three-digit numerical code assigned by the Kansas Department of Revenue. See grid for placement in this publication for font size and style. **Example**: 500, 706, 857
- must contain the form identification number in the correct location and in the correct format as the Kansas Department of Revenue official form. See grid for placement and this publication for font size and style. Example: 122819
- must contain the form number, revision date in the correct location and in the correct format as the Kansas Department of Revenue official form. See grid for placement and this publication for font size and style. Example: K-40, Sch S, K-120
- must contain accurate formatted data per Pub. KS-1648 and corresponding grid(s). (testing and original filing)
- must be originals. Photocopies and faxes are not acceptable for filing or testing purposes (Directly downloaded forms from the web are considered an original return/voucher, any copies made of those are not considered an original.)
- are required to be used for the tax year that is on the return

Decedent Check Field

When completing any of the 3 forms (K-40, K-40H, or K-40PT) for a Decedent, the check field on these forms is required to be marked and the death date completed. Returns are being received that:

- RF-9 is included but
 - a. do not have the decedent field checked,
 - 1. the decedent death date is completed or
 - b. do have the decedent field checked,
 - 1. the decedent death date has not been completed
- RF-9 is not included but
 - a. do not have the decedent field checked.

^{*}These fields are also required on vouchers

- 1. the decedent death date is completed or
- b. do have the decedent field checked,
 - 1. the decedent death date has not been completed

They will be received with the field marked along with a death date but no RF-9 or receive a RF-9 but the field is not checked or death date is missing. Form RF-9 is required to be filed whenever either of these fields are completed.

The returns and this form need to be linked together when this information is completed on the returns. If the RF-9 is completed first it should automatically mark the fields on either of the forms matching with the date entered on the RF-9.

Dependent Information - K-40, K-40H, & K-40PT

NO "Dependent Information" is to be placed on a separate sheet until the lines on page 1 of forms K-40, K-40H, or page 2 of the K-40PT are completed. A listing of dependents on a separate sheet can only be created if the 12 lines on the K-40 or seven lines on the K-40H or 15 lines on the K-40PT have been completed first. If there are no dependents, this area should be skipped.

This is required information and must be completed in the appropriate fields. No exceptions will be allowed. If there are dependents and these fields are not completed, the exemptions/credits being claimed will be automatically denied on the spot.

For Software Paper Filers_K-40 & K-40PT - If a dependent child dies before a SSN is applied for, do not enter "DIED", "APPLIED FOR" or leave blank. In this circumstance only, you can enter nine "000000000". If a child or adult passes away before a SSN is issued, they can be claimed as an exemption but are not eligible to be claimed for any of the credits such as Food Sales, EIC, child care or any other credit without a valid SSN. So 9 zero's (000000000) can be entered on the return but any claim to credits will be denied.

Our system is set up to verify the dependent information, to insure they are entitled to the number of exemptions and credits claimed. If this is not completed on the return the validation process cannot be completed. Instead of having the system validate the information, an associate will now be required to manually touch each return and dependent information to verify their SSN. This can / will add an additional 8 – 12 weeks to the process time.

Full Fields – Test Forms

A full field is not a form completed with all 0's, X's, a jumbled array of letters/numbers, and/or all 9's, a combination of both or any other single letter or number. If the form is only completed with one single character or digit, the equipment and software used to process the form(s) will not be able to acknowledge any of the fields. Nor can the equipment acknowledge any of the fields when alpha is used in numeric fields and numeric used in alpha fields. If test samples are submitted in either format the system will reject the forms.

All scannable forms provided by the Kansas Department of Revenue for reproducing are completed with full data fields. Each field is completed with the maximum length of data for that field and shows how the format for the data should appear, including whether a money field can be a negative or not, commas, dollar signs, etc. When submitting a full field return / voucher, use the data that is provided within the pdfs. A voucher is not like a return that you can send multiple samples through to cover all of the check fields.

Money Fields on Test/Actual Returns

NON-APPLICABLE MONEY FIELDS **MUST BE** LEFT BLANK. **DO NOT** PROGRAM SOFTWARE TO FILL **NON-APPLICABLE FIELDS WITH ZEROS.**

Test Forms – Money fields are not tested to validate the calculations but to make sure the placement of that data is in the correct location. For testing of placement all fields that your company supports are required to be populated.

Actual Returns/Forms – Money fields on the actual returns/forms must be validated (internally by the Software Developers prior to the release of their software) to make sure each field is calculating correctly. The validation is not only on the return itself but also when figures must be carried over from other forms. Scannable and nonscannable forms must have their calculations validated. If a nonscannable form has calculations that need to be carried over to the scannable return, that data must be validated so that the correct figures are brought over. The Kansas Department of Revenue cannot conduct this test as the software is not submitted for review.

Non-Applicable Fields – When your software is used to complete a return, not every field will apply to that particular individual, in those cases **DO NOT ALLOW THE SOFTWARE** to pre-fill fields that do not apply. The software should NOT be designed to allow it. **Leave those fields blank** unless otherwise instructed. This applies whether you are filing paper or electronically.

Taxpayer/Preparer Signature Area & Information

Refrain from placing text anywhere within open areas.

No red, orange, yellow, purples or shades of red ink are not to be used when signing the return, whether **the taxpayer(s)** or **the preparer**. ALL signatures should be in **blue** or **black** and legible.

Taxpayer Area

Located on each return is an area for the taxpayer or claimant's signature, as well as the signature of the spouse and tax preparer, if applicable. The locations of the signature lines are shown on the grid(s) for the income, corporate, and privilege tax forms. The grid(s) show the placement of all areas read and not read by the system. If filing a joint return both signatures are required. If only one signature on the return it will be sent back.

Paid Preparer Area

If the return has been completed by the taxpayer and NO preparer was involved there should be no signature or comment printed, **Self-Prepared** in this area. This field/line should only be populated if a preparer completes the return otherwise it is **required** to be left blank. If not left blank, ICR reads that there is a signature, when really there was no paid preparer. Manual intervention is required to change all of these to "N" (no).

Paid Preparer Information

If the return has been completed by someone other than the taxpayer then the preparer must complete the tax preparer information. Enter the preparers' phone number, EIN, SSN, or PTIN number. The phone number and one of the 3 identification numbers must be entered on the return. DO NOT add the preparers' address. This information is not needed nor has space been allowed for.

Tax Account Number and Data Information Format

Applied For Accounts

The following rule applies to all documents – full, ¾ and voucher size being filed:

"There is no reason for these fields to be blank when a return and/or voucher are filed."

Full and 3/4 Size Forms

For the data fields within the full and 3/4 size documents:

- 99% of all filers should have an SSN and/or EIN number. For those filers that field should never be blank.
 - a. The other 1% should enter "APPLIED FOR" in this field
- For income, corporate, privilege, franchise, and fiduciary the example for the "Account" number, "EIN" and "SSN" fields the following text can be used: "APPLIED FOR"

Voucher Size Forms

For the data fields within the voucher size documents (not scanline): If the account number is an "Applied For" or not known, the data below is all that should appear on the voucher.

- 99% of all filers should have an SSN and/or EIN number. For those filers that field should never be blank.
 - a. For the other 1% "APPLIED FOR" should be entered in this field
- For income, corporate, privilege, franchise, and fiduciary the example for the "Account" number, "EIN" and "SSN" fields the following text can be used: "APPLIED FOR"

For the data fields within the scanline: If the account number is an "Applied For" or not known, the data below is all that should appear in the scanline.

 The scanline on income, corporate and privilege the following example should be used for the SSN and EIN: 00000000

Tax Account Numbers

A software developer cannot arbitrary issue a Kansas tax account number. Returns and payment vouchers are being received with account numbers that were not issued by the Kansas Department of Revenue. Tax account numbers can only be issued after completing the Business Tax Application CR-16 or completing the online application at: http://www.ksrevenue.org/forms-btreg.html

Non-Applied For Accounts – Single Filers: For the data fields within the voucher size documents (not the scanline) – K-40V and K-40ES

For the data fields within the scanline - K-40V and K-40ES

- "Spouse Name Control" "XXXX" should be used in the four-character name field and in the scanline if filing individual
- "Spouse SSN" "000000000" should be used in the social security field and in the scanline if filing individual

Format for Date Fields – only ones acceptable

The following are examples of how dates can be entered on the returns and vouchers. There are two standard formats that are commonly used:

• 6 digit format – 090919

8 digit format - 09012019

Actual Filings – Variable and Hardcoded Data

Refrain from placing text anywhere within open areas.

The information provided on pages 13 - 15 and throughout this publication are to be used along with the grid(s) for accurate placement and format. The forms/vouchers, data/text placement grid(s) can be obtained on the Kansas Department of Revenue's Developer website at: www.kdor.org/developers/subhome.html

All data examples in this publication and on the grid are just that, an example of how the data should look. Data shown on the grid(s) are samples of full fields and should be used when creating full field test samples. If any monetary amount can be a **negative** each sample tax return and or tax voucher pdf posted on the Developers website will show which fields can be a negative. Not all monetary fields allow for a negative. If it is a negative a "-" will be indicated in front of the amount.

All grid(s) will show the placement for literally everything that appears on the forms: the text, data, and the amount of open space that must be left between them. A column of text will all end in the same print position. (See section "Open Space" found on page 25.) For example if the grid shows 4 open spaces between the text and where the data starts then the sample submitted for approval must also have 4 open print positions between text and data.

This space must be adhered to. Any return or voucher that is filed by your customer/client that does not follow the requirements can and should expect a delay in the processing of their documents. When returns or vouchers are actually being filed by you or your clients, fields that do not apply are NOT to be prefilled with data. Fields that do not apply are to be left blank.

FORM K-40 IS A TWO-PAGE RETURN & IS REQUIRED TO BE FILED AS SUCH

Individual Tax Forms - K-40, Schedule S, Schedule CR, K-40H, and K-40PT

- · All KANSAS residents are required to enter the following information on the return:
 - a. School District Code

K-40 K-41

b. County Code

K-40 K-40H K-40PT K-41

- All FILERS are required to enter the following information on the return:
 - a. Dependent Information


K-40 K-40H K-40PT

- **b.** K-40 if only filing for Food Sales Tax refund, lines 1-39 do not need to be completed but the taxpayer(s) signature is required on page 2
- c. K-40 Page 1 & 2 are required to be filed whether completing page 1 or page 2. Signature(s) is required for both
- **d.** K-40 Primary Taxpayer name, 4 char, and SSN are required to appear top of page 2. This is the only information to link the 2 pages together
- **e.** K-40 No credit will be provided under the Kansas income tax act if any individual fails to provide a valid social security number for themselves, spouse and or dependents
- f. K-40 Page 1, Line D an amount is required here if not more than 30,615. If left blank claim will be denied
- g. K-40 SSN and/or Temporary ID numbers for dependents is required in order to claim most Kansas tax credits
- h. K-40 SSN for dependents is required to claim a Food Sales Tax refund, Credit for Dependent Care and the EIC
- **i.** K-40 SSN information is captured on K-40. All dependent information is required to start on the page 1 of the return before going to an additional sheet. The additional sheet is only for those that will not fit on page 1 of K-40.
- j. K-40 SSN requirement does not apply to credit for taxes paid to another state
- k. K-40 SSN requirement effective starting tax year 2011 and after
- **I.** Sch S is the only form that can have either one or both pages can be submitted for filing. All other returns require every page when filed
- m. Dependent information is required to be entered on pg 1 (K-40, K-40H) or pg 2 (K-40PT) of the return before going to a separate sheet

Dependent Name Date of Birth Relationship SSN Number of Months Portion of Income Income Included

- All date fields will not contain: -, / or () unless otherwise shown on form. See pdf of form for format
 - a. Must be either six or eight digits)
 - 1. 041519
 - 2. 04152019
- All SSN's, and EIN's (must be nine digits) will not contain: -, / or () unless otherwise shown on form
- All phone numbers (must be ten digits) will not contain: -, / or () unless otherwise shown on form
- If monetary amount is a **negative**, insert a "-" in the first field to the left of the first number on the line. **Example**: 25. Not all money fields will or can have a negative field. The form sample will show which fields this is allowed in and how the negative should be shown.
- Money fields No dollar signs, decimals, commas, cents or imbedded spaces, whole amounts only. Make sure that the software is set to show the correct format when entered and when printed. If the line does not pertain leave it blank
 - a. K-40, Sch S, Sch CR, K-40H, K-40PT, and K-41
 - 1. Examples:
 - 1234567890**12** (K-40, SCH S, SCH CR)
 - 123456**7** (K-41)
 - 1234**5** (K-40H, K-40PT)
- Money fields Do not prefill money fields with zeros in fields that are not applicable.
- Open space around required fields must be adhered to. Do not place any additional information in these areas. Follow the open space shown on the grid(s).

 Refrain from placing text anywhere within open areas.
- Valid data MUST be on all returns. The data must follow the information required in this publication for test purposes and as a customer completed return.
- Certain number of pages must be sent in when filing a tax return. On page 26 is a list of scannable tax returns and at the end
 of the name is the number of pages that make up that form. That is also the number of pages that must be submitted when
 filing that form. Each form requires all applicable data to be completed on it. Most importantly is the name of the individual(s),
 businesses, SSN or EIN and their signature(s). If this information is not completed that tax return cannot be processed. Please
 make sure that within the software there is a statement that stresses this.



• On the bottom of form **K-40**, on both pages 1 and 2 are four (4) important items for the Preparer and the Taxpayer to make sure of. See examples below.



- 1) Form K-40 is a 2 PAGE FORM. BOTH PAGES REQUIRED WHEN FILING
- 2) Refunds are not issued for any unsigned returns. Signature(s) are required
- 3) Make sure your NAME and SSN are printed at the top of page 2 of 2
- 4) DO NOT USE SHADES RED INK ON ANY TAX RETURN BEING FILED WITH KANSAS



- 1) Form K-40 is a 2 PAGE FORM. BOTH PAGES REQUIRED WHEN FILING
- 2) Refunds are not issued for any unsigned returns. Signature(s) are required
- 3) Make sure your NAME and SSN are printed at the top of page 2 of 2
- 4) DO NOT USE SHADES RED INK ON ANY TAX RETURN BEING FILED WITH KANSAS

IMPORTANT INFORMATION: All returns requesting a Food Sales Tax refund MUST BE RECEIVED by the Kansas Department of Revenue NOT LATER THAN April 15th or, within the federal extension period. Failure to file for a food sales tax refund before October 15th will result in a denial of the refund. The Director of Taxation may extend the time for filing any claim when good cause exists; or accept a claim filed after the deadline for filing in the case of sickness, absence or disability of the claimant if such claim has been filed within four years of such deadline.

Below is a listing of relationship names that will be acceptable for Form K-40 and any other form that requests relationship title. This listing matches what the IRS, our E-File and Web Tax programs will accept.

AUNT CHILD **NIECE** UNCLE SISTER **PARENT** MOTHER **FATHER FOSTERCHILD GRANDCHILD GRANDPARENT BROTHER NEPHEW OTHER** DAUGHTER NONE

Business Tax Forms - K-120, K-120EX, K-120S, and K-130

- All FILERS are required to enter the following information on the return:
 - Entity Information (if applicable)
 - K-120EX (see Form Release and Changes section)
- All date fields will not contain: -, / or () unless otherwise shown on form. See pdf of form for format
 - Must be either six or eight digits)
 - 041519
 - 04152019
- All SSN's, and EIN's (must be nine digits) will not contain: -, / or () unless otherwise shown on form.
- All phone numbers (must be ten digits) will not contain: -, / or () unless otherwise shown on form.
- If monetary amount is a **negative**, insert a "-" in the first field to the left of the first number on the line. **Example**: 25. Not all money fields will or can have a negative field. The form sample will show which fields this is allowed in and how the negative should be shown.
- Money fields No dollar signs, decimals, commas, cents or imbedded spaces, whole amounts only. Make sure that the software is set to show the correct format when entered and when printed. If the line does not pertain leave it blank
 - K-120, K-120EX, K-120S, K-130
 - Examples
 - 123456789012 (K-120EX)
 - 123456789**11** (K-120, K-120S, K-130)
- Money fields Do not prefill money fields with zeros in those fields that are not applicable.
- Open space around required fields must be adhered to. Do not place any additional information in these areas. Follow the open space shown on the grid(s).

 Refrain from placing text anywhere within open areas.
- Valid data MUST be on all returns. The data must follow the information required in this publication for test purposes and as a customer completed return.

K-120EX – Part B columns a, b, and c & Part C column a – Breakdown of columns

For 2018 the K-120EX can be filed with:

For Expensing Recapture – K-40, K-41 and K-120S;

For Expensing Recapture and Deduction – K-120 and K-130

The following are the only figures that can be used for entering in Part B columns a, b and c and in Part C column a.

IRC § 168 Recover Period (Year)	IRC § 168(b)(1) Depreciation Method (200% Declining Balance) (200DB)	IRC § 168(b)(2) Depreciation Method (200% Declining Balance) (150DB)	IRC § 168(b)(3) or (g) Depreciation Method (Straight Line or Alternative) (S/L)
2.5	N/A	0.077	0.092
3.0	0.075	0.091	0.106
3.5	N/A	0.102	0.116
4.0	N/A	0.114	0.129
5.0	0.116	0.135	0.150
6.0	N/A	0.154	0.170
6.5	N/A	0.163	0.179
7.0	0.151	0.173	0.190
7.5	N/A	0.181	0.199
8.0	N/A	0.191	0.208
8.5	N/A	0.199	0.217
9.0	N/A	0.208	0.226
9.5	N/A	0.218	0.235
10.0	0.198	0.224	0.244
10.5	N/A	0.232	0.252
11.0	N/A	0.240	0.261
11.5	N/A	0.248	0.269
12.0	N/A	0.256	0.277
12.5	N/A	0.263	0.285
13.0	N/A	0.271	0.293
13.5	N/A	0.278	0.300
14.0	N/A	0.285	0.308
15.0	N/A	0.299	0.323
16.0	N/A	0.313	0.337
16.5	N/A	0.319	0.344
17.0	N/A	0.326	0.351
18.0	N/A	0.339	0.365
19.0	N/A	0.351	0.378

20.0	N/A	0.363	0.391
22.0	N/A	0.386	0.415
24.0	N/A	0.408	0.438
25.0	N/A	0.419	0.449

Fiduciary Tax Form - K-41

- All KANSAS residents are required to enter the following information on the return:
 - School District Code
 - K-40 K-41
 - County Code
 - K-40 K-40H K-40PT K-41
- All date fields will not contain: -, / or () unless otherwise shown on form. See pdf of form for format
 - Must be either six or eight digits)
 - 041519
 - 04152019
- All SSN's, and EIN's (must be nine digits) will not contain: -, / or () unless otherwise shown on form.
- All phone numbers (must be ten digits) will not contain: -, / or () unless otherwise shown on form.
- If monetary amount is a **negative**, insert a "-" in the first field to the left of the first number on the line. **Example**: 25. Not all money fields will or can have a negative field. The form sample will show which fields this is allowed in and how the negative should be shown.
- Money fields No dollar signs, decimals, commas, cents or imbedded spaces, whole amounts only. Make sure that the software is set to show the correct format when entered and when printed. If the line does not pertain leave it blank.
 - K-40, Sch S, Sch CR, K-40H, K-40PT, and K-41
 - Examples:
 - 1234567890**12** (K-40, SCH S, SCH CR)
 - 123456**7** (K-41)
 - 1234**5** (K-40H, K-40PT)
- Money fields Do not prefill money fields with zeros in those fields that are not applicable.

Open space around required fields must be adhered to. Do not place any additional information in these areas. Follow the open space shown on the grid(s).

Refrain from placing text anywhere within open areas.

• Valid data MUST be on all returns. The data must follow the information required in this publication for test purposes and as a customer completed return.

Individual and Business Tax Vouchers - K-40V, K-41V, K-120V, K-130V, K-40ES, K-41ES, K-120ES, and K-130ES

- All date fields will not contain: -, / or () unless otherwise shown on form. See pdf of form for format
 - Must be either six or eight digits)
 - 041519
 - 04152019
- All SSN's, and EIN's (must be nine digits) will not contain: -, / or () unless otherwise shown on form.
- All phone numbers (must be ten digits) will not contain: -, / or () unless otherwise shown on form.
- Four-character name control is left justified with no embedded spaces. If last name is less than three characters or hyphenated, leave the space and remove hyphen. Example: Robert Fox 'FOX' = Last space left blank Mary Fox-Jones 'FOXJ' = No hyphen, dash or space
- Include a **solid/dotted line** at the top of the voucher to indicate where the form should be cut from the page before submission. Should be positioned 3 11/16" from bottom edge of voucher or at the bottom of print Line 44.
- **K-40V** is a payment voucher for Form K-40 and any "Prior Year K-40X" return.
- Money fields No dollar signs, decimals, commas, cents or imbedded spaces, whole amounts only. Make sure that the software is set to show the correct format when entered and when printed. If the line does not pertain leave it blank
 - K-40V, K-41V, K-120V, K-130V, K-40ES, K-41ES, K-120ES, K-130ES
 - Examples: 1234567.00
- Money fields Do not prefill money fields with zeros in fields that are not applicable.
- On the blank portion above voucher, include the following statement: DO NOT SEND A PHOTOCOPY OF THIS VOUCHER
 or you risk the chance of our automated system not capturing your data correctly. SEND ORIGINAL ONLY. Statement
 should be printed in 10pt Courier, Bold.
- Open space around required fields must be adhered to. Do not place any additional information in these areas. Follow the open space shown on the grid(s).
 Refrain from placing text anywhere within open areas.
- The only "box" found on the withholding tax voucher size documents is the "For Office Use Only" box or "FOUO".
- Two "XX" are required in the check fields on the following vouchers for testing and on customer/client submitted forms.

K-40V K-120V K-130V K-40ES K-41ES K-120ES K-130ES

- Valid data MUST be on all returns. The data <u>must</u> follow the information required in this publication for test purposes and as a customer completed return.
- When submitting FULL FIELDS, only use correctly formatted data and / or XX's to populate the fields.

Testing

Non-Scannable Forms

One blank sample of a revised form must be submitted to the Kansas Department of Revenue for approval prior to use. Non-scannable forms can be submitted by email or fax as no testing is required of them.

Scannable Forms*

All scannable forms are to be sent in by either USPS, Fed-Ex, Express Mail, UPS, etc.

No pdf (email) will be accepted.

One sample must be submitted of each form to the Kansas Department of Revenue for approval prior to use.

- 1) NO blank samples are to be submitted;*
- 2) No pdf's of scannable forms are to be submitted for testing
- 3) All non-scannable forms sent will contain a Form ID in the upper right hand corner (started 2018 for income tax)
- 4) Returns/vouchers must contain full fields.
 - a) NO full fields can be submitted with only X's, 0's or 9's or all.
 - (i) Data within pdf form(s) provided can be used in test samples;
 - b) NO full fields can be submitted with alpha in numeric fields;
 - c) NO full fields can be submitted with numeric in alpha fields;
- 5) Make sure when printing scannable forms that the option for "scaling" is turned off.

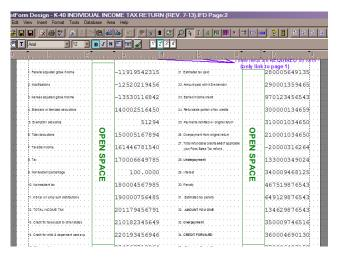
 If a sample is not received this way, one will be requested and the form will not be tested until then. This is required for testing purposes on the chance the form(s) will come in with this field populated. The sample MUST contain variable data printed on the form to insure proper testing of the forms. All data examples in this publication are just that, an example of how the data would look not actual data.

If a sample is not received this way, one will be requested and the form will not be tested until then. This is required for testing purposes on the chance the form(s) will come in with this field populated. The sample **MUST** contain variable data printed on the form to insure proper testing of the forms. All data examples in this publication are just that, an example of how the data would look not actual data. When submitting test samples:

- 1. All test samples (full fields or valid/realistic) are **required** to contain the correct data format as required in the data specifications. This means no alpha in a numeric field or numeric in an alpha field. When submitting a full field form please use the data on the pdf samples supplied to you.
- 2. All fields must be completed (no all 0's, X's or 9's) AND for filing original returns, fields that do not apply are not to be pre-filled with 0's. Original forms are being sent in with fields populated with 0's. This bullet is listed with each tax type on the previous pages:

Money fields – Do not prefill money fields with zeros in those fields that are not applicable. Please follow the specifications found within this publication.

On all spec'd forms, the amount of open space around the "data" entered, in relation to the text, must be maintained throughout the forms. All grid(s) show the placement for the text, data, and the amount of open space that must be left between them. If the grid(s) shows six open spaces between the text and where the data starts then the sample submitted for approval must also have six open print positions between text and data. See grids on the amount of "Open Space" there is per form type. **Example** shown below:



If any monetary amount can be a **negative** each sample tax return and or tax voucher pdf posted on the FTA website will show which fields can be a negative. Not all monetary amounts are a negative. If it is a negative a "-" will be indicated in front of the

amount. Any return or voucher that is filed by your customer/client that does not follow the requirements can and should expect a delay in the processing of their documents.

On the FTA website click on each form for the data specification containing forms and grid(s) to know how much open/clean space must be allowed. Even though the text is not read, the open space between it and the data is required for the system to read the data accurately and consistently.

Refrain from placing text anywhere within open areas.

Voucher Size Forms

- All date fields will not contain: -, / or () unless otherwise shown on form. See pdf of form for format
 - Must be either six or eight digits)
 - 041519
 - 04152019
- All SSN's, and EIN's (must be nine digits) will not contain: -, / or () unless otherwise shown on form.
- All phone numbers (must be ten digits) will not contain: -, / or () unless otherwise shown on form.
- All fields on test forms must be completed. The data can be used from the samples provided.
- All other amount fields should be printed in the same font as the "Total" but not include a dollar symbol.
- Alpha characters must be in upper case.
- If monetary amount is a **negative**, insert a "-" in the first field to the left of the first number on the line. **Example**: -25. Not all money fields will or can have a negative field. The form sample will show which fields this is allowed in and how the negative should be shown.
- Include a **solid/dotted line** at the top of the voucher to indicate where the form should be cut from the page before submission. Should be positioned 3 11/16" from bottom edge of voucher or at the bottom of print Line 44.
- Money fields No dollar signs, decimals, commas, cents or imbedded spaces, whole amounts only. Make sure that the
 software is set to show the correct format when entered and when printed. If the line does not pertain leave it blank
 - K-40V, K-41V, K-120V, K-130V, K-40ES, K-41ES, K-120ES, K-130ES
 - Example: 1234567.00
- On the blank portion above voucher, include the following statement: DO NOT SEND A PHOTOCOPY OF THIS VOUCHER or you risk the chance of our automated system not capturing your data correctly. SEND ORIGINAL ONLY. Statement should be printed in 10pt Courier, Bold.
- **Open space** around required fields must be adhered to. Do not place any additional information in these areas. Follow the open space shown on the grid(s).

 Refrain from placing text anywhere within open areas.
- "Total" field/payment amount should be submitted with actual amounts. **DO NOT USE** "0.00" for any of the money fields on the voucher **test** submissions. This is required for testing and filing purposes.
- Two "XX" are required in the check fields on the following vouchers for testing and on customer/client submitted forms. K-40V, K-120V, K-130V, K-40ES, K-41ES, K-120ES, K-130ES
- Valid data MUST be on all returns. The data must follow the information required in this publication for test purposes and as a customer completed return.

Full Size Forms

- All date fields will not contain: -, / or () unless otherwise shown on form. See pdf of form for format
 - Must be either six or eight digits)
 - 041519
 - 04152019
- All SSN's, and EIN's (must be nine digits) will not contain: -, / or () unless otherwise shown on form.
- All phone numbers (must be ten digits) will not contain: -, / or () unless otherwise shown on form.
- All fields on test forms must be completed. The data can be used from the samples provided.
- All other amount fields should be printed in the same font as the "Total" but not include a dollar symbol.
- If monetary amount is a **negative**, insert a "-" in the first field to the left of the first number on the line. **Example**: 25. Not all money fields will or can have a negative field. The form sample will show which fields this is allowed in and how the negative should be shown.
- Money fields No dollar signs, decimals, commas, cents or imbedded spaces, whole amounts only. Make sure that the software is set to show the correct format when entered and when printed. If the line does not pertain leave it blank
 - K-40, Sch S, Sch CR, K-40H, K-40PT, K-41, K-120, K-120EX, K-120S, K-130
 - Examples:
 - 1234567890**12** (K-40, SCH S, SCH CR, K-120EX)
 - 123456789**11** (K-120, K-120S, K-130)
 - 123456**7** (K-41)
 - 12345 (K-40H, K-40PT)
- Open space around required fields must be adhered to. Do not place any additional information in these areas. Follow the open space shown on the grid(s).

 Refrain from placing text anywhere within open areas.
- **Valid** data **MUST** be on all returns. The data must follow the information required in this publication for test purposes and as a customer completed return.

FORMS MUST BE SUBMITTED TO THE KANSAS DEPARTMENT OF REVENUE FOR WRITTEN APPROVAL BEFORE BEING PUBLISHED AND / OR RELEASED FOR USE. NON-APPROVED FORMS FILED BY YOUR CLIENTS WILL BE SENT BACK TO THE CLIENT.

Specifications and Grids

Specifications and Grid(s) are required on the following scannable forms. If you are reproducing the following forms, you **must** use the specifications (found within this publication) and the grid(s) provided by the Kansas Department of Revenue. Only scannable forms require exact placement.

Individual Income Tax

K-40 Individual Income Tax and/or Food Sales Tax Refund/Amended Return – 2 pg form required for testing and filing
Schedule S Supplemental Schedule – 3 page form not required – submit page that pertains to filing (page 3 if claimed must be filed with either page one or 2) – 3 pg form required for testing

Schedule CRTax Credit Schedule - 2 pg form required for testing and filing

K-40V Individual Income Payment Voucher

K-40H Homestead Claim/Amended

K-40PT Property Tax Relief Claim for Low Income Seniors – 2 pg form required for testing

Fiduciary Income Tax

K-41 Fiduciary Income Tax Return/Amended – 4 pg form required for testing

K-41V Fiduciary Payment Voucher

Corporate Income Tax

K-120	Corporation Income Tax Return/Amended – 6 pg form required for testing
K-120EX	Expense Deduction – Pages are to be numbered consecutive – 7 pg form required for t

K-120V Corporate Income Payment Voucher

K-120S Partnership and/or S Corporation Income Tax Return/Amended – 4 pg form required for testing

Privilege Tax

K-130	Privilege Tax Return/Amended – 6	pg	form required for testing

K-130V Privilege Tax Payment Voucher

Estimated Tax

K-40ES	Individual Estimated Income Tax Voucher
K-41ES	Fiduciary Estimated Income Tax Voucher
K-120ES	Corporate Estimated Income Tax Voucher

K-130ES Privilege Estimated Tax Voucher

Forms and Filing Requirements

INDIVIDUAL INCOME

K-40 – Individual Income Tax Rev. 7-19

- Both pages are required for filing purposes
 - Taxpayer(s) are required to sign page 2 no matter what they are filing for
 - Whether self-prepared or by preparer, Primary Taxpayer name, 4-char, and SSN are to appear at top of page 2. Software required to carry from page 1 to page 2 automatically

testing

- Form K-40 cannot be used to file for the Food Sales Tax Credit only
- ALL KANSAS RESIDENTS ARE REQUIRED to enter the following information:
 - If the Resident field is marked:
 - School District Code

K-40 K-41

County Code

K-40 K-40H K-40PT K-41

- · Enter only the information for those you are claiming
- The same information that is required to electronic file is also required on this paper version
- Pages 1-2
 - SDC code pgs 1–2 (or any additional pages)
 - Form ID pgs 1–2 (or any additional pages)
- Page 1 will capture

- Header information
 - Primary Taxpayer name
 - Spouse Name
 - Current Address
 - Phone number
 - Primary taxpayer 4-char of last name
 - Primary taxpayer SSN
 - · County abbreviation
 - School district code
 - Spouse 4-char of last name
 - Spouse SSN
- · Check if name or address changes
- Check if taxpayer died during filing period
 - Form RF-9 must be completed. Link these two forms together. If field is checked on K-40, this form can be automatically completed and submitted with Form K-40.
- Check if you were engaged in commercial farming/fishing
- Check if you are filing an amended return, two check fields are needed: first to indicate filing an amended return and the other for the reason you are amending
 - Amended affects Kansas only
 - Amended Federal tax return
 - Adjustment by the IRS
- Check for Filing Status:
 - Single
 - Married Filing Joint
 - Married Filing Separate
 - Head of Household
 - Part-Year Resident
 - Enter months lived in Kansas
- Enter for Exemptions:
 - Total number of exemption
 - If filing Head of Household
 - Add first two fields and enter Total Kansas Exemptions
- Dependent Information (Required if claiming)
 - Effective starting tax years 2011 and after
 - ALL FILERS ARE REQUIRED to enter the following information on the return before a separate sheet is added
 - Enter all persons you claimed as dependents
 - Do not include Primary Taxpayer or Spouse in Dependent area
 - This is not to carry over to another sheet unless K-40 fields have been completed first
 - Enter Dependent Information
 - First name
 - Middle name
 - Last name
 - Date of Birth
 - Relationship
 - SSN
 - Does not apply to the credit for taxes paid to another state
 - For dependent(s) its required in order to claim a Food Sales Tax Credit, Credit for Dependent Care and the EIC
 - Info is captured on return
 - SSN field(s)
 - Numeric only SSN
 - No / or -
 - · No blank SSN fields
 - Temporary ID # for dependent(s) is required in order to claim most Kansas tax credits
 - No credit will be provided under the Kansas income tax act if any individual fails to provide a valid social security number for themselves, spouse and / or dependents
 - SSN is captured by system and validated
 - K.S.A. 79-32,265. Limitation on income tax credits allowed; valid social security numbers required. Except as otherwise provided, no credit provided under the Kansas income tax act, and amendments thereto, shall be allowed any individual who fails to provide a valid social security number issued to such individual, the individual's spouse and dependents of the individual for purposes of section 205 (c)(2)(A) of the social security act on such individual's Kansas income tax return as the identifying number for such individual for tax purposes.
 - Food Sales Tax Credit
 - Check A, B or C, whichever is applicable

- Line D: an amount is required here, if more than \$30,615, you do not qualify
- Line E: enter the number of exemptions you claimed on your federal return
- Line F: enter the number of dependents 18 or older
- Line G: enter total of lines E and F
- Line H: multiply line G by \$125
- Page 2 will capture
 - · Header information for all 3 pages
 - Name
 - 4-char
 - SSN
 - All standard financial information (lines 1-44) that used to be on single page form
 - Line 43: If Kansas resident don't forget to enter:
 - School District code
 - · Check the "I authorize" field
 - Signature fields
 - Taxpayer(s)
 - Taxpayer signature required
 - Married filing joint
 - Both signatures required
 - Only one signature, return will be sent back
 - Date
 - Preparer
 - Completed by someone other than the taxpayer
 - Preparer information is required
 - Completed by a Tax Preparer:
 - · Preparer is required to sign
 - Enter either:
 - EIN or
 - SSN or
 - PTIN
 - Date

Sch S – Supplemental Schedule Rev. 7-19

- Pages 1-3
 - SDC code pgs 1–3
 - Form ID pgs 1–3
 - Header information (Will capture on all 3 pages)
 - Name
 - 4-char
 - SSN
- Page 1 Part A will capture
 - All standard financial information (lines A1-A18)
 - Page 2 Part B will capture
 - All standard financial information (lines B1-B23)
 - Page 3 Part C will capture (If completing Page 3 it must be filed with either Part A and/or Part B; cannot be filed separate of the other pages)
 - All standard financial information (lines C1-C6)
 - Money fields within following lines
 - C1. Enter amount from line 4 of federal Sch A
 - C2. Enter amount from line 5b of federal Sch A
 - . C3. Enter amount from line 5c of federal Sch A
 - C4. Enter amount from lines 8a through 8c of federal Sch A
 - C5. Enter amount from line 14 of federal Sch A
 - C6. Add lines 1 5

Sch CR - Credit Schedule Rev. 7-19

- BOTH PAGES ARE REQUIRED TO BE FILED
- MUST enclose completed credit schedule(s) being claimed
- Can only be filed with a Vendor K-40, when claiming credits
 - This form cannot be filed with the Kansas Department of Revenues' Form K-40 (orange drop out ink form)
- Negative amounts ARE NOT allowed on this form
- Pages 1-2
 - SDC code pgs 1–2
 - Form ID pgs 1–2
 - Header information (Will capture information)

- Primary Taxpayer Name
- Spouse Name
- Primary Taxpayer Name 4-char
- Spouse Name 4-char
- Primary Taxpaver SSN
- Spouse SSN
- Page 1 will capture
 - All standard financial information (lines 1-18)
- Page 2 will capture
 - All standard financial information (lines 19-24)
 - Electronic credits cannot be claimed when filing a paper return
 - K-88 and K-89 can only be filed "Electronically" No paper forms can be filed claiming these
 credits. The instructions only will be available on the Dept.'s website at:
 http://ksrevenue.org/formsii.html#credit

K-40V – Individual Income Tax Payment Voucher Rev. 7-19

Software Vendor (1122)

FIELDS CAPTURED

Scanline Form_id, Tax Year, Primary 4_char name, Primary SSN, Secondary 4_char name, Secondary SSN

ICR fields Primary SSN, Secondary SSN, Primary 4_char name, Secondary 4_char name, For Office

Use Only box (postmark, tax type code, Correspondence code), Amended check field,

Extension check field, Name/Addr chng check field

EDITS Primary SSN cannot be all 0's, K00000000 or 123456789

Primary SSN and Secondary SSN cannot be the same Two-digit year in scanline must be same as year in header

For single taxpayer, scanline should contain XXXX for Spouse Name and 000000000 for

Spouse SSN.

Option to print should not be available, until all required fields are populated.

There should be no text printed below the scanline

FIELDS REQUIRED

Fields required to be completed to process voucher:

- Header information
 - Primary Taxpayer name
 - Spouse Name
 - Current Address
 - Contact Phone Number
- Primary Taxpayer 4-char
- Spouse 4-char
- Primary Taxpayer SSN
- Spouse SSN
- Name or Address Changed
 - Check if applicable
- Amended Return
 - · Check if applicable
- Extension Payment
 - · Check if applicable
- Amount submitted

K-40H - Homestead Claim Return Rev. 7-19

It seems that taxpayers are trying to claim the K-120EX Expensing Deduction along with the K-40H Homestead Claim. **This is not allowed**. The laws are different with Homestead then what they are for income tax. If you have any losses or deduction expenses, they cannot be used to reduce your household income in order to claim Homestead. Please check your software to make sure this cannot be claimed.

K-40H - It states in the instructions that the Homestead Claim: "Your refund percentage is **based on your total household income**."

Statute 79-4522: Owner not entitled to **homestead** refund, when. A person owning or occupying a **homestead** for which the appraised valuation for property tax purposes exceeds \$350,000 in any year shall not be entitled to claim a refund of property taxes under the **homestead** property tax refund act for any such year. The provisions of this section shall be part of and supplemental to the **homestead** property tax refund act. History: L. 2007, ch. 157, § 1; L. 2012, ch. 135, § 35; Jan. 1, 2013.

Statute 79-4501: Homestead property tax refund act; title and purpose of act. The title of this act shall be the **homestead** property tax refund act. The purpose of this act shall be to provide ad valorem tax refunds to: (a) Certain persons who are of qualifying age who own their **homestead**; (b) certain persons who have a disability, who own their **homestead**; and (c) certain persons other than persons included under the provisions of (a) or (b) who have low incomes and dependent

children and own their **homestead**. History: L. 1970, ch. 403, § 1; L. 1972, ch. 383, § 1; L. 1973, ch. 404, § 1; L. 1975, ch. 506, § 1; L. 1978, ch. 418, §1; L. 2001, ch. 57, § 1; L. 2012, ch. 135, § 30; Jan. 1, 2013.

As a resident the entire year, you are eligible if **your total household income is \$35,700 or less** and you: 1) were born before January 1, 1964, or 2) were blind or totally and permanently disabled for the entire year of 2019, or 3) have a dependent child who lived with you the entire year who was born before January 1, 2019, and was under the age of 18 all of 2019.

- If your total household income is greater than \$35,700 you cannot claim the Homestead refund.
- If the property you rent is not on the tax rolls, you do not qualify for a Homestead refund.
- A person owning or occupying a homestead, that is not rental property, with an appraised valuation for property tax purposes that exceeds \$350,000 does NOT qualify for a homestead refund.

Household income is generally all taxable and nontaxable income received by all household members during 2019. If a household member lived with you only part of the year, you must include the income he or she received during the months that individual lived with you.

Household income includes, but is not limited to (see instructions for full list):

- Taxable and nontaxable wages, salaries, and self-employment income
- Federal earned income credit
- Taxable and nontaxable interest and dividends
- Social Security and SSI benefits. The amount included depends on which refund claim you file:
 K-40H 50% of Social Security and SSI benefits (except disability payments see "Excluded Income")
 K-40PT 100% of Social Security and SSI benefits (except disability payments see "Excluded Income")
- Railroad Retirement benefits (except disability payments)
- · KPERS benefits and/or disability
- ALL KANSAS RESIDENTS ARE REQUIRED to enter the following information:
 - If the Resident field is marked:
 - County Code

K-40 K-40H K-40PT K-41

- Page 1
 - SSN FOR SELF. SPOUSE and DEPENDENTS
 - No blank SSN fields
 - Numeric only SSN
 - Do not include Primary Taxpayer or Spouse in Dependent area
 - Effective starting tax years 2011 and after
 - Temporary ID # for dependent(s) is required in order to claim most Kansas tax credits.
 - No credit will be provided under the Kansas income tax act if any individual fails to provide a valid social security number for themselves, spouse and / or dependents
 - SSN is captured by system and validated
 - K.S.A. 79-32,265. Limitation on income tax credits allowed; valid social security numbers required. Except as otherwise provided, no credit provided under the Kansas income tax act, and amendments thereto, shall be allowed any individual who fails to provide a valid social security number issued to such individual, the individual's spouse and dependents of the individual for purposes of section 205 (c)(2)(A) of the social security act on such individual's Kansas income tax return as the identifying number for such individual for tax purposes.
 - SDC code pg 1 (or any additional pages, due to additional dependents)
 - Form ID pg 1 (or any additional pages, due to additional dependents)
 - Header information
 - · Claimant name
 - Current Address
 - Claimant 4-char
 - Claimant SSN
 - County abbreviation
 - Phone number
 - Check appropriate if necessary
 - Claimant died during year
 - Date of death
 - Form RF-9 must be completed. Death date on this return and on RF-9 must match. Link these two forms together.
 - Name or Address Change
 - Amended Return
 - Qualifications Lines 1-3
 - Line 1 Enter birth date
 - Line 2 Enter date disabled
 - Line 3 Enter child's name and birth date
 - Check if filing as surviving spouse of disabled veteran or active service member who died in line of duty
 - Financial Information Lines 4-15

- Line 4a Enter Wages or KAGI
- Line 4b Enter FEIC
- Line 4c Add two lines above
- Line 5 All taxable interest, dividends, self-employment, etc
- Line 6 Total SS & SSI benefits
- Line 7 Railroad Retirement
- Line 8 TAF payments
- Line 9 All other income
- Line 10 Total Household Income
- Line 11 Percent of the homestead property that was rented or used for business
- Line 12 2019 general property taxes
 - · Check if you have delinquent property taxes
- Line 13 Amount of property tax allowed
- Line 14 Enter your refund percentage
- Line 15 Homestead Refund
- Excluded Income (a) (g)
- Members of Household
 - **DEPENDENT INFORMATION** (K-40, K-40H, K-40PT, **if claiming**)
 - ALL FILERS ARE REQUIRED to enter the following information on the return before a separate sheet is added:
 - The same information that is required to electronic file is also required on this paper version
 - Enter only the information for those you are claiming
 - Will be asking for and capturing dependent date-of-birth and relationship information
 - This will not carry over to another sheet unless K-40 fields have been completed first
 - K-40H and K-40PT
 - Enter only the information for those you are claiming
 - Include Primary Taxpayer and Spouse
 - Dependent information must be placed on the main return
 - No additional pages are to be used until return is completed
 - If dependent name entered
 - Date of Birth
 - Relationship
 - K-40H & K-40PT_Months in Home
 - K-40H & K-40PT Income Included
 - SSN required
 - No blank SSN fields
 - Numeric only SSN
- Check this field if you wish to participate in the Refund Advancement Program
- Check the "I authorize" field
- · Signature fields
 - Claimant
 - Date
 - Preparer
 - If completed by someone other than the taxpayer, the Preparer information is required
 - If completed by a Tax Preparer, the preparer is required to sign
 - Date
- If taxpayer (filing single) died during filing period, the deceased field must be checked, death date must be entered, and Form RF-9 must be completed. Death date on this return and on RF-9 must match. Link these two forms together. If field is checked on K-40H, this form can be automatically completed and submitted with Form K-40H.
- Data fields located within Line 4 will be captured starting with ty 2010 forms. (Data required)

K-40PT – Property Tax Relief Claim Return Rev. 7-19

You must have been: 1) a resident the entire year; 2) a Home owner during 2019; 3) were born before January 1, 1954

- If your total household income is greater than \$20,300 you cannot claim the Property Tax Relief refund.
- A person owning or occupying a homestead, that is not rental property, with an appraised valuation for property tax purposes that exceeds \$350,000 does NOT qualify for a Property Tax Relief refund.

Household income is generally all taxable and nontaxable income received by all household members during 2019. If a household member lived with you only part of the year, you must include the income he or she received during the months that individual lived with you.

Household income includes, but is not limited to (see instructions for full list):

- Taxable and nontaxable wages, salaries, and self-employment income
- Federal earned income credit
- Taxable and nontaxable interest and dividends

- Social Security and SSI benefits. The amount included depends on which refund claim you file:
 K-40H 50% of Social Security and SSI benefits (except disability payments see "Excluded Income")
 K-40PT 100% of Social Security and SSI benefits (except disability payments see "Excluded Income")
- Railroad Retirement benefits (except disability payments)
- KPERS benefits and/or disability
- ALL KANSAS RESIDENTS ARE REQUIRED to enter the following information:
 - If the Resident field is marked:
 - County Code

K-40 K-40H K-40PT K-41

- ALL FILERS ARE REQUIRED to enter the following information on the return before a separate sheet is added:
 - Pages 1 and 2
 - SSN FOR SELF, SPOUSE and DEPENDENTS
 - No blank SSN fields
 - Numeric only SSN
 - Effective starting tax years 2011 and after
 - Temporary ID # for dependent(s) is required in order to claim most Kansas tax credits.
 - For dependent(s) its required in order to claim a Food Sales Tax Credit, Credit for Dependent Care and the EIC
 - No credit will be provided under the Kansas income tax act if any individual fails to provide a valid social security number for themselves, spouse and / or dependents
 - SSN is captured by system and validated
 - N.S.A. 79-32,265. Limitation on income tax credits allowed; valid social security numbers required. Except as otherwise provided, no credit provided under the Kansas income tax act, and amendments thereto, shall be allowed any individual who fails to provide a valid social security number issued to such individual, the individual's spouse and dependents of the individual for purposes of section 205 (c)(2)(A) of the social security act on such **individual's Kansas income tax return** as the identifying number for such individual for tax purposes.
 - Page 1, will capture
 - SDC code pg 1 (or any additional pages, due to additional dependents)
 - Form ID pg 1 (or any additional pages, due to additional dependents)
 - Header information
 - Claimant name
 - Current Address
 - Claimant 4-char
 - Claimant SSN
 - County abbreviation
 - Phone number
 - Check appropriate if necessary
 - Claimant died during year
 - Date of death
 - Form RF-9 must be completed. Death date on this return and on RF-9 must match.
 Link these two forms together.
 - Name or Address Change
 - Amended Return
 - Qualifications Lines 1-3
 - Financial Information Line 4-12
 - Line 4 Wage or KAGI plus FEIC and enter total
 - Enter Wage or KAGI amount
 - Enter FEIC amount
 - Line 5 All taxable income
 - Line 6 Total SS and SSI
 - Line 7 Railroad benefits
 - Line 8 TAF payments
 - Line 9 All other income
 - Line 10 Total Household Income
 - Line 11 General property taxes
 - Line 12 Property Tax Refund
 - · Check this field if you wish to participate in the Refund Advancement Program
 - Check the "I authorize" field
 - Signature fields
 - Claimant
 - Date
 - Preparer
 - If completed by someone other than the taxpayer, the Preparer information is required
 - If completed by a Tax Preparer, the preparer is required to sign
 - Date

- Pages 2, will capture
 - SDC code pg 1 (or any additional pages)
 - Form ID pg 1 (or any additional pages)
 - Header information
 - Primary Taxpayer name
 - Primary Taxpayer 4-char
 - Primary Taxpayer SSN
 - Line 13, Complete all financial fields (a)-(g)
 - Exact placement as the amounts will be captured
 - Members of Household (K-40, K-40H, K-40PT)
 - K-40H and K-40PT
 - Enter only the information for those who lived with you at any time during year

K-41

- Enter name
- Number of months
- Portion of income included on lie 10
- Enter SS
- If completed by someone other than the taxpayer, the Preparer information must be completed
- If taxpayer (filing single) died during filing period, the deceased field must be checked, death date must be entered, and Form RF-9 must be completed. Death date on this return and on RF-9 must match. Link these two forms together. If field is checked on K-40H, this form can be automatically completed and submitted with Form K-40H.
- Data fields located within Line 4 will be captured starting with 2010 forms. (Data required)

FIDUCIARY TAX

K-41 / 18 – Fiduciary Income Tax Return Rev. 7-19

- ALL KANSAS RESIDENTS ARE REQUIRED to enter the following information:
 - If the Resident field is marked:
 - School District Code

K-40 K-41

County Code

K-40 K-40H K-40PT

- Money fields will be whole dollars starting on 2014 returns NO DOLLAR SYMBOLS (\$), COMMAS, DECIMAL, CENTS OR IMBEDED SPACES. Example: 1234567
- Pages 1-4
 - SDC code pgs 1–4
 - Form ID pgs 1–4
- Page 1 will capture
 - Header information
 - Name of Estate of Trust
 - Name of Fiduciary
 - · Mailing Address for Estate/Trust
 - City, State, Zip code
 - EIN or SSN (9 digits)
 - Telephone Number
 - School District
 - County Abbreviation
 - Name or Address Change check field
 - Amended Return check field
 - Check "Filing Status" whichever is applicable
 - Estate
 - Trust
 - Bankruptcy Estate
 - Check "Residency Status" whichever is applicable
 - Resident
 - NonResident
 - Enter "Date of Decedents death"
 - All standard financial information (Lines 1-23)
 - Check the "I authorize" field
 - Signature fields
 - Fiduciary Signature
 - Title
 - Date
 - Preparer
 - If completed by someone other than the taxpayer, the Preparer information is required
 - If completed by a Tax Preparer, the preparer is required to sign
 - Preparer Phone Number

- Date
- Page 2-3
 - · Complete appropriate financial fields
 - Part I thru Part IV
- Page 4
 - · Complete lines of K-18 as indicated on form

K-41V – Fiduciary Payment Voucher Rev. 7-19

Software Vendor (8115) - PAPER FILING ONLY

FIELDS CAPTURED

Scanline Form id, Tax Year, FEIN, FEIN (rekey), Tax Year Begin date, Tax Year End date

ICR fields For Office Use Only, Name/Addr check field, Amended Payment check field,

Extension Payment check field

EDITS FEIN's in scanline must be the same

All date fields should have a valid date edit to prevent invalid dates from being

entered by customers. (MMDDYYYY)

Option to print should not be available, until all required fields are populated. If FEIN is not known and/or has been applied for, enter 0's for the FEIN.

There should be no text printed below the scanline.

FIELDS REQUIRED

Fields required to be completed to process voucher:

- Filing period must be completed
 - Beginning and Ending Dates
- EIN
- Business name and address completed
- Daytime phone number
- Name of contact person
- Name or Address Changed
 - · Check if applicable
- Amended Return
 - · Check if applicable
- Extension Payment
 - Check if applicable
- Amount submitted

CORPORATE INCOME TAX

K-120 / 120AS - Corporate Income Tax Return Rev. 7-19

- Pages 1-6
 - SDC code pg 1 6 (or any additional pages)
 - Form ID pg 1 6 (or any additional pages)
- Page 1
 - · Header information
 - Beginning and Ending dates
 - Name of Corporation
 - In Care of
 - Mailing Address
 - · City, State, Zip code
 - EIN this entity (9 digits)
 - EIN federal consolidated parent (9 digits)
 - Information Requested
 - A. Method used (complete applicable field(s))
 - B. Business Activity Code
 - · C. Date business began in KS
 - D. Date business discontinued in KS
 - E. State and month/day/year of incorporation
 - · F. State of commercial domicile
 - · G. Type of federal return filed
 - 1. Separate
 - 2. Consolidated
 - H. Have you submitted Form K-120EL
 - I. Enter your federal due date
 - . J. Name or Address Change check field
 - Amended Return check field

- If filing an amended return, the initial check field must be indicated along with the reason
- Kansas only
- Adjustment by IRS
- Amended federal return
- All standard financial information (lines 1-21)
- Page 2
 - Header information
 - · Name of corporation
 - EIN this entity (9 digits)
 - All standard financial information (Lines 22-42)
 - Under Line 38 check field
 - Check if annualizing to compute penalty
 - Check the "I authorize" field
 - · Signature fields
 - Officer
 - Title of officer
 - Date
 - Preparer Required if
 - Completed by someone other than the taxpayer
 - Completed by a Tax Preparer:
 - · Preparer information is required
 - Enter either:
 - EIN or
 - SSN or
 - PTIN
 - Preparer is required to sign
 - Preparers phone number
 - Date
- Page 3
 - Part I
 - NonRefundable Credits Line 1-28
 - Refundable Credit Line 29 35
- Page 4
 - Part II
 - Additional Information Line 1-8
 - Part III
 - Affiliated Corporations Doing Business in Kansas
 - Part IV
 - Schedule of Taxes Line 1-4
 - Part V
 - Schedule of Interest Income
- Page 5
 - K-120AS Corporation Apportionment Schedule
 - Beginning and Ending dates
 - Name as shown on Form K-120
 - EIN
 - Part VI
 - Apportionment Formula Line A-E
- Page 6
 - Part VII
 - Additional Information Line 1-4
 - Part VIII
 - Affiliated Corporations Included in Form K-120AS
 - Part IX
 - Kansas Pass-Through Schedule
 - Part X
 - Kansas Disregarded Entity Schedule

K-120V – Corporate Income Tax Voucher Rev. 7-19

Software Vendor (1592)

FIELDS CAPTURED

Scanline Form id, Tax Year, FEIN, FEIN (rekey), Tax Year Begin date, Tax Year End date

ICR fields For Office Use Only, Name/Addr check field

EDITS FEIN's in scanline must be the same

All date fields should have a valid date edit to prevent invalid dates from being entered by customers. (MMDDYYYY)

Option to print should not be available, until all required fields are populated.

If FEIN is not known and/or has been applied for, enter 0's for the FEIN.

There should be no text printed below the scanline.

REQUIREMENTS

Fields required to be completed to process voucher:

- Filing period must be completed
 - · Beginning and Ending Dates
- EIN
- · Business name and address completed
- Daytime phone number
- Name of contact person
- Name or Address Changed
 - Check if applicable
- Amended Return
 - Check if applicable
- Extension Payment
 - · Check if applicable
- Amount submitted

K-120EX - Expensing Deduction Schedule Rev. 7-19

It seems that taxpayers are trying to claim the K-120EX Expensing Deduction with the K-40H Homestead Claim. **This is not allowed**. The laws are different with Homestead then what they are for income tax. If you have any losses or deduction expenses, they cannot be used to reduce your household income in order to claim Homestead. Please check your software to make sure this cannot be claimed.

K-40H - It states in the instructions that the Homestead Claim: "Your refund percentage is based on your total household income."

Statute 79-4522: Owner not entitled to **homestead** refund, when. A person owning or occupying a **homestead** for which the appraised valuation for property tax purposes exceeds \$350,000 in any year shall not be entitled to claim a refund of property taxes under the **homestead** property tax refund act for any such year. The provisions of this section shall be part of and supplemental to the **homestead** property tax refund act. History: L. 2007, ch. 157, § 1; L. 2012, ch. 135, § 35; Jan. 1, 2013.

Statute 79-4501: Homestead property tax refund act; title and purpose of act. The title of this act shall be the **homestead** property tax refund act. The purpose of this act shall be to provide ad valorem tax refunds to: (a) Certain persons who are of qualifying age who own their **homestead**; (b) certain persons who have a disability, who own their **homestead**; and (c) certain persons other than persons included under the provisions of (a) or (b) who have low incomes and dependent children and own their **homestead**. History: L. 1970, ch. 403, § 1; L. 1972, ch. 383, § 1; L. 1973, ch. 404, § 1; L. 1975, ch. 506, § 1; L. 1978, ch. 418, §1; L. 2001, ch. 57, § 1; L. 2012, ch. 135, § 30; Jan. 1, 2013.

As a resident the entire year, you are eligible if **your total household income is \$35,700 or less** and you: 1) were born before January 1, 1964, **or** 2) were blind or totally and permanently disabled for the entire year of 2019, **or** 3) have a dependent child who lived with you the entire year who was born before January 1, 2019, and was under the age of 18 all of 2019.

- If your total household income is greater than \$35,700 you cannot claim the Homestead refund.
- If the property you rent is **not on the tax rolls**, you do not qualify for a Homestead refund.
- A person owning or occupying a homestead, that is not rental property, with an appraised valuation for property tax purposes that exceeds \$350,000 does NOT qualify for a homestead refund.

Household income is generally all taxable and nontaxable income received by all household members during 2019. If a household member lived with you only part of the year, you must include the income he or she received during the months that individual lived with you.

Household income includes, but is not limited to (see instructions for full list):

- Taxable and nontaxable wages, salaries, and self-employment income
- Federal earned income credit
- Taxable and nontaxable interest and dividends
- · Social Security and SSI benefits. The amount included depends on which refund claim you file:
 - K-40H 50% of Social Security and SSI benefits (except disability payments see "Excluded Income")
 - K-40PT 100% of Social Security and SSI benefits (except disability payments see "Excluded Income")
- Railroad Retirement benefits (except disability payments)
- KPERS benefits and/or disability
- Can be filed with:
 - Recapture

- K-40 (Schedule S), K-41, K-120 (K-121), K-120S (K-121S), and K-130 (K-131)
- Expensing Deduction
 - K-120 (K-121), K-130 (K-131)
 - Any amount entered on the expensing deduction line of the above forms, K-120EX is required to be filed with
- · Will be capturing the following fields
 - Page numbers 1 7 are not captured but will need to have the page numbers at the top of the form change if the number of pages vary from the original 4 pages
 - Total lines
 - Amounts may go up to 999 billion (123567890121)
 - · Whole dollars only (no decimals
 - (Part A, Part A Supplement, Part B, Part B Supplement, Part C and Part C Supplement)
 - Placement of total lines will not change
 - Required to stay constant
 - Pages 1-7
 - SDC code pg 1 7 (or any additional pages)
 - Form ID pg 1 7 (or any additional pages)
 - Page number series
 - Taxpayer name pg 1 7 (or any additional pages)
 - Taxpayer SSN or EIN pg 1 7 (or any additional pages)
 - Enter one or the other
 - Page 1
 - Beginning and Ending Dates
 - Name of Taxpayer
 - Enter SSN or EIN of Taxpayer
 - Name of Pass-Through Entity
 - Enter Entity's EIN
 - Part A
 - Line 1
 - Expensing deductions for this entity (Total is combined amount of Line 11 on Part B and Part B Supplement page(s))
 - Line 2
 - Recapture amount (Total is combined amount of Line 12 on Part C and Part C Supplement page(s))
 - Line 3
 - Net expensing deduction/recapture
 - Only two fields that allow a negative lines 3 and 5
 - Line 4
 - Ownership percentage (Percent field format)
 - 100.0000
 - No percent symbol
 - Line 5
 - · Expensing deduction/recapture
 - Will carry over to forms K-120 (K-121)
 - All will be entered as positive numbers on above forms
 - Forms allowed for this line
 - K-40 (Schedule S)
 - K-41
 - K-120S (K-121S)
 - K-120 (K-121)
 - K-130 (K-131)
 - Line 6
 - Kansas net income for this entity
 - K-120 (K-121)
 - K-130 (K-131)
 - Line 7
 - Expensing deduction remaining
 - Line 8
 - If no entities within combined group, complete page 4 Part B and Part B Supplement if needed
 - If yes, there are entities, see bullet below "Page 2, Part A Line 8"
 - Line 9
- Total expensing deduction used this year
 - K-120 (K-121)
 - K-130 (K-131)
- Line 10

- Expensing deduction to use as a net operating loss of this entity next year
- Page 2, Part A (Line 8) and Page 3, Part A (Line 8) Supplement
 - · Yes there are entities within combined groups
 - Set-up for 21 line entries + total line
 - If over, use Part A Supplement (Line 8)
 - Form ID will not change on Supplement page if more than 1 page is needed
 - Fields captured
 - SDC code pg 1 7 (or any additional pages)
 - Form ID pg 1 7 (or any additional pages)
 - Name
 - SSN/EIN
 - (a) Entity Name
 - (b) Entity EIN
 - (c) Amount Used
 - Total line for page only
 - Part A (Line 8)
 - Total line is for each page
 - Enter the combined amount from Total line for each Part A and Part A Supplement, on Line 8 of page 1
 - Part A (Line 8) Supplement
 - Total line is for each this page. Combine with Part A and enter on Line 8 of page 1
- Page 4, Part B and Page 5, Part B Supplement
 - Set-up for 21 line entries + total line
 - If over, use Part B Supplement
 - Form ID will not change on Supplement page if more than 1 page is needed
 - · Fields captured
 - SDC code pg 1 7 (or any additional pages)
 - Form ID pg 1 7 (or any additional pages)
 - Name
 - SSN/EIN
 - (a) IRC 168 Recover Period
 - 00.0 (Format)
 - (b) Method
 - (c) Percent
 - 0.000 (Part B, column c) Format
 - No percent symbol
 - (d) Basis for Depreciation
 - (e) Bonus Depreciation
 - (f) Net Basis
 - (g) Kansas Expensing
 - Total for each row
 - 11. Total for this page Total of Column (g) only
 - Part B
 - Total line is for each page
 - Enter the combined amount from Total Line 11 for each Part C and Part C Supplement, on Line 1 of page 1
 - Part B Supplement
 - Total line is for each page and transfer to Line 1 of page 1
- Page 6, Part C and Page 7, Part C Supplement
 - Setup for 21 line entries + total line
 - If over, use Part C Supplement
 - Form ID will not change on Supplement if more than 1 page needed
 - Fields captured
 - SDC code pg 1 7 (or any additional pages)
 - Form ID pg 1 7 (or any additional pages)
 - Name
 - SSN/EIN
 - (a) IRC 168 Recover Period
 - 00.0
 - (b) Year Placed in Service
 - 4-digit year
 - (c) Current Year
 - 4-digit year
 - (d) Recapture Factor
 - 2-digit
 - (e) Years Remaining

- 00.0
- (f) Percentage of Recapture
 - 100.0000
 - No percent symbol
- (g) Expensing Previously Allowed
- (h) Recapture Amount
 - Total for each row
- 12. Total for this page only. Total of Column (h)
 - Part B
 - Total line is for each page
 - Enter the combined amount from Total Line 12 for each Part C and Part C Supplement, on Line 2 of page 1
 - Part B Supplement
 - Total line is for each this page. Combine with Part C and enter on Line 2 of page 1

Small Business Corporation

K-120S / 120S AS - Partnership / S Corp Tax Return Rev. 7-19

- Pages 1-6
 - SDC code pg 1 6 (or any additional pages)
 - Form ID pg 1 6 (or any additional pages)
- Page 1
 - Header information
 - Beginning and Ending dates
 - Name of Corporation
 - In Care of
 - Mailing Address
 - · City, State, Zip code
 - · Check if filing an amended return
 - EIN this entity (9 digits)
 - · Information Requested
 - A. This return is being filed for
 - Check if amending a Partnership
 - Check if amending a Corporation
 - B. Method used to determine income of corporation in Kansas (complete applicable field(s))
 - 1. Activity wholly within Kansas or single apportionment method
 - 2. Combined income method (Enclose Sch. K-121S)
 - 3. Common carrier mileage (Enclose mileage apportionment schedule)
 - 4. Alternative or separate accounting (See instructions)
 - 5. Qualified elective two-factor (Part III)
 - Enter year qualified
 - · C. Business Activity Codec
 - D. Date business began in KS
 - . E. Date business discontinued in KS
 - F. State and Date (month/day/year) of incorporation
 - · G. State of commercial domicile
 - H. Enter number of shareholders/partners included in Part II
 - I. Tax credits schedules are enclosed
 - J. Enter your federal due date
 - . K. Name or Address Change check field
 - L. Are you filing Form K-40C
 - M. Have you submitted Form K-120EL All standard financial information (lines 1-21)
 - Check the "I authorize" field
 - Signature fields
 - Officer
 - Title of officer
 - Date
 - Preparer Required if
 - · Completed by someone other than the taxpayer
 - Completed by a Tax Preparer:
 - Preparer information is required
 - Enter either:
 - EIN or

- SSN or
- PTIN
- Preparer is required to sign
- Preparers phone number
- Date
- Page 2
 - Part I
 - Additional Information Lines 1-5
 - Part II
 - Partner's or Shareholder's Distribution of Income Lines (a)-(I)
 - Nonresident Partner's or Shareholder's Computation of Columns 6-8 Line (a)-(l)
- Page 3
 - K-120S AS Corporation Apportionment Schedule
 - Beginning and Ending dates
 - Name as shown on Form K-120S
 - EIN
 - Part III
 - Apportionment Formula Line A-E
- Page 4
 - Part IV
 - Kansas Pass-Through Schedule
 - Part V
 - · Kansas Disregarded Entity Schedule

Privilege Tax

K-130 / 130AS - Privilege Income Tax Return Rev. 7-19

- Pages 1-6
 - SDC code pg 1 6 (or any additional pages)
 - Form ID pg 1 6 (or any additional pages)
- Page 1
 - Header information
 - · Beginning and Ending dates
 - Name of Corporation
 - In Care of
 - Mailing Address
 - City, State, Zip code
 - EIN this entity (9 digits)
 - EIN federal consolidated parent (9 digits)
 - · Information Requested
 - A. Method used (complete applicable field(s))
 - 1. Activity wholly within Kansas Single
 - 2. Activity wholly within Kansas Consolidated
 - 3. Single entity apportionment method (Enclose K-130AS)
 - 4. Combined income method Single corporation (Enclose Sch. K-121)
 - 5. Combined income method Multiple corporation (Enclose Sch. K-131)
 - 6. Alternative or separate accounting (Enclose letter of authorization and schedule)
 - B. Business Activity Code
 - C. Date business began in KS
 - · D. Date business discontinued in KS
 - E. State and month/day/year of incorporation
 - · F. State of commercial domicile
 - · G. Type of federal return filed
 - 1. Separate
 - 2. Consolidated
 - I. Name or Address Change check field
 - · Amended Return check field
 - If filing an amended return, the initial check field must be indicated along with the reason
 - Kansas only
 - Adjustment by IRS
 - Amended federal return
 - All standard financial information (lines 1-22)
- Page 2
 - Header information

- · Name of corporation
- EIN this entity (9 digits)
- All standard financial information (Lines 23-42)
 - Under Line 38 check field
 - Check if annualizing to compute penalty
- · Check the "I authorize" field
- Signature fields
 - Officer
 - Title of officer
 - Date
 - · Preparer Required if
 - · Completed by someone other than the taxpayer
 - Completed by a Tax Preparer:
 - Preparer information is required
 - Enter either:
 - EIN or
 - SSN or
 - PTIN
 - Preparer is required to sign
 - Preparers phone number
 - Date
- Page 3
 - Part I
 - Additional Information Line 1-8
 - Part II
 - · Affiliated Corporations Doing Business in Kansas
 - Part III
 - Schedule of NonRefundable Credits Line 1-10
 - Page 4
 - Part IV
 - Computation of Federal Taxable Income for S Corporation Line 1-30
- Page 5
 - K-120AS Corporation Apportionment Schedule
 - Beginning and Ending dates
 - Name as shown on Form K-130
 - EIN
 - Part V Apportionment Formula Line A-E
- Page 6
 - Part VI
 - Additional Information Line 1-3
 - Part VII
 - Affiliated Corporations Included in Form K-120AS

K-130V - Privilege Income Tax Voucher Rev. 7-19

Software Vendor (1792)

FIELDS CAPTURED

Scanline Form_id, Tax Year, FEIN, FEIN (rekey), Tax Year Begin date, Tax Year End date

ICR fields For Office Use Only, Name/Addr check field

EDITS FEIN's in scanline must be the same

All date fields should have a valid date edit to prevent invalid dates from being entered by

customers. (MMDDYYYY)

Option to print should not be available, until all required fields are populated. If FEIN is not known and/or has been applied for, enter 0's for the FEIN.

There should be no text printed below the scanline.

REQUIREMENTS

Fields required to be completed to process voucher:

- Filing period must be completed
 - Beginning and Ending Dates
- EIN
- Business name and address completed
- Daytime phone number
- Name of contact person
- Name or Address Changed
 - · Check if applicable
- Amended Return

- · Check if applicable
- Extension Payment
 - Check if applicable
- Amount submitted

Estimated Tax

K-40ES - Individual Income Estimated Tax Voucher Rev. 7-19

Software Vendor (1852)

FIELDS CAPTURED

Scanline Form id, Tax Year, Primary 4 char name, Primary SSN, Secondary 4 char name, Secondary SSN

ICR fields Primary SSN, Secondary SSN, Primary 4-char name, Secondary 4_char name, For Office Use

Only box (postmark, tax type code, Correspondence code), Name/Addr chng checkbox

EDITS Primary SSN cannot be all 0's, K00000000 or 123456789

Primary SSN and Secondary SSN cannot be the same Two-digit year in scanline must be same as year in header

For single taxpayer, scanline should contain XXXX for Spouse Name and 000000000 for Spouse SSN

Option to print should not be available, until all required fields are populated.

There should be no text printed below the scanline

REQUIREMENTS

Fields required to be completed to process voucher:

- Header information
 - Primary Taxpayer name
 - Spouse Name
 - Current Address
 - Contact Phone Number
- Primary Taxpayer 4-char
- Spouse 4-char
- Primary Taxpayer SSN
- Spouse SSN
- Name or Address Changed
 - Check if applicable
- Amount submitted

K-41ES – Fiduciary Estimated Voucher Rev. 7-19 – PAPER FILING ONLY

Software Vendor (8170)

FIELDS CAPTURED

Scanline Form id, Tax Year, FEIN, FEIN (rekey), Tax Year Begin date, Tax Year End date

ICR fields For Office Use Only, Name/Addr check field, Amended Payment check field,

Extension Payment check field

EDITS FEIN's in scanline must be the same

All date fields should have a valid date edit to prevent invalid dates from being

entered by customers. (MMDDYYYY)

Option to print should not be available, until all required fields are populated. If FEIN is not known and/or has been applied for, enter 0's for the FEIN.

There should be no text printed below the scanline.

REQUIREMENTS Fields required to be completed to process voucher:

- Filing period must be completed
 - Beginning and Ending Dates
- EIN
- Business name and address completed
- Daytime phone number
- Name of contact person
- Name or Address Changed
 - · Check if applicable
- · Amount submitted

K-120ES - Corporate Income Estimated Tax Voucher Rev. 7-19

Software Vendor (1845)

FIELDS CAPTURED

Scanline Form id, Tax Year, FEIN, FEIN (rekey), Tax Year Begin date, Tax Year End date

ICR fields For Office Use Only, Name/Addr check field, Amended Payment check field,

Extension Payment check field

EDITS FEIN's in scanline must be the same

All date fields should have a valid date edit to prevent invalid dates from being

entered by customers. (MMDDYYYY)

Option to print should not be available, until all required fields are populated. If FEIN is not known and/or has been applied for, enter 0's for the FEIN.

There should be no text printed below the scanline.

REQUIREMENTS Fields

Fields required to be completed to process voucher:

• Filing period must be completed

Beginning and Ending Dates

FIN

Business name and address completed

Daytime phone number

Name of contact person

Name or Address Changed

Check if applicable

Amount submitted

K-130ES - Privilege Estimated Tax Voucher Rev. 7-19

Software Vendor (1865)

FIELDS CAPTURED

Scanline Form_id, Tax Year, FEIN, FEIN (rekey), Tax Year Begin date, Tax Year End date

ICR fields For Office Use Only, Name/Addr check field, Amended Payment check field,

Extension Payment check field

EDITS FEIN's in scanline must be the same

All date fields should have a valid date edit to prevent invalid dates from being

entered by customers. (MMDDYYYY)

Option to print should not be available, until all required fields are populated. If FEIN is not known and/or has been applied for, enter 0's for the FEIN.

There should be no text printed below the scanline.

REQUIREMENTS

Fields required to be completed to process voucher:

Filing period must be completed

Beginning and Ending Dates

FIN

· Business name and address completed

Daytime phone number

Name of contact person

Name or Address Changed

Check if applicable

Amount submitted

Nonscannable Forms

If a nonscannable form is **not** listed below, this indicates there will be **no changes** for TY2019 and will not be sent out. Only forms with changes will be sent to you. The list below is not exclusive. There may be additions and/or forms subtracted out. Majority of the forms listed below had a Form ID added to them in the upper right hand corner. This Form ID is required on the form for testing and processing of the form. Additional tax types will be added in 2019 and after.

Starting in 2019 all nonscannable forms will need to have the SDC placed on them in the upper right hand corner in 12pt Courier.

•	CM-15	Rev. 8-18	Pay Plan Request for Individuals
•	CM-16	Rev. 8-18	Pay Plan Request for Businesses
•	DIS	Rev. 7-19	Certificate of Disability
•	DO-5	Rev. 9-19	Name and Address Change Form
•	DO-10	Rev. 8-19	Power of Attorney
•	DO-41	Rev. 10-19	Request for Copies or Access
•	Form 200	Rev. 7-19	Local Intangibles Tax Return
•	K-30	Rev. 8-19	Angel Investor Credit
•	K-31	Rev. 7-19	Center for Entrepreneurship Credit

•	K-33	Rev. 8-19	Agritourism Liability Insurance Credit
•	K-35	Rev. 8-19	Historic Preservation Credit
•	K-36	Rev. 7-19	Telecommunications Credit
•	K-37	Rev. 8-19	Disabled Access Credit
•	K-38	Rev. 8-19	Swine Facility Improvement Credit
•	K-39	Rev. 8-19	Credit for Plugging an Abandoned Oil or Gas Well
•	K-40C	Rev. 7-18	Composite Income Tax Schedule
•	K-42	Rev. 8-19	Assistive Technology Contribution Credit
•	K-44	7-19	Purchases from Qualified Vendor Credit (NEW)
•	K-47	Rev. 8-19	Adoption Credit
•	K-53	Rev. 8-19	Research and Development Credit
•	K-55	Rev. 8-19	Venture Capital Credit
•	K-56	Rev. 8-19	Child Day Care Assistance Credit
•	K-57	Rev. 8-19	Small Employer Healthcare Credit
•	K-59	Rev. 8-19	High Performance Incentive Program (HPIP) Credits
•	K-60	Rev. 8-19	Community Service Contribution Credit
•	K-62	Rev. 8-19	Alternative-Fuel Tax Credit
•	K-68	Rev. 8-19	Individual Development Account Credit
•	K-70	Rev. 7-19	Low Income Student Scholarship Credit
•	K-76	Rev. 8-19	Single City Port Authority Credit
•	K-81	Rev. 8-19	Environmental Compliance Credit
•	K-88	Rev. 7-19	Owners Promoting Employment Across Kansas (PEAK) Credit (Electronic Only)
•	K-89	Rev. 7-19	Rule Opportunity Zone Credit (Electronic Only)
•	K-120EL	Rev. 10-19	Business Income Election
•	K-139	Rev. 8-19	Corporate Applications for Refund From Carry Back of Net Operations Loss
•	K-210	Rev. 7-19	Underpayment of Estimated Individual Tax
•	K-220	Rev. 7-19	Underpayment of Estimated Corporate Tax
•	K-230	Rev. 7-19	Underpayment of Estimated Privilege Tax
•	KS-2848	Rev. 11-19	Servicemembers Civil Relief Act (No longer a publication)
•	RF-9	Rev. 9-19	Decedent Refund Claim

Division of Taxation 900 SW Jackson St. PO Box 3506 Topeka KS 66625-3506



Mark A. Burghart, Secretary

faye.streeter@ks.gov Governor Laura Kelly

Phone: 785-296-2460

2019 – 2020LETTER OF INTENT

TO PRODUCE SUBSTITUTE OR REPRODUCED FORMS

	agrees to abide by the policies, procedures, and				
	(Company Name)				
	idelines published by the Kansas Department of Revenue concerning the development of substitute or reproduced ms. The requirements include but are not limited to the following:				
•	First submittals of scannable and non-scannable forms must be received by December 2, 2019 , in order to be used by the first of the year. (Income, Homestead, Fiduciary, Corporate, S-Corp, and Privilege)				
•	No first submittals of scannable forms will be accepted after March 11, 2020.				
•	Companies or individuals who develop substitute tax forms or products must meet the placement and data requirements in accordance with the guidelines "Specifications and Approval Requirements for Reproducing State Tax Forms" Pub. KS 1648 issued by the Kansas Department of Revenue.				
 Software Developers/Vendors and Forms library products must be able to print a banner on all affected "returns/v forms, where incorrect variable (data) has been entered in a format other than what is specified by the Kansas Dep of Revenue. The banner must be 18pt font bold and be printed on the return/voucher; to alert the user that incommatted data has been entered. The Kansas Department of Revenue recommends using: "INCOMPLETE DA" NOT FILE". This banner is to allow the Kansas Department of Revenue to readily identify these forms to reject there. 					
•	Refrain from selling, releasing, licensing or distributing tax packages to customers or clients prior to receiving approval for each tax form included in the package. – Due to the large number of " DRAFT " forms being filed, not approved or non-submitted forms are not to be included in the release of any software package.				
•	Notify customers or clients of the computer hardware requirements, including printers, printer fonts, font cartridges, special fonts, etc., necessary to produce our company's scannable/substitute tax forms that were approved by the Kansa Department of Revenue.				
•	Notify the Kansas Department of Revenue, and our customers / clients immediately if computation errors or other variable data errors are found. Promptly correct errors in the company's products and substitute tax forms. Provide the Kansa Department of Revenue with proof(s) showing that the company has corrected the errors and notified customers or client of the corrections.				
•	 Authorize the Kansas Department of Revenue to include the name of our company in various public information mater designed to inform practitioners and the public about software developers who have agreed, complied, or failed to com with the specifications for reproducing tax forms. 				
Sig	nature Title Date				

Please email to faye.streeter@ks.gov, no later than August 31, 2019. Your forms will not be tested until received.

CONTACT INFORMATION

(Information here must be completed for each contact handling Kansas Department of Revenue tax forms within the company) SDC (KS Software Developer Code*) **Company Name** Mailing Address State City Zip Main Contact Name Contact Email Address Telephone Number Fax Number **Technical Support Telephone Number** Email Address **Secondary Contact Name** Telephone Number Fax Number **Technical Support Telephone Number** Product Name(s) Website Address **DATES** **Kansas forms will be submitted for testing date: Software release date: If you do not have a Kansas software developer code, leave field blank and one will be assigned. You will be contacted with SDC. All first submittals of scannable forms must be received by Dec. 2ND, for software to be released with approved forms by Jan. 1. Some tax types must be submitted for approval by Dec. 2ND as the revised forms will be due as early as Jan. 29th. COMPANY INFORMATION Our company: develops substitute tax forms, using our own software program in order to submit our return(s) to Kansas. Please include a separate sheet with the name(s) of the tax software product(s) that your company will produce containing Kansas Department of Revenue tax forms. develops Online software that offers E-file and/or Web-file develops substitute forms and/or software and sells to secondary companies. (Enclose a list of all secondary companies that purchase forms and/or software from your company. This list MUST contain the same information as the "Contact Information" section above and a list of Kansas's forms provided by your company to each secondary company. All secondary companies must complete a "Letter of Intent" and submit form(s) for approval.) offers over-the counter software How can someone obtain your software? How do you notify your customers/clients of form changes, to know the version they are using and when to update software?

SCANNABLE FORMS

If different areas within a company or different software/programs are used for the same forms please indicate the names next to the form when the form(s) is submitted for approval. Each area or one for the whole company can complete a Letter of Intent. Check all that apply. □ K-40 ☐ K-40H ☐ K-120/120AS K-130/130AS K-40ES □ K-40PT Schedule S K-120EX K-130V K-41ES Schedule CR ☐ K-41/18 K-120V K-120ES K-120S/120S AS K-40V □ K-41V K-130ES NON-SCANNABLE FORMS Check all forms that apply for the whole company not sections within company. If forms are added during the year complete this page and mail with form when requesting approval. ☐ Form 200+ ☐ K-39 ☐ K-210 ☐ ST-28G* ☐ CM-15 ☐ K-62 CM-16 K-4 K-68 □ K-220 ST-28L* □ K-70 □ CR-16 □ K-4C □ K-230 ST-28M* □ CR-17 □ K-4U* K-76 ☐ ST-28W* ☐ CR-18 □ K-81 □ K-30 □ K-47 PR-70B* ☐ ST-31* CR-108 □ K-31 □ K-53 ☐ K-120EL RF-9 ST-201* ST-203* DC-1 **□** K-33 **└** K-121 ST-28 DIS □ K-121S K-56 ST-28A* DO-5 K-36 K-57 K-131 ST-28C* □ K-139 DO-10 K-37 K-59 ST-28D* □ K-38 □ K-60 DO-41 □ K-139F ☐ ST-28F*

+ Form 200 is not K-200 or KS-200

No sales, use or withholding tax forms are to be submitted for approval or to be added as part of your software package, as they are required by statute to be electronically filed.

Quite a few of the credit schedules can no longer be claimed when filing a K-40 (see Sch CR) but can still be claimed when filing K-41, K-120, K-120S or K-130 (see each specific form) or can be used for carry forwards only.

After 1/1/2020, Form K-706 is no longer valid. Any and all information regarding Estate/Inheritance tax will be removed from the Dept's website after that date.

[^] New form

^{*} Forms that have no changes will not be sent out